### 1. Overview and Comparisons With Other Universities (as of May 1, 2018)

### 1-1. Overview of Kyushu University

### 1-1-1. Composition of Schools and Faculties

Schools (12)	Graduate Schools (18)	Graduate Schools (Faculties) (16)
School of Interdisciplinary Science and Innovation	Graduate School of Humanities	Faculty of Humanities
School of Letters	Graduate School of Integrated Sciences for Global Society	Faculty of Social and Cultural Studies
School of Education	Graduate School of Human-Environment Studies	Faculty of Human-Environment Studies
School of Law	Graduate School of Law	Faculty of Law
School of Economics	Law School (Professional Graduate School)	Faculty of Economics
School of Science	Graduate School of Economics	Faculty of Languages and Cultures
School of Medicine	Graduate School of Science	Faculty of Science
School of Dentistry	Graduate School of Mathematics	Faculty of Mathematics
School of Pharmaceutical Sciences	Graduate School of Systems Life Sciences	Faculty of Medical Sciences
School of Engineering	Graduate School of Medical Sciences	Faculty of Dental Science
School of Design	Graduate School of Dental Science	Faculty of Pharmaceutical Sciences
School of Agriculture	Graduate School of Pharmaceutical Sciences	Faculty of Engineering
	Graduate School of Engineering	Faculty of Design
	Graduate School of Design	Faculty of Information Science and Electrical Engineering
	Graduate School of Information Science and Electrical Engineering Interdisciplinary Graduate School of Engineering Sciences Graduate School of Bioresource and Bioenvironmental Sciences Graduate School of Integrated Frontier Sciences	Faculty of Engineering Sciences Faculty of Agriculture
Faculty of Arts and Science*1	<u> </u>	
Institute for Advanced Study		
Research Institutes (4) Medical Institute of Bioregulation*2 Research Institute for	Applied Mechanics*2 Institute for Materials Chemistry and	Engineering*2 Institute of Mathematics for Industry*2)
International Institute (International Institute for Carbon	n-Neutral Energy Research)	
Kyushu University Hospital		
University Library		
Research Institute for Information Technology*2		

<sup>\*1</sup> Indicates facilities certified as an Education Joint Usage Center. \*2 Indicates facilities certified as a Joint Usage / Collaborative Research Center.

### 1-1-2. Number of Students, Faculty Members and Staff

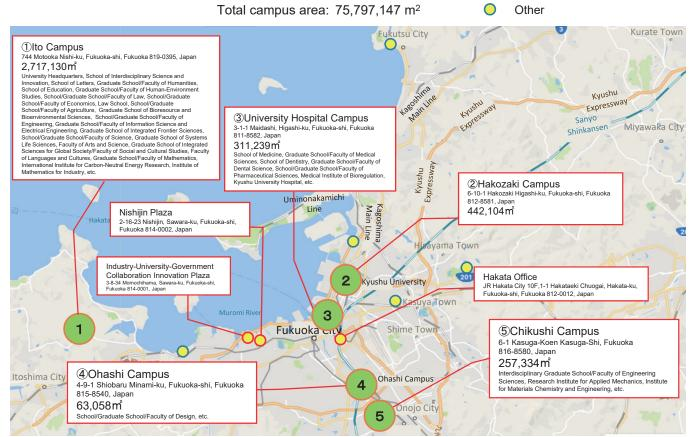
			Entrants					Students Enrolled		
					Enrollment Capacity	Total	Of which, women students	Total Capacity	Total	Of which, women students
		School	2,555	2,676	824	10,608	11,679	3,338		
		Master's Program	1,748	2,001	500	3,486	4,041	1,006		
Students	Graduate School	Professional Degree Program	140	144	51	325	286	103		
		Doctoral program	780	729	195	2,608	2,662	795		
Total		5,223	5,550	1,570	17,027	18,668	5,242			

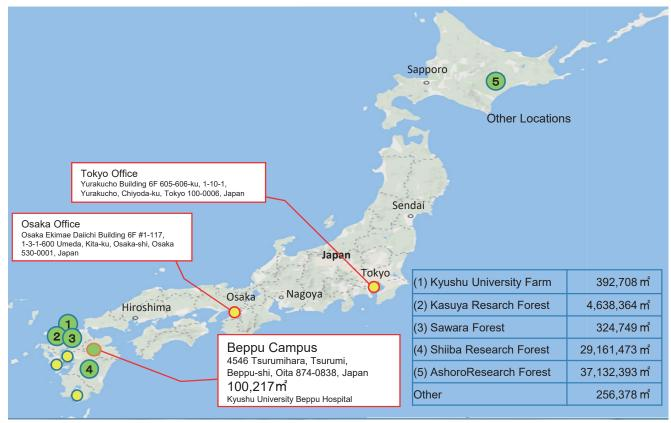
	Faculty Members		St	aff	Total		
Faculty Members and Staff	Total	Of which, women faculty members	Total	Of which, women staff	Total	Of which, women faculty members and staff	
	2,072	263	2,331	1,429	4,403	1,692	

\*Source: Kyushu University Information (as of May 1, 2018)

### 1-2. Main Campuses







\*Source: Kyushu University Information (as of May 1, 2018)

### 1-3. Comparisons With Other Universities: Scale (National Universities)

## [Number of Undergraduate Schools]

Rank	University	Number
1	Hokkaido University	12
2	Osaka University	11
2	Okayama University	11
2	Hiroshima University	11
2	Kyushu University	11
6	Tohoku University	10
6	The University of Tokyo	10
6	Chiba University	10
6	Niigata University	10
6	Kyoto University	10

# [Undergraduate Enrollment Capacity]

Rank	University	Number
1	Osaka University	3,255
2	The University of Tokyo	3,060
3	Kyoto University	2,823
4	Kobe University	2,680
5	Kyushu University	2,555
6	Hokkaido University	2,485
7	Tohoku University	2,396
8	Tohoku University Hiroshima University	2,396 2,338
<u>'</u>	-	,

# [Ratio of Applicants to Undergraduate Places]

	.g.aaaato i lao	•
Rank	University	Applicants Per places
1	Tokyo Institute of Technology	5.51
2	Chiba University	5.35
3	University of Tsukuba	4.60
4	Kobe University	4.36
5	Hokkaido University	3.92
6	Hiroshima University	3.56
7	Kyushu University	3.45
8	Niigata University	3.43
9	Tohoku University	3.17
10	The University of Tokyo	3.17

(2017)

(2017)

#### [Undergraduate Admission Capacity, Number of Students Enrolled, Student Quota Fill Rate]

Rank	University	Admission Capacity (number)	Students Enrolled (number)	Student Quota Fill Rate
1	Osaka University	13,546	15,473	114.2%
2	University of Tsukuba	8,752	9,909	113.2%
3	Kyoto University	11,852	13,374	112.8%
4	Nagoya University	8,820	9,844	111.6%
5	The University of Tokyo	12,588	14,039	111.5%
6	Tohoku University	10,015	11,050	110.3%
7	Tokyo Institute of Technology	4,332	4,780	110.3%
8	Kyushu University	10,658	11,758	110.3%
9	Hiroshima University	9,988	10,942	109.5%
10	Kobe University	10,714	11,698	109.1%

(2016)

<sup>(2017)</sup> 

<sup>\*</sup>Sources

<sup>•</sup> Number of undergraduate schools, undergraduate enrollment capacity, ratio of applicants to undergraduate places: Each university's website and university information

<sup>•</sup> The top 10 universities by undergraduate enrollment capacity and the top 10 universities by graduate school enrollment capacity have been defined as the top 14 universities and ranked in order.

Top 14 universities: Hokkaido University, Tohoku University, University of Tsukuba, Chiba University, The University of Tokyo, Tokyo Institute of Technology, Niigata University, Nagoya University, Kyoto University, Osaka University, Kobe University, Okayama University, Hiroshima University, Kyushu University (ordered by university number)

<sup>\*</sup>Sources

<sup>•</sup> Undergraduate admission capacity, number of students enrolled, student quota fill rate: MEXT FY2016 Operational Performance Report

#### 1-3. Comparisons With Other Universities: Scale (National Universities) (continued)

### [Number of Graduate Schools] [Graduate School Enrollment Capacity]

Rank	University	Number	Rank	University	Enrollment Capacity	Enrollment Capacity (Master's Programs)	Enrollment Capacity (Professional Degree Programs)	Enrollment Capacity (Doctoral Programs)
1	Hokkaido University	18	1	The University of Tokyo	4,925	2,843	385	1,697
1	Kyoto University	18	2	Kyoto University	3,705	2,261	314	1,130
1	Kyushu University	18	3	Osaka University	3,031	2,009	80	942
4	Tohoku University	16	4	Tohoku University	2,707	1,775	120	812
4	Osaka University	16	5	Kyushu University	2,668	1,748	140	780
6	The University of Tokyo	15	6	Nagoya University	2,401	1,622	50	729
6	Kobe University	15	7	University of Tsukuba	2,396	1,651	66	679
8	Chiba University	13	8	Hokkaido University	2,367	1,603	100	664
8	Nagoya University	13	9	Tokyo Institute of Technology	2,151	1,544	40	567
10	Hiroshima University	11	10	Kobe University	1,792	1,248	149	395

(2017)

#### [Graduate Admission Capacity, Number of Students Enrolled, Student Quota Fill Rate]

		Grad	uate Schools	Total	Master's Program		Professional Degree Program			Doctoral Programs			
Rank	University	Admission	Enrolled	Student Quota Fill Rate	Admission	Enrolled	Student Quota Fill Rate	Admission	Enrolled	Student Quota Fill Rate	Admission	Enrolled	Student Quota Fill Rate
		(Number)	(Number)		(Number)	(Number)		(Number)	(Number)		(Number)	(Number)	
1	The University of Tokyo	12,024	13,375	111.2%	5,686	6,725	118.2%	1,005	852	84.7%	5,333	5,798	108.7%
2	Kyoto University	8,934	9,283	103.9%	4,516	4,915	108.8%	798	699	87.6%	3,620	3,669	101.0%
3	Osaka University	7,346	7,865	107.0%	3,999	4,509	112.7%	190	180	94.7%	3,157	3,176	100.8%
4	Tohoku University	6,468	6,764	104.5%	3,550	3,920	110.4%	290	225	77.5%	2,628	2,619	99.7%
5	Kyushu University	6,434	6,901	107.2%	3,574	4,096	114.6%	350	289	82.6%	2,510	2,516	100.2%
6	University of Tsukuba	5,676	6,707	118.1%	3,419	4,064	118.9%	168	193	114.9%	2,089	2,450	117.3%
7	Hokkaido University	5,640	5,982	106.0%	3,150	3,495	110.9%	280	211	75.3%	2,210	2,276	102.9%
8	Nagoya University	5,581	6,008	107.6%	3,040	3,626	119.2%	190	106	55.7%	2,351	2,276	96.8%
9	Tokyo Institute of Technology	4,869	5,052	103.7%	3,088	3,513	113.8%	80	94	117.5%	1,701	1,445	85.0%
10	Kobe University	4,049	4,658	115.0%	2,462	2,730	110.8%	378	327	86.5%	1,209	1,601	132.4%

(2016)

<sup>\*</sup>Sources

<sup>•</sup> Number of graduate schools, graduate school enrollment capacity: Each university's website and university information

<sup>•</sup> The top 10 universities by undergraduate enrollment capacity and the top 10 universities by graduate school enrollment capacity have been defined as the top 14 universities and ranked in order.

Top 14 universities: Hokkaido University, Tohoku University, University of Tsukuba, Chiba University, The University of Tokyo, Tokyo Institute of Technology, Niigata University, Nagoya University, Kyoto University, Osaka University, Kobe University, Okayama University, Hiroshima University, Kyushu University (ordered by university number)

<sup>•</sup> Figures for admission capacity were calculated in accordance with Article 4 (Admission Capacity of Law Schools) of MEXT Notice No. 53 (Notice on Necessary Matters Regarding Professional Graduate Schools).

<sup>\*</sup>Sources

Graduate admission capacity, number of students enrolled, student quota fill rate: MEXT FY2016 Operational Performance Report

#### [Number of International Students Among Undergraduate Students Enrolled]

Rank	University	Number
1	Hokkaido University	468
2	Osaka University	340
3	University of Tsukuba	314
4	Nagoya University	292
5	The University of Tokyo	270
6	Kyushu University	268
7	Kyoto University	235
8	Tokyo Institute of Technology	211
9	Tohoku University	204
10	Chiba University	126

(2016)

#### [International Students as a Percentage of Undergraduate Students Enrolled]

Rank	University	%
1	Tokyo Institute of Technology	4.4%
2	Hokkaido University	4.1%
3	University of Tsukuba	3.1%
4	Nagoya University	2.9%
5	Kyushu University	2.2%
6	Osaka University	2.1%
7	The University of Tokyo	1.9%
8	Tohoku University	1.8%
9	Kyoto University	1.7%
	,	

(2016)

#### [Women Students as a Percentage of Undergraduate Students Enrolled]

Rank	University	%
1	Okayama University	42.2%
2	Niigata University	39.9%
3	Chiba University	39.8%
4	University of Tsukuba	39.8%
5	Hiroshima University	36.9%
6	Kobe University	35.6%
7	Osaka University	33.6%
8	Nagoya University	31.2%
9	Hokkaido University	30.5%
10	Kyushu University	27.9%

(2016)

#### [Number of International Students Among Graduate School Students Enrolled]

Rank	University	Number
1	The University of Tokyo	2,418
2	University of Tsukuba	1,445
3	Kyushu University	1,432
4	Kyoto University	1,412
5	Tohoku University	1,250
6	Osaka University	1,195
7	Hokkaido University	1,111
8	Nagoya University	1,081
9	Tokyo Institute of Technology	990
10	Hiroshima University	939

[International Students as a Percentage of Graduate School Students Enrolled]

Rank	University	%
1	University of Tsukuba	21.5%
1	Hiroshima University	21.5%
3	Kyushu University	20.7%
4	Tokyo Institute of Technology	19.5%
5	Hokkaido University	18.5%
6	Tohoku University	18.4%
7	The University of Tokyo	18.0%
8	Nagoya University	17.9%
9	Kobe University	17.1%
10	Kyoto University	15.2%

(2016)

#### [Women Students as a Percentage of Graduate School Students Enrolled]

Rank	University	%
1	University of Tsukuba	36.2%
2	Hiroshima University	35.4%
3	Kobe University	33.1%
4	Chiba University	31.6%
5	Hokkaido University	30.2%
6	Okayama University	29.7%
7	Nagoya University	29.4%
8	Osaka University	28.3%
9	Niigata University	28.1%
10	Kyushu University	27.9%

(2017)

Top 14 universities: Hokkaido University, Tohoku University, University of Tsukuba, Chiba University, The University of Tokyo, Tokyo Institute of Technology, Niigata University, Nagoya University, Kyoto University, Osaka University, Kobe University, Okayama University, Hiroshima University, Kyushu University (ordered by university number)

#### \*Sources

- Number of international students and percentage of international students: MEXT FY2016 Operational Performance Report
- Percentage of women students: Each university's website and university information

<sup>(2016)</sup> 

<sup>•</sup> The top 10 universities by undergraduate enrollment capacity and the top 10 universities by graduate school enrollment capacity have been defined as the top 14 universities and ranked in order.

#### [Number of Faculty Members]

Rank	University	Number
1	The University of Tokyo	3,890
2	Kyoto University	3,349
3	Osaka University	3,201
4	Tohoku University	3,192
5	Hokkaido University	2,431
6	University of Tsukuba	2,424
7	Kyushu University	2,417
8	Nagoya University	2,340
9	Hiroshima University	1,949
10	Kobe University	1,746

## [Number of Students Per Faculty Member]

Rank	University	Number
1	Tohoku University	5.5
2	University of Tsukuba	6.4
3	Nagoya University	6.6
4	Kyoto University	6.7
4	The University of Tokyo	6.7
6	Hokkaido University	7.0
7	Osaka University	7.1
8	Hiroshima University	7.5
8	Kyushu University	7.5
10	Okayama University	8.0

#### [Number of Staff]

L .		
Rank	University	Number
1	The University of Tokyo	3,975
2	Kyoto University	3,350
3	Tohoku University	3,273
4	Osaka University	3,059
5	Hokkaido University	3,014
6	Kyushu University	3,008
7	Nagoya University	2,421
8	Okayama University	2,377
9	University of Tsukuba	2,019
10	Kobe University	1,970

(2016)

### (2016)

\*Sources
• Number of faculty members, students per faculty member, number of staff: MEXT FY2016 Operational Performance Report :
Kyushu University

# [Number of Women Faculty Members]

Rank	University	Number
1	Osaka University	257
2	The University of Tokyo	243
3	University of Tsukuba	227
4	Nagoya University	184
5	Kyoto University	173
6	Kyushu University	158
7	Kobe University	156
8	Chiba University	155
9	Tohoku University	153
10	Hiroshima University	145

(2017)

### [Number of International Faculty Members]

Rank	University	Number
1	Osaka University	113
2	Kyoto University	93
3	Tohoku University	85
4	The University of Tokyo	84
5	Kyushu University	77
6	University of Tsukuba	70
7	Hiroshima University	57
8	Hokkaido University	51
9	Kobe University	45
10	Okayama University	40

(2017)

(2016)

#### [Management Expenses Grants]

vianagement Expenses Grants]		
University	Sum Allocated	
The University of Tokyo	82,414,673	
Kyoto University	54,349,871	
Tohoku University	46,347,089	
Osaka University	44,195,362	
Kyushu University	40,936,447	
University of Tsukuba	40,701,060	
Hokkaido University	35,672,460	
Nagoya University	31,184,663	
Hiroshima University	25,160,047	
Tokyo Institute of Technology	21,436,056	
	University The University of Tokyo Kyoto University Tohoku University Osaka University Visual University University University University University University University University Tokyo Institute of	

(2017)

#### \*Sources

- Number of women faculty members, number of international faculty members: Asahi Shimbun Publications, 2019 University Rankings
- Management expenses grant: Estimated National University Corporation Management Expenses Grant for FY2017

<sup>•</sup> The top 10 universities by undergraduate enrollment capacity and the top 10 universities by graduate school enrollment capacity have been defined as the top 14 universities and ranked in order.

Top 14 universities: Hokkaido University, Tohoku University, University of Tsukuba, Chiba University, The University of Tokyo, Tokyo Institute of Technology, Niigata University, Nagoya University, Kyoto University, Osaka University, Kobe University, Okayama University, Hiroshima University, Kyushu University (ordered by university number)

# 1-4. Comparisons With Other Universities: Education (National, Public, and Private Universities)

#### [Floor Area of School Buildings] Open Day Attendees]

Rank	University	mî
1	Nihon University	1,013,665
2	The University of Tokyo	755,780
3	Kyushu University	730,394
4	Osaka University	714,998
5	Kyoto University	635,612
6	Waseda University	622,736
7	Hokkaido University	558,832
8	Tokai University	537,382
9	Ritsumeikan University	534,079
10	Niigata University	520,080

(2017)

# [Number of Campus Open Day Attendees]

Rank	University	Number
1	Nihon University	67,833
2	Waseda University	66,758
3	Tohoku University	65,958
4	Toyo University	55,297
5	Rikkyo University	46,110
6	Kindai University	45,701
7	Meiji University	45,674
8	Aoyama Gakuin University	39,495
9	Sophia University	39,052
10	Chuo University	37,890
	:	
26	Kyushu University	21,728

(2017)

# [Number of Books in Library Collection]

Rank	University	Books
1	The University of Tokyo	9,577,261
2	Kyoto University	7,006,456
3	Nihon University	5,612,690
4	Waseda University	5,577,251
5	Keio University	4,921,191
6	Kyushu University	4,284,885
7	Tohoku University	4,109,574
8	Hokkaido University	3,928,257
9	Osaka University	3,862,560
10	Kobe University	3,773,287

(2017)

# [2nd-&3rd-year Transfer From Other Universities]

Rank	University	Number
1	Kansai Gaidai University	483
2	Nagaoka University of Technology	357
3	Toyohashi University of Technology	355
4	Nihon University	338
5	Kokugakuin University	152
6	Tokyo University of Agriculture	144
7	Hokuriku University	142
8	Kobe University	137
9	Kindai University	132
9	Tokyo University of Social Welfare	132
	:	
57	Kyushu University	50
		(2017)

# [Percentage Graduating in the Standard Number of Years Required (descending order)]

Rank	University	%	
1	Juntendo University	97.6	
2	St. Luke's International University	97.5	
3	Kamakura Women's University	97.1	
4	Nagoya College of Music	97.0	
5	Osaka University of Comprehensive Children Education	96.9	
6	Tenshi College	96.8	
7	The Japanese Red Cross Akita College of Nursing	96.6	
8	Aomori University of Health and Welfare	96.5	
8	Japan Women's College of Physical Education	96.5	
8	Joetsu University of Education	96.5	
	:		
88	Kyushu University	90.6	

(2017)

#### [Drop-out Rate]

[]			
Rank	University	%	
1	Wakayama Medical University	0.0	
1	Fukuoka Jo Gakuin Nursing University	0.0	
3	Ibaraki Prefectural University of Health Sciences	0.1	
3	The Jikei University School of Medicine	0.1	
3	St. Marianna University. School of Medicine	0.1	
3	Kyushu Dental University	0.1	
7	Asahikawa Medical University	0.2	
7	Dokkyo Medical University	0.2	
7	Shiga University of Medical Science	0.2	
7	Kyoto Prefectural University of Medicine	0.2	
:			
78	Kyushu University	1.0	

(2017)

#### Perspectives on Rankings

• By floor area of school buildings, the top 14 universities are defined as the top 10 universities by undergraduate enrollment capacity and the top 10 universities by graduate school enrollment capacity, and these 14 are ranked in order.

\* Top 14 universities: Hokkaido University, Tohoku University, University of Tsukuba, Chiba University, The University of Tokyo, Tokyo Institute of Technology,

<sup>\*</sup> Top 14 universities: Hokkaido University, Tohoku University, University of Tsukuba, Chiba University, The University of Tokyo, Tokyo Institute of Technology, Niigata University, Nagoya University, Kyoto University, Osaka University, Kobe University, Okayama University, Hiroshima University, Kyushu University (ordered by university number)

# 1-4. Comparisons With Other Universities: Education (National, Public, and Private Universities) (Continued)

#### [Percentage going on to graduate school]

	Undergraduate Schools of Science, Technology, and Engineering		School of Science		culture,
University	% (Rank)	University	%(Rank)	University	%(Rank)
Tohoku University (Engineering)	88.6 (1)	University of Tokyo (Science)	85.7 (1)	Nagoya University (Agriculture)	84.0 (1)
Osaka University (Engineering)	86.8 (2)	Tohoku University (Science)	84.8 (2)	Kyoto University (Agriculture)	83.9 (2)
Nagoya University (Engineering)	86.8 (2)	Kyoto University (Science)	81.6 (3)	Tohoku University (Agriculture)	77.5 (3)
Kyoto University (Engineering)	86.1 (4)	Osaka University (Science)	80.9 (4)	Hokkaido University (Agriculture)	72.2 (4)
Kyushu University (Engineering)	85.7 (5)	Hokkaido University (Science)	79.5 (5)	Hokkaido University (Fishery)	71.9 (5)
Osaka City University (Engineering area)	85.4 (6)	Nagoya University (Science)	79.4 (6)	Kyushu University (Agriculture)	69.2 (6)
Hokkaido University (Engineering)	83.0 (7)	Kyushu University (Science)	77.5 (7)	Kobe University (Agriculture)	67.9 (7)
Osaka University (Basic Engineering)	82.3 (8)	Kobe University (Science)	75.0 (8)	University of Tsukuba (Life and Environmental Sciences)	67.5 (8)
Nagaoka University of Technology (Engineering)	82.2 (9)	Hiroshima University (Science)	71.7 (9)	Osaka City University (Environmental, and Advanced Sciences)	66.9 (9)
Toyohashi University of Technology (Engineering)	81.5 (10)	Saitama University (Science)	65.8 (10)	The University of Tokyo (Agriculture)	61.2 (10)
	81.5 (10)	Saitama University (Science)		The University of Tokyo (Agriculture)	no

School of Law		Undergraduate Schools of Letters, Foreign Language		Undergraduate Schools of Economics, Management, Commerce	
University	%(Rank)	University	%(Rank)	University	%(Rank)
Kyoto University (Law)	29.8 (1)	The University of Tokyo (Letters)	24.9 (1)	Okayama Shoka University (Economics)	24.5 (1)
The University of Tokyo (Law)	23.5 (2)	Kyoto University (Letters)	24.2 (2)	Hokkaido University (Economics)	10.4 (2)
Osaka University (Legal)	21.6 (3)	Osaka University (Letters)	23.8 (3)	Osaka University of Economics and Law (Economics)	9.4 (3)
Tohoku University (Law)	21.0 (4)	University of Tsukuba (Humanities and Culture)	22.1 (4)	Osaka University (Economics)	7.5 (4)
Kobe University (Law)	20.0 (5)	Kyushu University (Letters)	20.3 (5)	Kyushu University (Economics)	7.4 (5)
Osaka Institute of Technology (Intellectual Property)	18.8 (6)	Ochanomizu University (Letters and Education)	19.8 (6)	Kyoto University (Economics)	7.3 (6)
Hitotsubashi University (Law)	18.3 (7)	Kobe University (Letters)	19.3 (7)	Kyushu Kyoritsu University (Economics)	7.3 (6)
Hokkaido University (Law)	17.0 (8)	Hiroshima University (Letters)	18.5 (8)	Hitotsubashi University (Economics)	7.0 (8)
:		Hokkaido University (Letters)	18.0 (9)	The University of Tokyo (Economics)	6.0 (9)
Kyushu University (Law)	11.9 (11)	Tohoku University (Letters)	16.8 (10)	Okayama Shoka University (Management)	5.8 (10)

#### [Acceptance of adult students]

Rank University **Points** Toyo University 71.7 Waseda University 61.4 Kansai University 56.8 Hosei University 56.4 5 Ritsumeikan University 53.4 Tohoku University 49.4 7 48.4 Hiroshima University 8 Nihon University 46.5 46.4 **Kyushu University** 10 Hokkaido University 45.8

Based on survey of universities conducted between November 2017 and January 2018 by Recurrent Education Network and Alternatives (RENA) Evaluations were carried out with regard to the state of implementation nationwide for 1st year of undergraduate schools, 2nd- and 3rd-year transfers from other universities, enrollments for bachelor degrees and postgraduate master's programs, doctoral programs, acceptance systems for adult students for professional degree programs, and other systems for adult students. Recurrent Education Network and Alternatives (RENA) is a private-sector library (voluntary organization) that gathers information on universities and graduate schools the public nationwide. Through organizations such as "Web daigakuten.com" etc, it provides information on entrance exams for universities, undergraduate schools, and graduate schools, as well as on the details of education and research.

(2017)

(2017)

Perspectives on Rankings

# 1-5. Comparisons With Other Universities : Employment (National, Public, and Private Universities)

### ♦ Most Popular Employers ◆

#### [Toyota Motor Corporation]

Rank	University	Number
1	Osaka University	42
2	Waseda University	37
3	Nagoya University	32
4	Kyushu University	31
4	Keio University	31
6	Kobe University	26
7	Hokkaido University	24
8	Tokyo Institute of Technology	23
8	Nagoya Institute of Technology	23
10	Tohoku University	22

#### [Hitachi, Ltd.]

Rank	University	Number
1	Waseda University	43
2	Tohoku University	33
3	Osaka University	27
4	Keio University	25
5	Tokyo Institute of Technology	23
5	Hokkaido University	23
5	Tokyo University of Science	23
8	Kyushu University	20
8	Chiba University	20
10	Doshisha University	18

# [Tokio Marine & Nichido Fire Insurace Co, Ltd.]

	, <b>,</b>	
Rank	University	Number
1	Keio University	97
2	Waseda University	81
3	Kwansei Gakuin University	34
4	Doshisha University	27
5	Aoyama Gakuin University	23
5	Nanzan University	23
7	Rikkyo University	18
8	Meiji University	15
9	Seinan Gakuin University	13
9	Ritsumeikan University	13
11	Kyushu University	11
11	Hitotsubashi University	11

#### [Panasonic Corporation]

Rank	University	Number
1	Osaka University	59
2	Doshisha University	47
3	Ritsumeikan University	43
4	Waseda University	36
5	Kansai University	25
6	Kobe University	22
7	Tokyo Institute of Technology	21
7	Keio University	21
9	Kyushu University	20
10	Kwansei Gakuin University	16

#### [Itochu Corporation]

Rank	University	Number
1	Keio University	30
2	Waseda University	24
3	Hitotsubashi University	10
4	Osaka University	9
5	Sophia University	7
6	Kobe University	6
7	Doshisha University	4
7	Meiji University	4
9	Kyushu University	3
9	Tohoku University	3

Perspectives on Rankings

<sup>-</sup>Rankings of employer popularity are taken from "Mynavi/Nikkei 2018 Employer Popularity Ranking among New Graduates" (Mynavi Corporation)

# 1-5. Comparisons With Other Universities : Employment (National, Public, and Private Universities) (Continued)

#### [Hakuhodo Incorporated/ Hakuhodo Media Partners Incorporated]

Rank	University	Number
1	Keio University	37
2	Waseda University	20
3	Hosei University	4
4	Osaka University	3
4	Kobe University	3
4	Meiji University	3
7	Kyushu University	2
7	University of Tsukuba	2
7	Nagoya University	2
7	Yokohama National University	2
7	Kokugakuin University	2
7	Sophia University	2
7	Senshu University	2
7	Musashino Art University	2
7	Meiji Gakuin University	2
7	Rikkyo University	2

#### [Ajinomoto Co,Inc.]

Rank	University	Number
1	Keio University	10
2	Waseda University	9
3	Kyushu University	5
4	Tokyo Institute of Technology	4
5	Tohoku University	3
5	Hokkaido University	3
5	Doshisha University	3
8	Osaka University	2
8	Kobe University	2
8	Tokyo University of Agriculture and Technology	2
8	Hitotsubashi University	2
8	Tokyo University of Science	2
8	Japan Women's University	2
8	Hosei University	2
8	Meiji University	2
8	Ritsumeikan University	2

#### [Meiji Co, Ltd. (Meiji Seika Pharma Co,Ltd.)]

` ,		, ,,
Rank	University	Number
1	Kindai University	6
1	Keio University	6
3	Kansai University	5
3	Meiji University	5
3	Ritsumeikan University	5
3	Waseda University	5
7	Kyushu University	4
7	Hokkaido University	4
9	Kobe University	3
9	Tokyo University of Agriculture and Technology	3
9	Osaka City University	3
9	Chuo University	3
9	Tokyo Kasei University	3
9	Japan Women's University	3

#### [Suntory Holdings Limited]

Rank	University	Number
1	Keio University	12
2	Waseda University	10
3	Kobe University	7
3	Doshisha University	7
5	Senshu University	6
6	Hitotsubashi University	4
6	Meiji University	4
6	Rikkyo University	4
9	Osaka University	3
9	Kyushu University	3
9	Tohoku University	3
9	Kwansei Gakuin University	3
9	Chuo University	3
9	Ritsumeikan University	3

Perspectives on Rankings

Rankings of employer popularity are taken from "Mynavi/Nikkei 2018 Employer Popularity Ranking among New Graduates" (Mynavi Corporation)

### 1-6. Comparisons With Other Universities: International

#### [QS World University Rankings Japan (published June 2018)]

2018/2019	2017/2018	2016/2017	2018/2019	Halanatha	Overall
Rank	Rank	Rank	Rank in Japan	- University -	Score
1	1	1	_	Massachusetts Institute of Technology (MIT)	100.0
2	2	2	_	Stanford University	98.6
3	3	3	_	Harvard University	98.5
4	4	5	_	California Institute of Technology (Caltech)	97.2
5	6	6	_	University of Oxford	96.8
				:	
23	28	34	1	The University of Tokyo	85.3
35	36	37	2	Kyoto University	81.2
58	56	56	3	Tokyo Institute of Technology	71.0
67	63	63	4	Osaka University	67.7
77	76	75	5	Tohoku University	64.3
111	116	115	6	Nagoya University	57.3
126	128	135	7	Kyushu University	54.1
128	122	130	8	Hokkaido University	53.6

#### [Academic Reputation]

Rank in Japan	University	Score
1	The University of Tokyo	100.0
2	Kyoto University	98.6
3	Osaka University	79.4
4	Tokyo Institute of Technology	74.6
5	Tohoku University	68.7
6	Nagoya University	60.9
7	Waseda University	56.1
8	Hokkaido University	55.5
9	Kyushu University	54.8
10	Keio University	51.0

#### [Employer Reputation]

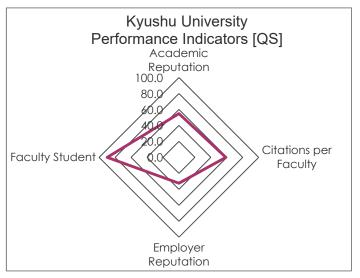
Rank in Japan	University	Score
1	The University of Tokyo	99.5
2	Kyoto University	93.2
3	Waseda University	86.0
4	Tokyo Institute of Technology	80.0
5	Keio University	77.0
6	Osaka University	70.5
7	Hitotsubashi University	63.9
8	Tohoku University	61.8
9	Kyushu University	56.6
10	Hokkaido University	54.6

#### [Citations per Faculty]

L -	, ,,	
Rank in Japan	University	Score
1	The University of Tokyo	72.2
2	Tokyo Institute of Technology	59.8
3	Kyoto University	56.6
4	Osaka University	52.2
5	Tohoku University	45.7
6	Nagoya University	35.4
7	Hokkaido University	33.3
8	Kyushu University	32.4
9	University of Tsukuba	23.8
10	Tokyo Medical and Dental University	21.6

#### [Student-to-Faculty Rate]

[Otadent to 1 doubty 1 date]			
Rank in Japan	University	Score	
1	Tokyo Medical and Dental University	100.0	
2	Yokohama City University	99.6	
3	Tohoku University	98.4	
4	Nagoya University	95.8	
5	Kyoto University	95.7	
6	The University of Tokyo	94.2	
7	Tokyo Institute of Technology	90.4	
8	Kyushu University	89.8	
9	Hokkaido University	87.2	
10	Hiroshima University	84.1	



• The university was unranked on International Faculty Ratio and International Student Ratio, so scores for these indicators are not shown.

\*Source: Website of British world university evaluation body Quacquarelli Symonds (QS)

#### 1-6. Comparisons With Other Universities: International (Continued)

#### [THE World University Rankings Japan (published September 2018)]

\*Overall scores for universities ranked below 200th are not published, so an estimated value is calculated from the scores for each indicator.

2018/2019	2017/2018	2016/2017	2018/2019	University	Overall
Rank	Rank	Rank	Rank in Japan	University	Score
1	1	1	_	University of Oxford	96.0
2	2	4	_	University of Cambridge	94.8
3	3	3	_	Stanford University	94.7
4	5	5	_	Massachusetts Institute of Technology	94.2
5	3	2	_	University of California	94.1
				<u> </u>	
42	46	39	1	The University of Tokyo	74.1
65	74	91	2	Kyoto University	67.3
251-300 (264)	251-300	251-300	3	Tokyo Institute of Technology	48.7
251-300 (265)	201-250	201-250	4	Tohoku University	48.6
251-300(300)	201-250	251-300	5	Osaka University	46.4
301-350(303)	301-350	301-350	6	Nagoya University	46.2
401-500 (422)	351-400	351-400	7	Kyushu University	40.7
401-500 (438)	401-500	401-500	8	Hokkaido University	40.0
401-500 (461)	401-500	401-500	9	Tokyo Medical and Dental University	38.8
401-500(478)	501-600	-	10	Fujita Health University	38.2

## [Teaching] (learning environment)

Rank in	University	Score
Japan	Oniversity	Ocorc
1	The University of Tokyo	84.0
2	Kyoto University	75.9
3	Osaka University	54.7
4	Tokyo Institute of Technology	54.3
5	Tohoku University	53.0
6	Nagoya University	48.1
7	Kyushu University	46.2
8	Hokkaido University	45.0
9	University of Tsukuba	42.8
10	Tokyo Medical and Dental University	41.2

# [International Outlook] (quality of faculty and students)

Rank in	University	Score
Japan	Cvo.o.i.y	000.0
1	University of Tsukuba	42.4
2	Tokyo Institute of Technology	39.4
3	Rikkyo University	38.9
4	Tohoku University	37.0
4	Kyushu University	37.0
7	Ryusiiu Ulliversity	37.0
6	Waseda University	36.3
	•	
6	Waseda University	36.3
6	Waseda University The University of Tokyo	36.3 35.9

### [Industry Income] (innovation)

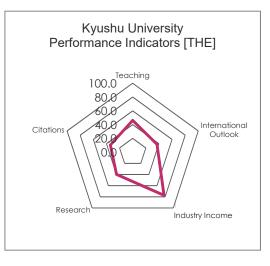
Rank in Japan	University	Score
1	Kyoto University	95.6
2	Nagoya University	77.9
3	Kyushu University	77.3
4	Tohoku University	71.9
5	Tokyo Institute of Technology	68.1
6	The University of Tokyo	67.2
7	Tokyo Medical and Dental University	61.7
8	Hokkaido University	59.0
9	Osaka University	58.4
10	Hiroshima University	50.4

### [Research] Volume, income, and reputation

Rank in Japan	University	Score
1	The University of Tokyo	87.2
2	Kyoto University	77.5
3	Tokyo Institute of Technology	52.7
4	Osaka University	51.2
5	Nagoya University	49.0
6	Tohoku University	47.7
7	Kyushu University	39.8
8	Hokkaido University	39.7
9	University of Tsukuba	34.5
10	Nippon Medical School	25.0

#### [Citations]

Rank in		Score
Japan	University	
1	Teikyo University	42.4
2	Fujita Health University	39.4
3	Tokyo Metropolitan University	37.0
3	Yokohama City University	37.0
5	The University of Tokyo	35.9
6	Rikkyo University	35.3
7	Tokyo Medical and Dental University	33.4
8	Kyoto University	31.4
9	Tohoku University	31.1
10	Nippon Medical School	29.9
	:	
16	Kyushu University	34.0



\*Source: Times Higher Education (THE) website, UK

### 1-7. Comparisons With Other Universities: Reputation

#### ◆Reputation Among University Presidents◆

#### [Overall]

Rank	University	Number
1	Kyoto University	123
2	Tokyo Institute of Technology	77
3	Kanazawa Institute of Technology	74
4	The University of Tokyo	69
5	Akita International University	63
6	Osaka University	61
7	Kindai University	49
8	Nagoya University	47
	i	
15	Kyushu University	23

#### [Reputation for Education]

Rank	University	Number
1	Kanazawa Institute of Technology	68
2	Akita International University	63
3	Tokyo Institute of Technology	38
4	International Christian University	36
5	Kyoai Gakuen University	29
6	Ritsumeikan Asia Pacific University	21
7	Ritsumeikan University	20
8	Rikkyo University	19
	i	
12	Kyushu University	11

#### [Reputation for Research]

[reputation for resourch]		
Rank	University	Number
1	Kyoto University	111
2	The University of Tokyo	60
3	Osaka University	52
4	Nagoya University	41
5	Tokyo Institute of Technology	39
6	Tohoku University	37
7	Kindai University	31
8	Keio University	26
9	Waseda University	16
10	Kyushu University	12

#### Perspectives on Rankings

In November 2017, a questionnaire was sent to the presidents of 751 national, public, and private universities the public nationwide. The views of the 501 presidents who responded by late January 2018 were then tallied. The questionnaire asked respondents to list the names of up to six universities for each of two areas: "systems and achievements in the field of education", and "systems and education in the research field", "The overall score" is the sum of the scores for "education" and "research".

#### ◆Reputation Among the Public◆

#### [Would be interested if hiring ]

Rank	University	Points
1	The University of Tokyo	1,330
2	Kyoto University	851
3	Waseda University	582
4	Keio University	537
5	Osaka University	227
6	Tohoku University	149
7	Meiji University	134
8	Hokkaido University	105
9	Kyushu University	104
10	Aoyama Gakuin University	96

## [Proactively Contributes to the Community]

Rank	University	Points
1	The University of Tokyo	786
2	Kyoto University	556
3	Waseda University	438
4	Keio University	266
5	Hokkaido University	259
6	Tohoku University	208
6	Kindai University	208
8	Kyushu University	180
9	Osaka University	168
10	Nagoya University	116

#### Perspectives on Rankings

From survey conducted by *Daigaku Tsushin*. This was an online survey among targeted to society people members of the public nationwide, ranking universities by topic. The survey was conducted in June 2017. There were 1,000 respondents and the survey targeted company employees and public officials who had graduated from university. The survey was conducted without any regional bias and the ratio of men to women respondents was roughly 1 to 1. Respondents were asked to list up to six universities, "three from anywhere in the public nationwide" and "three from the area in which they lived or the surrounding region." The answers were then scored in order of listing, with 3 points awarded for the first, 2 for the second, and 1 for the third.

#### 1-7. Comparisons With Other Universities: Reputation (Continued)

#### ◆Reputation Among High Schools◆

#### [Overall Reputation (The Public Nationwide)]

Rank	University	Reputation Index
1	Tohoku University	100.00
2	Meiji University	76.02
3	The University of Tokyo	67.26
4	Akita International University	64.95
5	Waseda University	64.92
6	Kyoto University	60.67
7	Kanazawa Institute of Technology	56.88
8	Ritsumeikan University	48.36
	:	
22	Kyushu University	26.54

#### [Overall Reputation (Kyushu & Okinawa)]

Rank	University	Reputation Index
1	Kyushu Institute of Technology	28.31
2	Kyushu University	26.54
3	Ritsumeikan Asia Pacific University	22.94
4	Fukuoka Institute of Technology	15.83
5	Seinan Gakuin University	11.82
6	Sojo University	11.37
7	The University of Kitakyushu	8.46
8	Nakamura Gakuen University	8.18
9	Saga University	8.05
10	Kyushu Sangyo University	7.72

#### [Development of student ability]

Rank	University	Number
1	Tohoku University	162
2	The University of Tokyo	140
3	Kyoto University	113
4	Osaka University	66
5	Tokyo University of Science	57
5	Waseda University	57
7	Kyushu University	55
7	Nagoya University	55
9	Kanazawa Institute of Technology	54
10	Keio University	53

#### [Pursuing internationalization]

Rank	University	Number
1	Akita International University	288
2	International Christian University	146
3	Sophia University	131
4	Ritsumeikan Asia Pacific University	103
5	Waseda University	100
6	Tokyo University of Foreign Studies	70
7	The University of Tokyo	51
8	Kwansei Gakuin University	49
	i	
30	Kyushu University	16

### [Diligent about information disclosure]

Rank	University	Number
1	Tohoku University	78
2	Kindai University	45
3	Kyoto University	43
4	Meiji University	37
5	Ritsumeikan University	36
6	Waseda University	35
7	The University of Tokyo	32
8	Chuo University	31
	i	
20	Kyushu University	14

#### Perspectives on Rankings

In October 2017, a questionnaire was sent to teachers in charge of guidance counseling at 1192 high schools of the public nationwide, from which students had previously gone on to university. The responses gathered from the 746 schools that had replied by early December were tallied. The content of the questions was as follows. (1) The development of student ability where they going to university; (2) The university is pursuing internationalization through such efforts as enhancing its systems for overseas study and offering classes taught in English by international faculty members; (3) The university has enhanced careers guidance support; and (4) The university is diligent about disclosing information, by such means as open days. The respondents were asked to list up to six universities to which the above statements were applicable. Each of these rankings were turned into an index in which the top university (by number of people who cited it) was assigned the value 100. These were totaled and expressed as an overall evaluation in which the top university was assigned the value 100.

### 1-8. Comparisons With Other Universities: Other

#### [Alma Mater of University Presidents (Highest Level of Education)]

Rank	University	Number
1	The University of Tokyo	72
2	Kyoto University	48
3	Osaka University	24
3	Waseda University	24
5	Tohoku University	20
6	Keio University	19
7	Kyushu University	15
7	Hokkaido University	15
9	Nagoya University	14
10	Hiroshima University	13

# [Alma Mater of Board Chairs (Highest Level of Education)]

Rank	University	Number
1	The University of Tokyo	57
2	Keio University	36
3	Kyoto University	25
4	Waseda University	23
5	Kyushu University	13
5	Tohoku University	13
7	Sophia University	12
8	Osaka University	10
8	Hokkaido University	10
10	Meiji University	9

#### [Alma Mater of Politicians]

Rank	University	Number
1	The University of Tokyo	133
2	Keio University	76
3	Waseda University	71
4	Kyoto University	33
5	Chuo University	26
6	Nihon University	25
7	Soka University	16
8	Sophia University	14
8	Meiji University	14
i		
28	Kyushu University	3

#### ◆Alma Mater of Company Presidents◆

#### [Alma Mater of Company Presidents (National Universities)]

Rank	University	Number
1	The University of Tokyo	3,759
2	Kyoto University	2,400
3	Osaka University	2,103
4	Hokkaido University	2,093
5	Kyushu University	1,900
6	Tohoku University	1,860
7	Kobe University	1,732
8	Hiroshima University	1,479
9	Nagoya University	1,412
10	Chiba University	1,348

#### [Alma Mater of Company Presidents: Companies Listed on the First Section of the Tokyo Stock Exchange (National Universities)]

Rank	University	Number
1	The University of Tokyo	152
2	Kyoto University	74
3	Osaka University	43
4	Tohoku University	31
5	Hitotsubashi University	28
6	Kobe University	26
7	Nagoya University	18
7	Hokkaido University	18
9	Kyushu University	17
10	Tokyo Institute of Technology	14

#### [Alma Mater of Company Presidents: Women (National Universities)]

Rank	University	Number
1	The University of Tokyo	104
2	Hiroshima University	88
3	Kyushu University	83
4	Tokyo Medical and Dental University	77
5	Chiba University	74
5	Hokkaido University	74
7	Osaka University	66
7	University of Tsukuba	66
9	Nagoya University	62
10	Kyoto University	61

#### Perspectives on Rankings

Using *The Tokyo Shoko Research, Ltd. company* database, which contained information on 2,969,431 companies as of December 2016, we extracted data on the university from which the representative of the company (including one-man businesses) had graduated, where disclosed, and collated it. For certain listed companies we used only data from the Tokyo Stock Exchange In cases where the same individual was employed as the president of multiple companies, we selected the company with the highest revenues and excluded the overlapping companies from collation. In cases where the name of the university of graduation has undergone a change, the current university name was used.

#### For other items of comparison with other universities, please see below.

- P89 [Want my child to enter], [Percentage of entrants among successful general entrance examination candidates (national universities)]
- P133 [National Public Servant (Regular Position)], [National Public Servant (Non-managerial)], [Foreign Service Specialist Officer], [Patent Attorney], [Professional Engineer], [First-class Qualified Architect]
- P136 [Scholarly Output], [Citation Count], [FWCI]
- P158 [Number of Joint Collaborative Research Projects With the Private Sector (The public nationwide, national, public, and private universities)], [Income From Joint Collaborative Research With the Private Sector (The public nationwide, national, public, and private universities)], [Income per Project From Joint Collaborative Research With the Private Sector (The public nationwide, national, public, and private universities)]
- P160 [Number of Funded Research Projects Commissioned by the Private Sector (The public nationwide, national, public, and private universities)], [Income From Funded Research Commissioned by the Private Sector (The public nationwide, national, public, and private universities)], [Income per Project From Funded Research Commissioned by the Private Sector (The public nationwide, national, public, and private universities)]
- P162, 163 [Number of Patents Licensed, etc. (including overseas)], [Income From Licensing Patents, etc. (including overseas)], [Number of Patents Generating Running Royalty Income]
- P181 Comparison of Projects Funded by KAKENHI Grants-in-Aid for Scientific Research (new + continuing) [Number of Projects Selected], [Percentage of Women], [Percentage of Young Researchers], [Sum Allocated]
  Comparison of Projects Funded by KAKENHI Grants-in-Aid for Scientific Research (New)
  [Number of Projects Selected], [Percentage of New Awards]