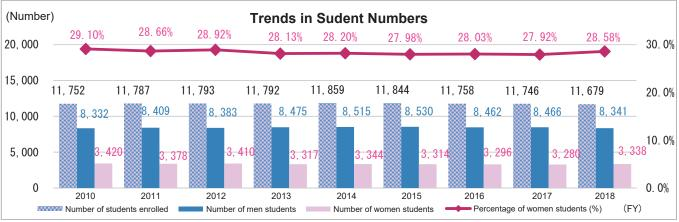
3. Number of students (as of May 1 each year)

3-1. Undergraduate Program

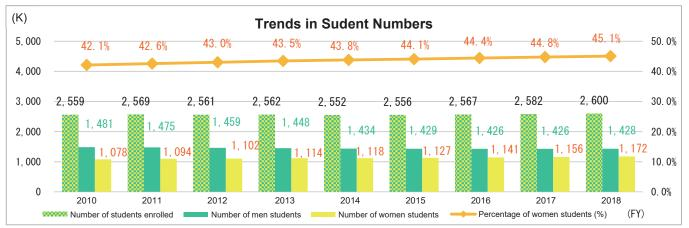
3-1-1. School (Overall)

Viewed on a nationwide basis, there have been no major changes, but women students as a percentage of total students enrolled has been on a steadily rising trend. The percentage of Kyushu University students who are women is substantially lower than the public nationwide figure.

Kyushu University

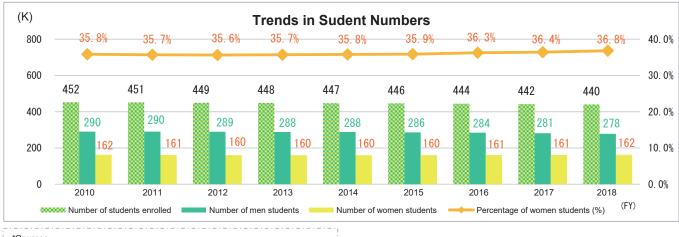


*Figures for the number of students include students taking a temporary leave of absence (the same applies hereinafter)



The Public Nationwide: National, Public, and Private Universities

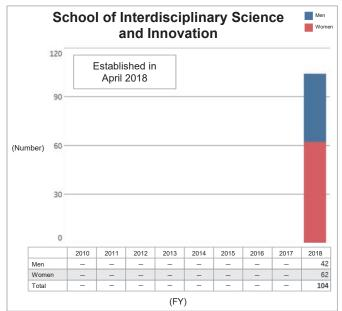
The Public Nationwide: National Universities

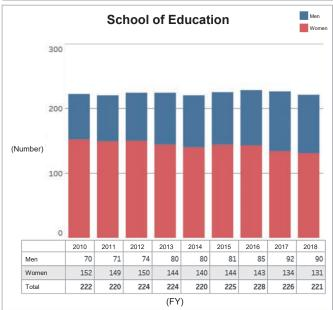


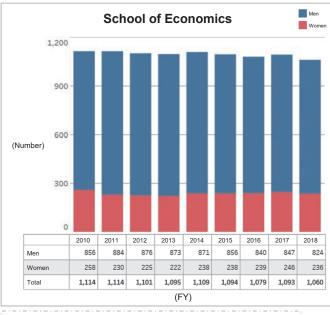
*Sources

• Kyushu University: Kyushu University Information (as of May 1 each year)

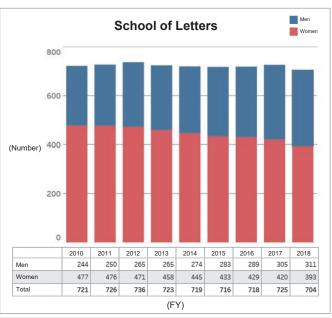
3-1-2. Undergraduate Schools (number of students enrolled, by school)

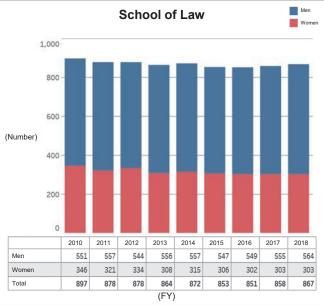


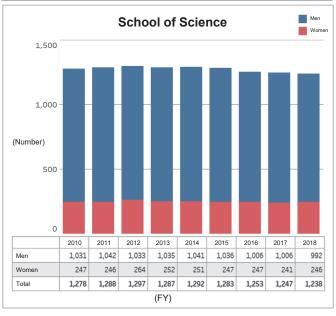


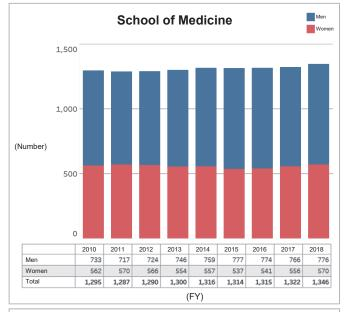


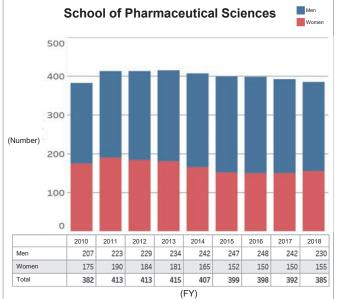
*Source: Kyushu University Information (as of May 1 each year)

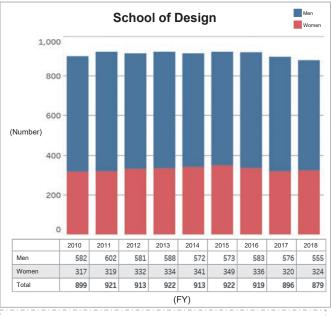




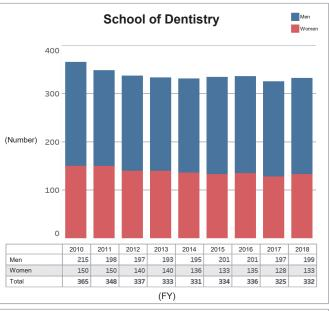


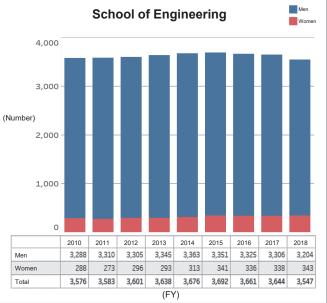


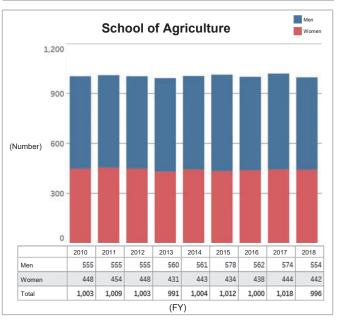




^{*}Source: Kyushu University Information (as of May 1 each year)





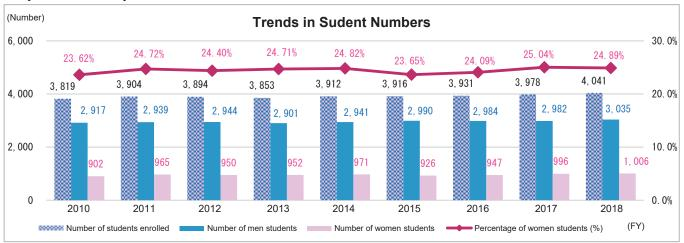


3-1-2. Undergraduate Schools (number of students enrolled, by school) (Continued)

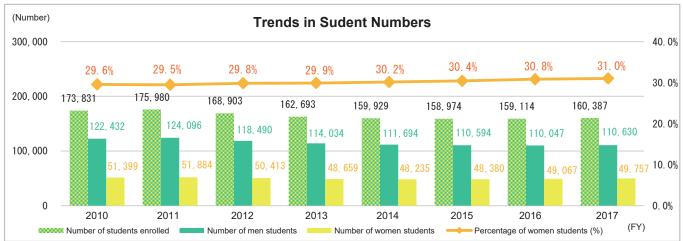
3-2. Master's Program3-2-1. Master's Programs (Overall)

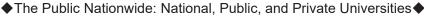
Trend in the number of students are on the decline on the public nationwide scale, but the percentage of women students is trending upwards. The number of students at Kyushu University are trending upwards, but the percentage of women students is moving sideways.

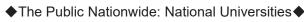
Kyushu University

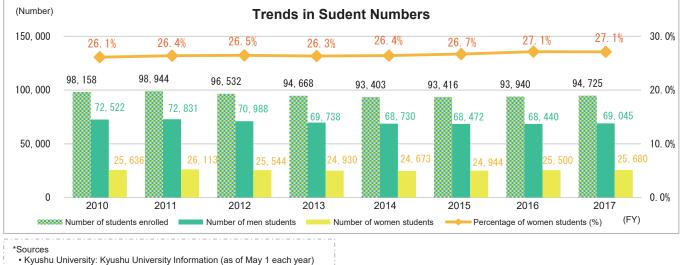


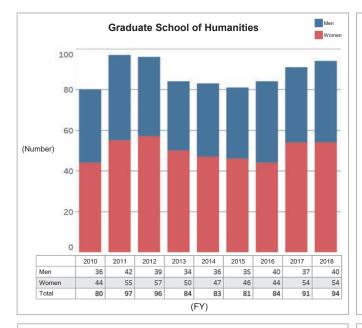
*Figures for the number of students include students taking a temporary leave of absence (the same applies hereinafter).



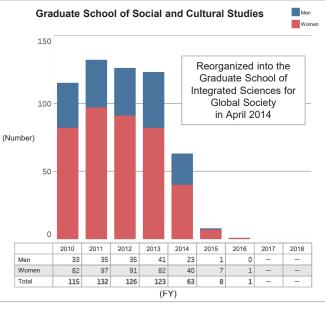


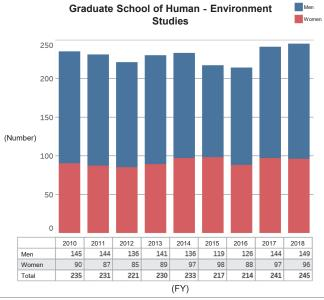


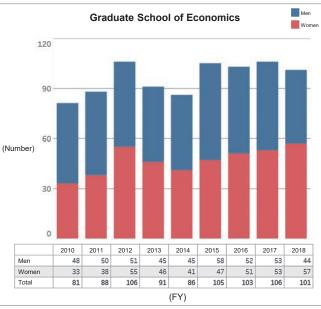




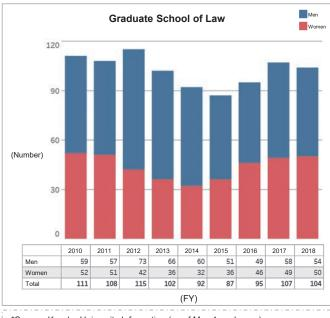
3-2-2. Master's Programs (number of students enrolled, by graduate school)

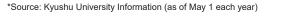


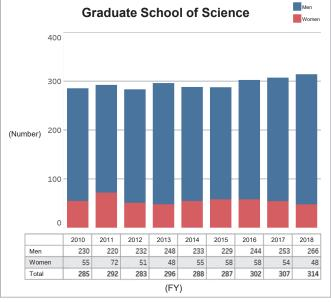


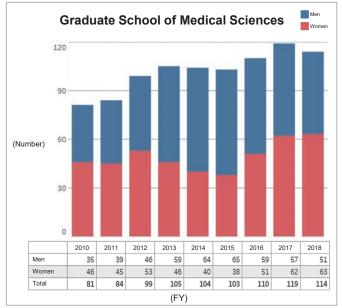


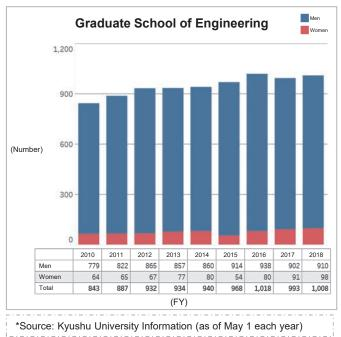
Men Graduate School of Integrated Sciences for Womer **Global Society** Reorganized from the Graduate School of Social and Cultural Studies in April 2014 (Number) 2015 2016 2017 Men Wom Total (FY)

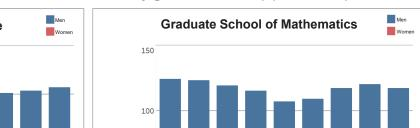


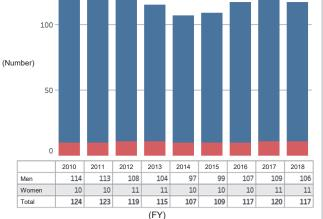




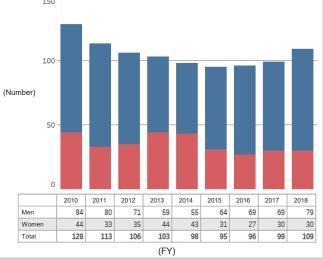


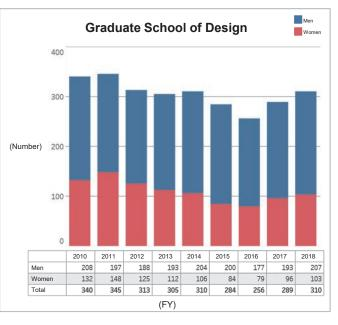




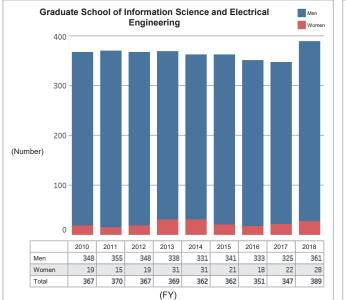


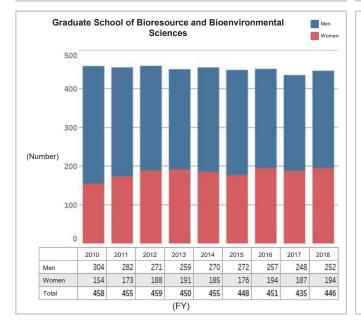
Graduate School of Pharmaceutical Sciences



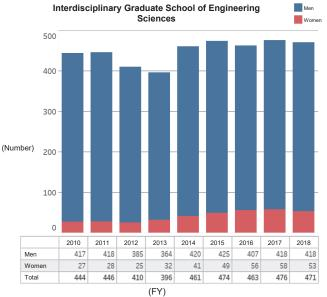


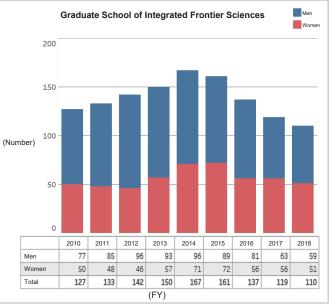
3-2-2. Master's Programs (number of students enrolled, by graduate school) (Continued)





3-2-2. Master's Programs (number of students enrolled, by graduate school) (Continued) Interdisciplinary Graduate School of Engineering





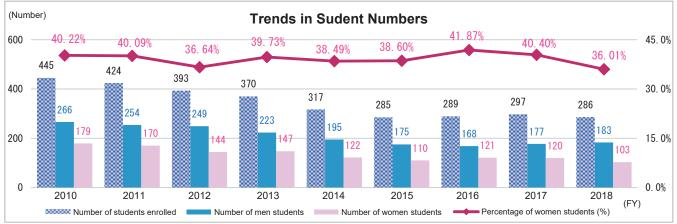
*Source: Kyushu University Information (as of May 1 each year)

3-3. Professional Degree Program

3-3-1. Professional Degree Programs (Overall)

Trend in the number of students are on the decline on the public nationwide scale, but the percentage of women students is trending upwards. Compared to the public nationwide figure, the percentage of women students at the University is higher.

Kyushu University

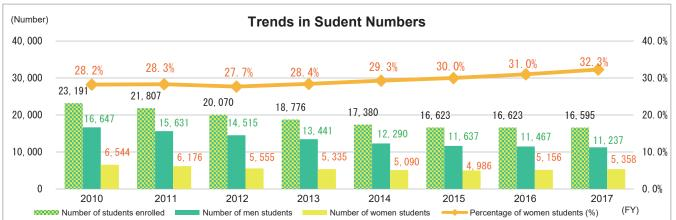


Professional Degree Program:

Department of Clinical Psychology Practice Graduate School of Human - Environment Studies (Professional Graduate School of Applied Clinical Psychology) Department of Legal Practice Law School [Law School]

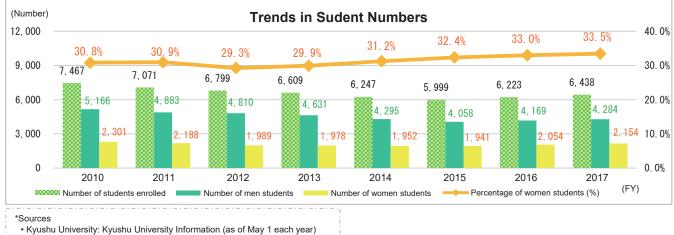
Department of Business and Technology Management Graduate School of Economics [Professional Graduate Business School] Department of Health Care Administration and Management Graduate School of Medical Sciences [Professional Graduate School of Public Health]

*Figures for the number of students include students taking a temporary leave of absence (the same applies hereinafter).

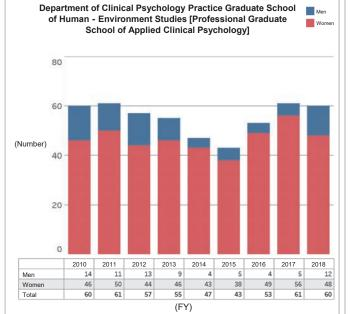


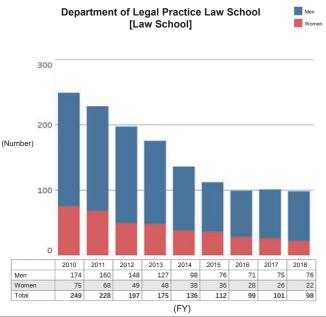
The Public Nationwide: National, Public, and Private Universities

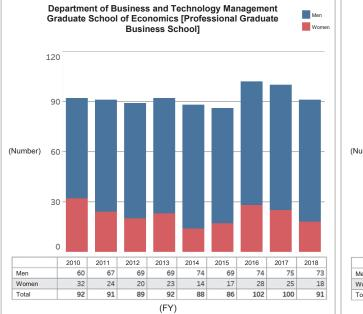
The Public Nationwide: National Universities

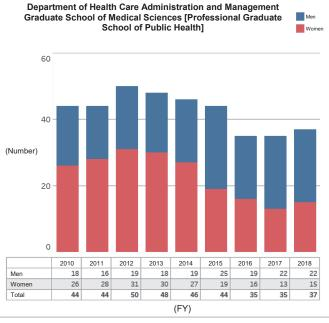


3-3-2. Professional Degree Programs (number of students enrolled, by graduate school)







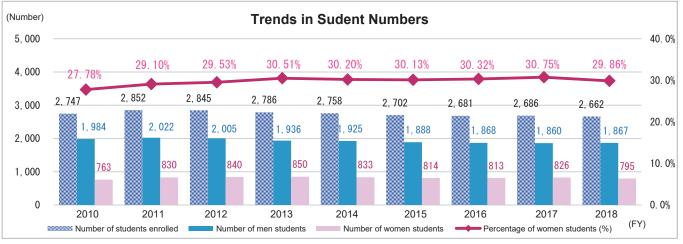


3-4. Doctoral Programs

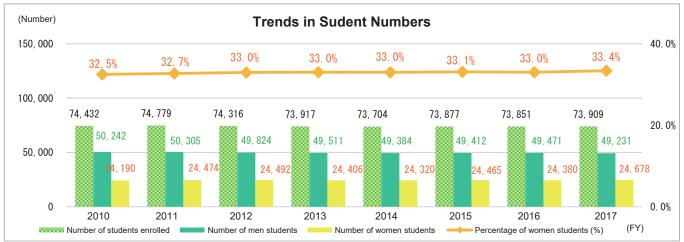
3-4-1. Doctoral Programs (Overall)

Both the public nationwide and at Kyushu University, the number of students and the percentage of women students is trending sideways, while at Kyushu University both the number of enrolled students and women students as a percentage of the total enrolled are on a declining trend.

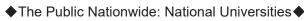
Kyushu University

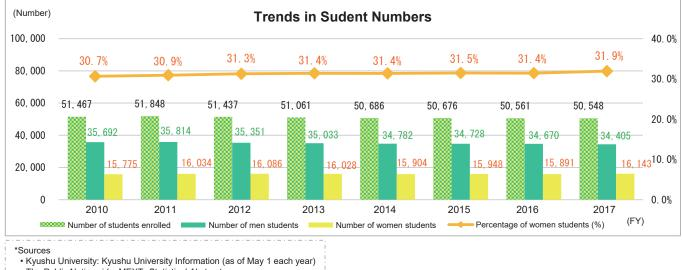


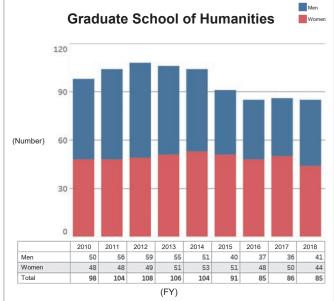
*Figures for the number of students include students taking a temporary leave of absence (the same applies hereinafter).











120

90

60

30

0

2010

(Number)

Men

Wome

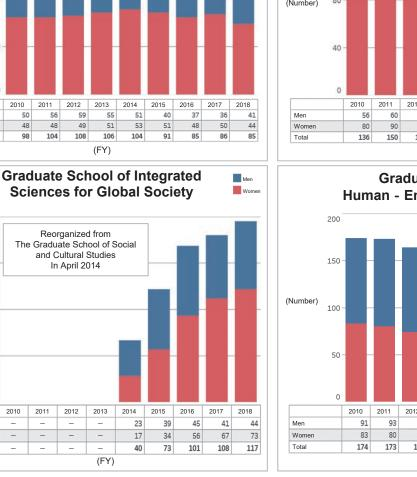
Total

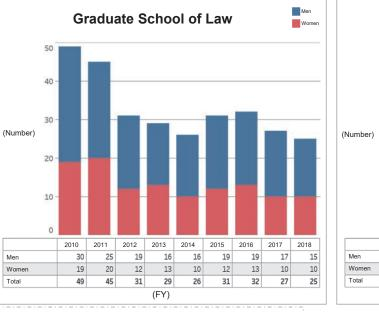
Men

Womer

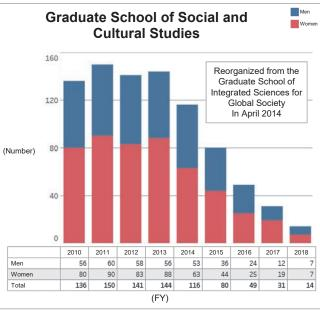
Total

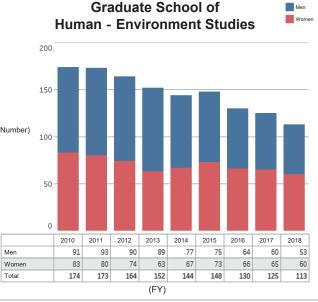
3-4-2. Doctoral Programs (number of students enrolled, by graduate school)

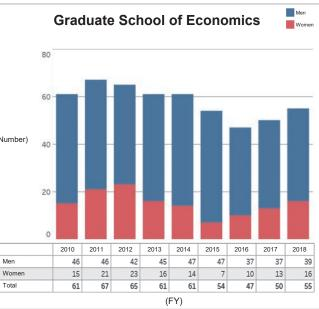


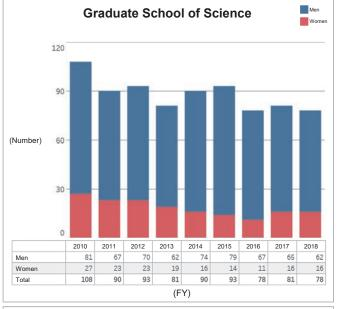


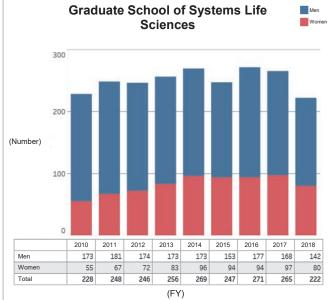
^{*}Source: Kyushu University Information (as of May 1 each year)

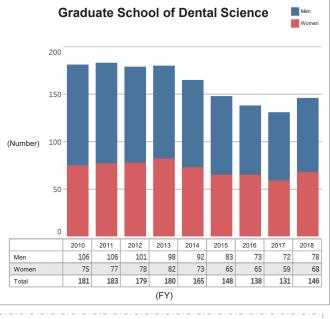




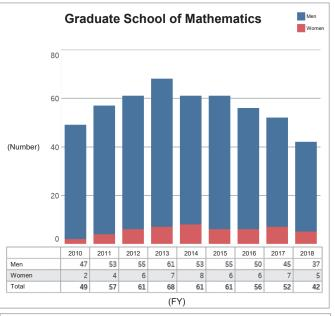


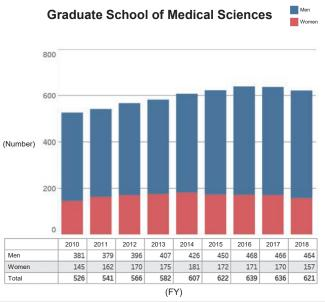


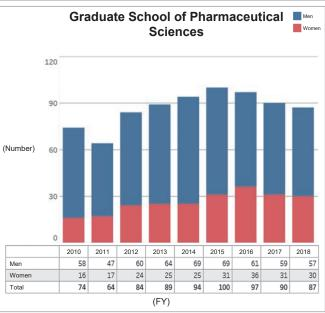




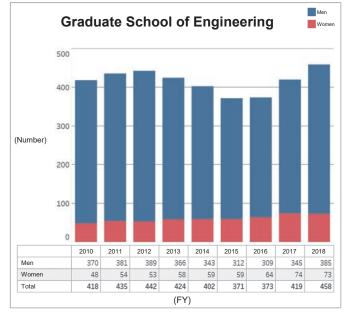
^{*}Source: Kyushu University Information (as of May 1 each year)

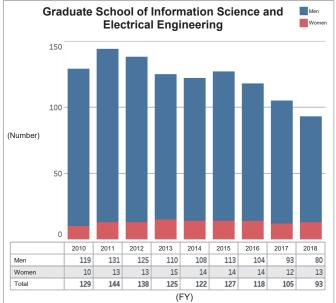


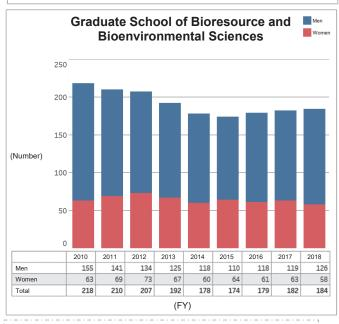




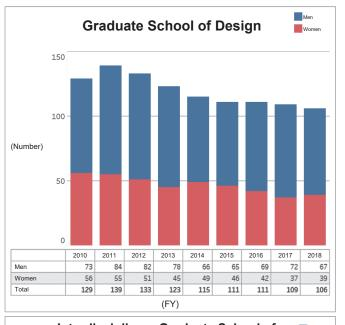
3-4-2. Doctoral Programs (number of students enrolled, by graduate school) (Continued)

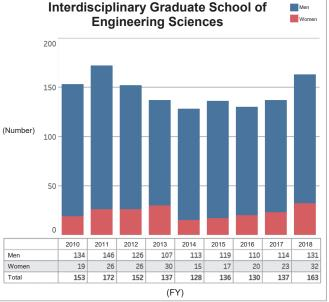


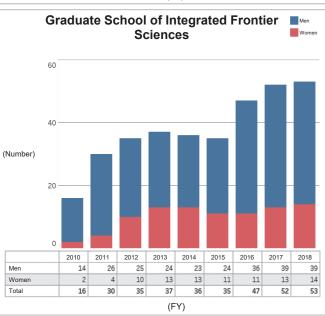




*Source: Kyushu University Information (as of May 1 each year)







3-4-2. Doctoral Programs (number of students enrolled, by graduate school) (Continued)