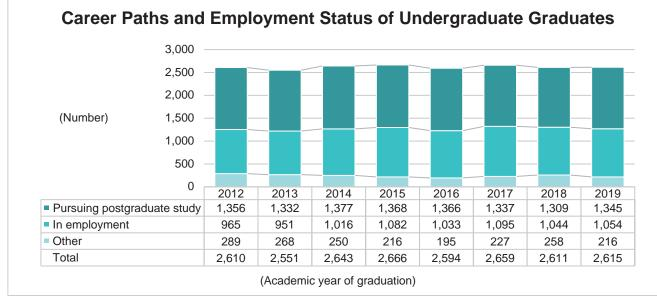
Admissions

Career Paths and Employment Status

# 7. Career Paths and Employment Status (as of May 1 each fiscal year) 7-1. Career Paths and Employment Status of Undergraduate Graduates 7-1-1. Career Paths and Employment Status of Undergraduate Graduates (Overall)

Viewed nationally, the percentage of graduates who are employed is high, but at Kyushu University, the percentage of those going on to graduate school is also high.

#### Kyushu University

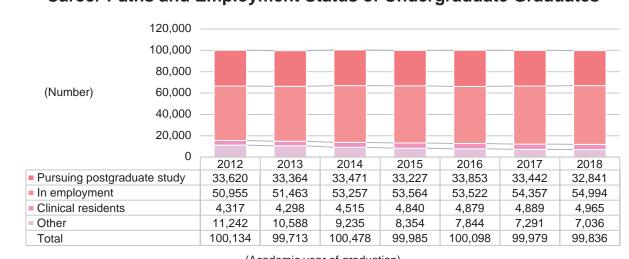


• "In employment" includes employment at a company or as a teacher, civil servant, medical resident, or other employment.

• "Other" includes those preparing for national examinations such as the bar examination, students at professional training colleges and research students.

\*Source: Kyushu University Information (as of May 1 each year)

Nationwide: National Universities



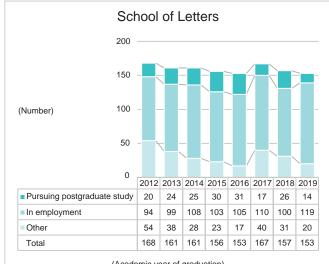
#### **Career Paths and Employment Status of Undergraduate Graduates**

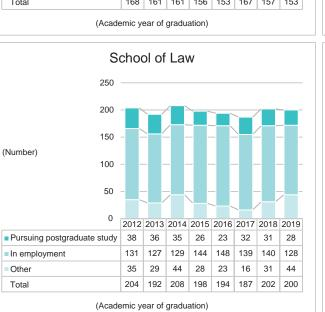
(Academic year of graduation)

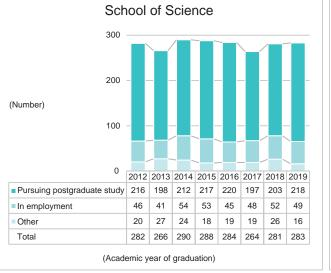
• "Other" includes those who entered educational institutions such as specialized training colleges or schools overseas, those who found temporary employment, those whose career path was unspecified, and those who had died.

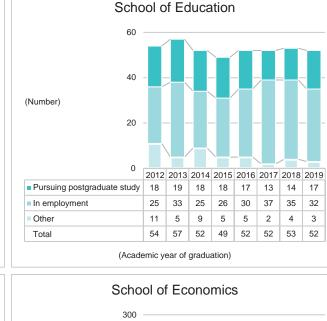
\*Source: MEXT, Basic School Survey, Survey of Post-Graduation Status: Universities Number of Graduates by Department and Status

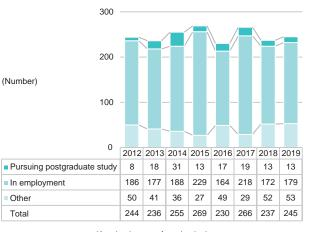
# 7-1-2. Career Paths and Employment Status of Undergraduate Graduates (by School)



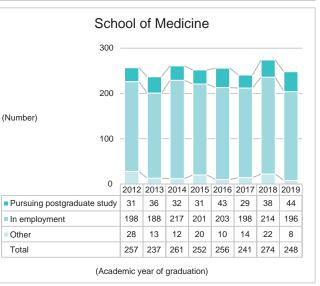








<sup>(</sup>Academic year of graduation)



· "In employment" includes employment at a company or as a teacher, civil servant, medical resident, or other employment.

"Other" includes those preparing for national examinations such as the bar examination, students at professional training colleges and research students.

\*Source: Kyushu University Information (as of May 1 each year)

Number of Students Number of Faculty Overview and Comparisons with Other Universities

Admissions

Status

is and

Patl

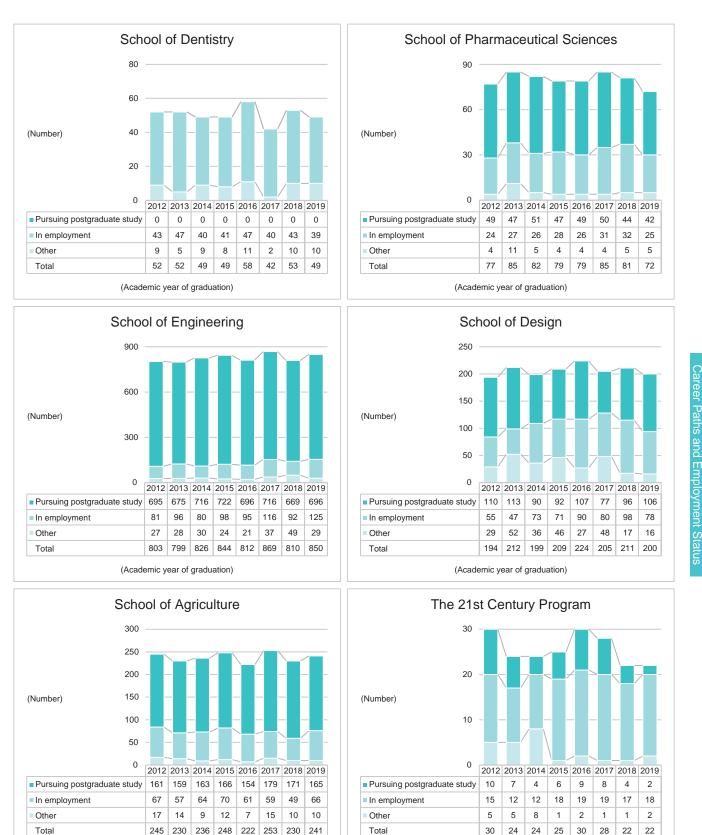
Career

Industry-University-Government Collaboration

University Hospital

Selection of Research/ Income and Education Programs Expenditure

#### 7-1-2. Career Paths and Employment Status of Undergraduate Graduates (by School) (Continued)



• "In employment" includes employment at a company or as a teacher, civil servant, medical resident, or other employment.

• "Other" includes those preparing for national examinations such as the bar examination, students at professional training colleges and research students.

\*Source: Kyushu University Information (as of May 1 each year)

(Academic year of graduation)

Overview and Comparisons with Other Universities

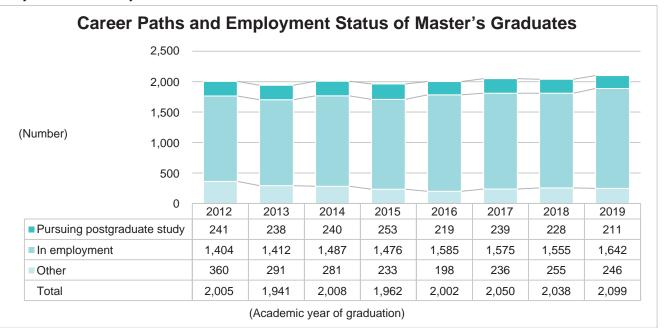
Number of Faculty and Staff Members

(Academic year of graduation)

# 7-2. Career Paths and Employment Status of Master's Graduates7-2-1. Career Paths and Employment Status of Master's Graduates (Overall)

Both nationwide and Kyushu University, the overall trend is sideways, the percentage of those finding employment is the highest.

#### Kyushu University



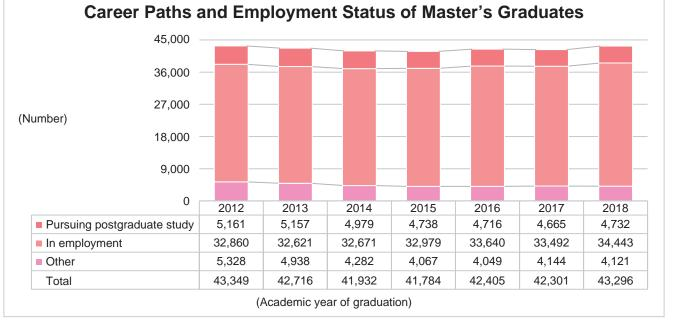
Includes professional degree programs

· "In employment" includes company employees, school staff, public servants, and others.

• "Other" includes research students, unsalaried visiting researchers, and those preparing for national examinations such as the bar examination (Law School).

\*Source: Kyushu University Information(as of May 1 each year)

#### Nationwide: National Universities



"Other" includes those who entered educational institutions such as specialized training colleges or schools overseas, those who found temporary employment, those whose career path was unspecified, and those who had died.

\*Source: MEXT Basic School Survey, Survey of Post-Graduation Status: "Number of Graduate Students by Course Status"

Admissions

Status

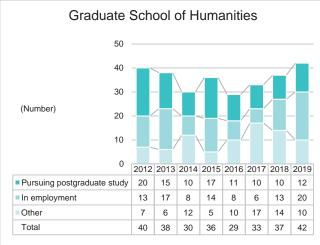
is and Employ

Path

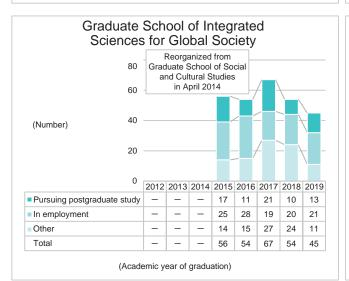
Research

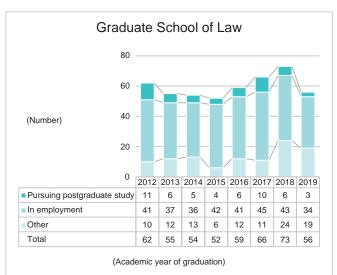
# 7-2-2. Career Paths and Employment Status of Master's Graduates (by School)

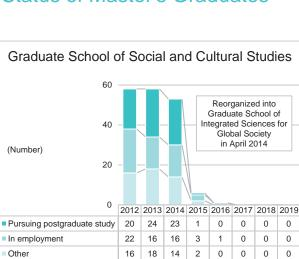
Total



(Academic year of graduation)

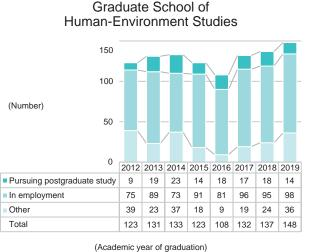




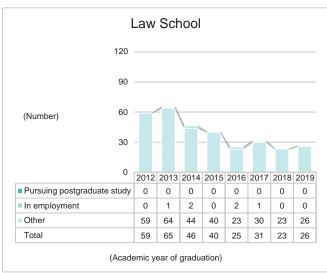


(Academic year of graduation)

58 58 53 6 1 0 0 0



(Academic year of graduatio



Includes professional degree programs

· "In employment" includes employment at a company or as a teacher or civil servant, or other employment.

"Other" includes research students and unsalaried visiting researchers.

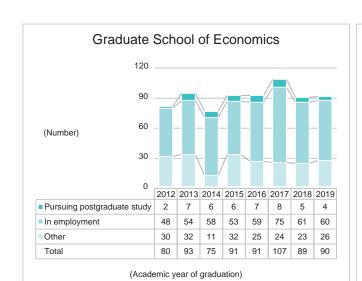
• In the figures for the Law School, "Other" includes those preparing for national examinations such as the bar examination.

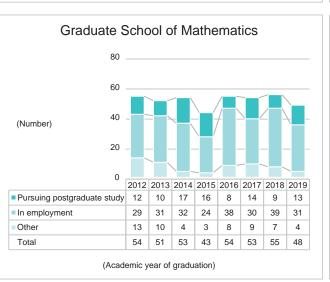
\*Source: Kyushu University Information (as of May 1 each year)

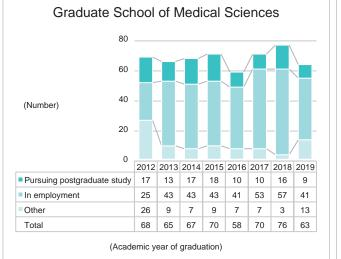
Career Paths and Employment Status

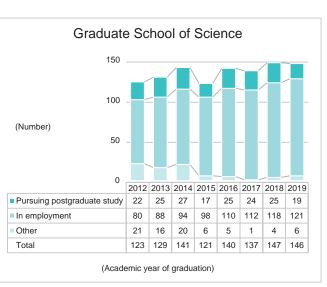
Selection of Research Education Programs

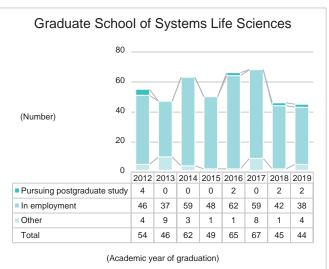
#### 7-2-2.Career Paths and Employment Status of Master's Graduates (by School) (Continued)




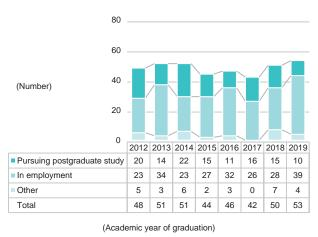












Includes professional degree programs

KYUSHU UNIVERSITY FACT BOOK 2020

· "In employment" includes employment at a company or as a teacher or civil servant, or other employment.

 $\boldsymbol{\cdot}$  "Other" includes research students and unsalaried visiting researchers.

• In the figures for the Law School, "Other" includes those preparing for national examinations such as the bar examination.

\*Source: Kyushu University Information (as of May 1 each year)

Admissions

Status

is and

Path

Career

University Hospital

Selection of Research/ Education Programs



Includes professional degree programs

Other

Total

· "In employment" includes employment at a company or as a teacher or civil servant, or other employment.

"Other" includes research students and unsalaried visiting researchers.

(Academic year of graduation)

213 200 210 204

• In the figures for the Law School, "Other" includes those preparing for national examinations such as the bar examination.

18 13

228

16

205 214 192

Other

Total

12

64

8

52

(Academic year of graduation)

17

63

10

71 63

12 12 12 11

52 50 48

\*Source: Kyushu University Information (as of May 1 each year)

11 16 18 11 17

Number of Students

Admissions

Enrollment

Graduate Degre Conferred

ees

Success in Qualification Examinations

Research

International

Industry-University-Government Collaboration

University Hospital

Income and Expenditure

### 7-3. Career Paths and Employment Status of Doctoral Graduates and Those whose Doctoral Program Completed with Expulsion 7-3-1. Career Paths and Employment Status of Doctoral Graduates and Those whose Doctoral Program Completed with Expulsion (Overall)

Compared to other recent years, the number of Kyushu University graduates hired in employment rose in FY 2019. Viewed nationally, while the highest proportion of graduates are employed, the number of students in post-graduate study has been trending downward over the long term.

Career Paths and Employment Status of Doctoral Graduates and

#### Kyushu University

Those whose Doctoral Program Completed with Expulsion 800 600 (Number) 400 200 0 2012 2013 2014 2015 2016 2017 2018 2019 In employment 482 428 409 420 411 386 328 440 213 Other 197 234 240 222 183 264 175 704 625 622 654 594 626 592 Total 615 (Academic year of graduation)

• "In employment" includes employment at a company or as a teacher or civil servant, or other employment.

• "Other" includes JSPS Research Fellows, research students and unsalaried visiting researchers.

\*Source: Kyushu University Information (as of May 1 each year)

Nationwide: National Universities



#### Career Paths and Employment Status of Doctoral Graduates and Those whose Doctoral Program Completed with Expulsion

#### (Academic year of graduation)

• "Other" includes those who entered educational institutions such as specialized training colleges or schools overseas, those who found temporary employment, those whose career path was unspecified, and those who had died.

\*Source: MEXT Basic School Survey, Survey of Post-Graduation Status: "Number of Graduate Students by Course Status"

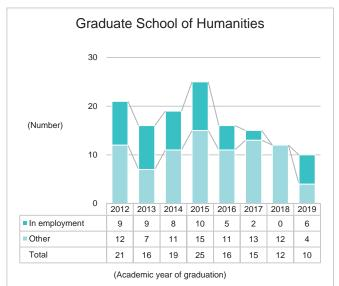
Status

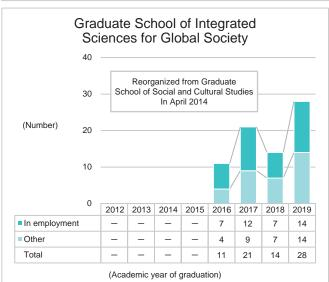
Paths and Employment

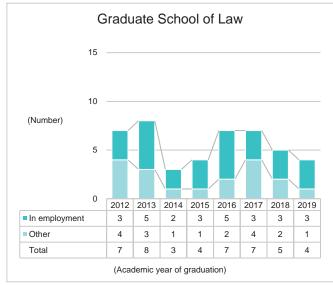
Research Career

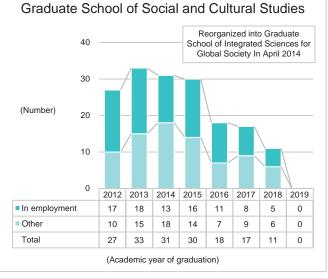
University Hospital

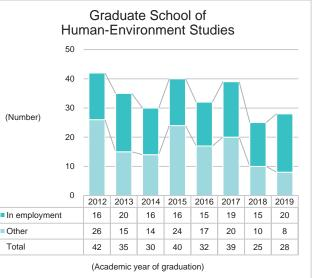
### 7-3-2. Career Paths and Employment Status of Doctoral Graduates and Those whose Doctoral Program Completed with Expulsion (by School)

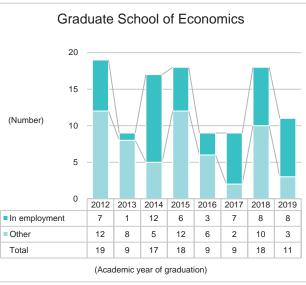












· "In employment" includes employment at a company or as a teacher or civil servant, or other employment.

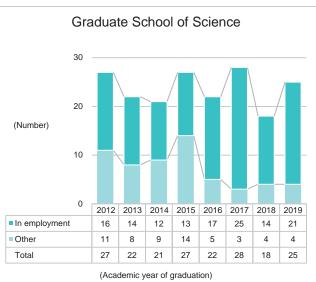
· "Other" includes JSPS Research Fellows, research students and unsalaried visiting researchers.

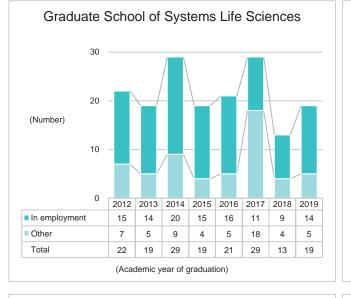
\*Source: Kyushu University Information (as of May 1 each year)

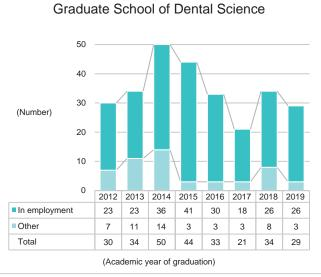
Admissions

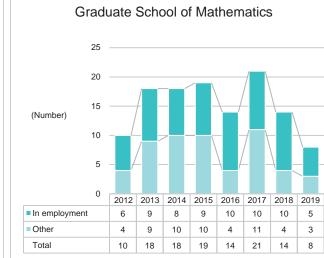
Career Paths and Employment Status

### 7-3-2. Career Paths and Employment Status of Doctoral Graduates and Those whose Doctoral Program Completed with Expulsion (by School) (Continued)

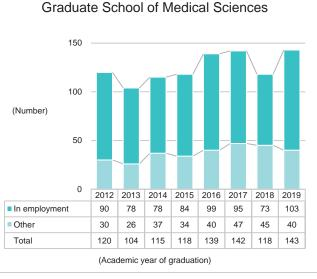


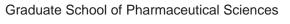


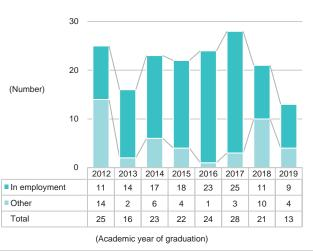




(Academic year of graduation)







• "In employment" includes employment at a company or as a teacher or civil servant, or other employment.

"Other" includes JSPS Research Fellows, research students and unsalaried visiting researchers.

\*Source: Kyushu University Information (as of May 1 each year)

Number of Students Number of Faculty Overviex and Comparisons and Staff Members with Other Universities

Admissions

Status

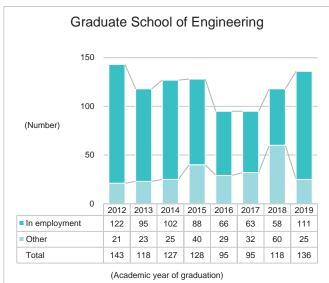
is and

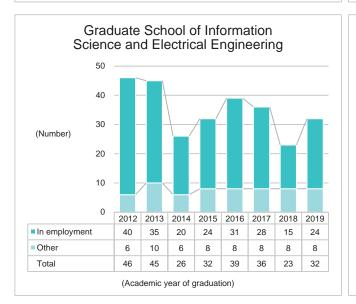
Pat

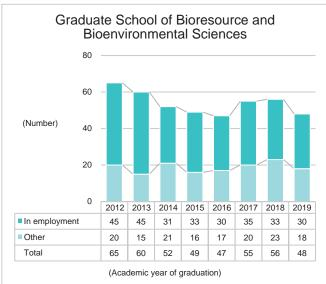
Career

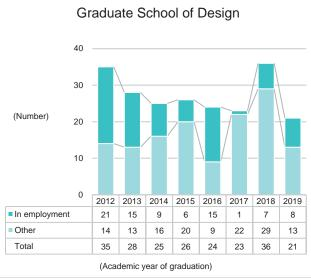
Industry-University-Government Collaboration

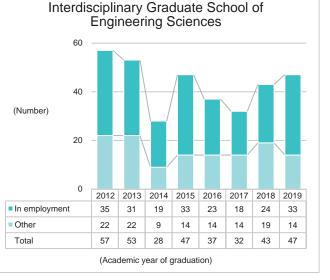
### 7-3-2. Career Paths and Employment Status of Doctoral Graduates and Those whose Doctoral Program Completed with Expulsion (by School) (Continued)

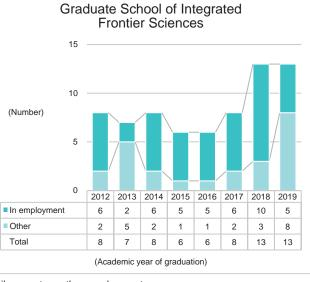












· "In employment" includes employment at a company or as a teacher or civil servant, or other employment.

"Other" includes JSPS Research Fellows, research students and unsalaried visiting researchers.

\*Source: Kyushu University Information (as of May 1 each year)

Overview and Comparisons with Other Universities

Admissions

Career Paths and Employment Status

Selection of Research/ Education Programs