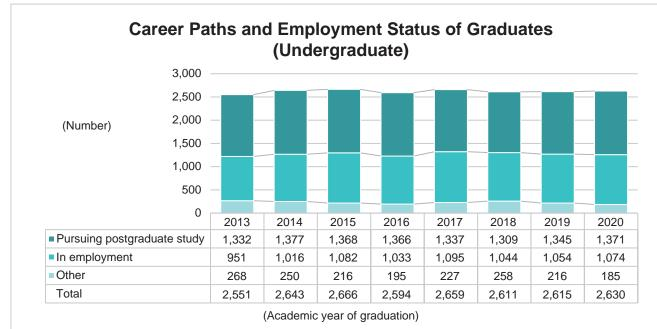
7. Career Paths and Employment Status (as of May 1 each fiscal year)

7-1. Career Paths and Employment Status of Graduates (Undergraduate)7-1-1. Career Paths and Employment Status of Graduates (Undergraduate: Overall)

Kyushu University

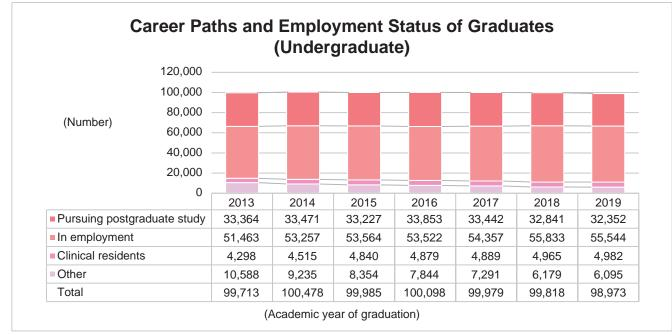


· "In employment" includes employment at a company or as a teacher, civil servant, medical resident, or other employment.

• "Other" includes those preparing for national exams and those not yet in employment, etc.

*Source: Kyushu University Information

Nationwide: National Universities



"Clinical Residents" include incoming students.

· "Other" includes those who had entered specialised training schools, overseas schools, and those missing and deceased.

*Source: MEXT Basic School Survey Number of Graduates by School and Status

Success In Qualification Research Examinations Career Paths and Employment Status

Overview and Comparisons with Other Universities

Number of Faculty and Staff Members

Number of Students

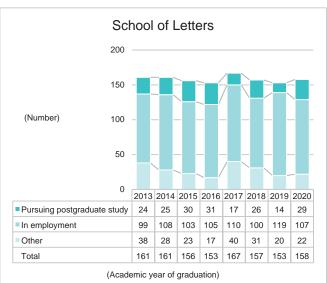
Admissions

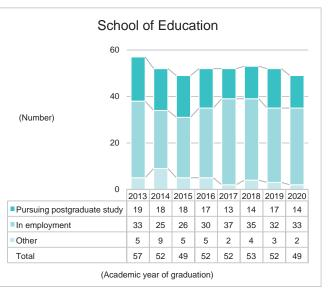
Enrollment

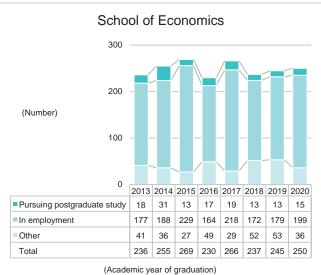
Graduate I Confe

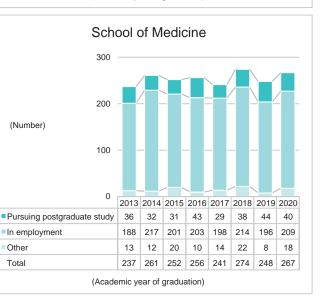
Degr

7-1-2. Career Paths and Employment Status of Graduates (Undergraduate: by School)









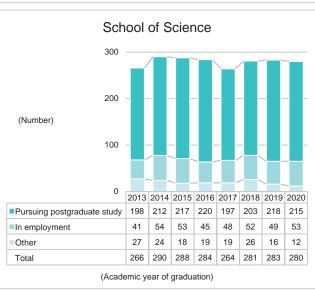
· "In employment" includes employment at a company or as a teacher or civil servant, or medical resident, or other employment.

· "Other" includes those preparing for national exams and those not yet in employment, etc.

*Source: Kyushu University Information

School of Law 250 200 150 (Number) 100 50 0 2013 2014 2015 2016 2017 2018 2019 2020 Pursuing postgraduate study 36 35 26 23 32 31 28 31 In employment 127 129 148 128 149 144 139 140 Other 31 29 44 28 23 16 31 44 Total 192 208 198 194 187 202 200 211

(Academic year of graduation)



Admissions

Status

is and

Path

Career

International

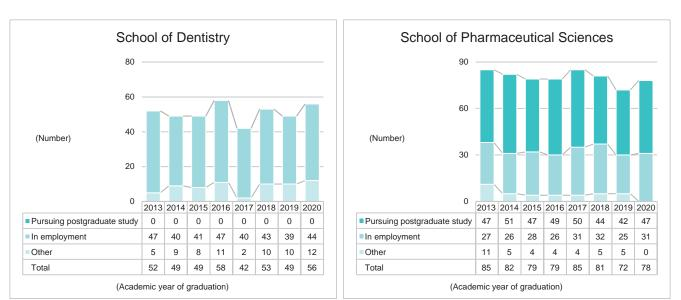
Industry-University-Government Collaboration

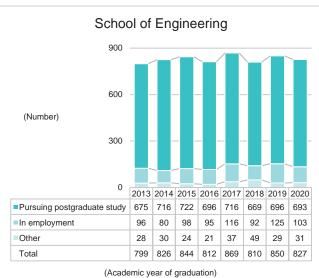
University Hospital

Income and Expenditure

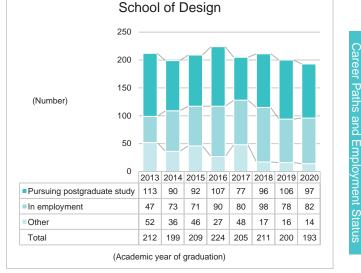
Selection of Research Education Programs

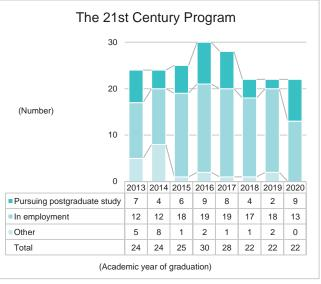
7-1-2. Career Paths and Employment Status of Graduates (Undergraduate: by School) (Continued)





School of Agriculture 300 250 200 (Number) 150 100 50 0 2013 2014 2015 2016 2017 2018 2019 2020 Pursuing postgraduate study 159 163 166 154 179 165 181 171 In employment 70 61 66 51 57 64 59 49 Other 7 7 14 9 12 15 10 10 Total 230 236 248 222 253 230 241 239 (Academic year of graduation)





· "In employment" includes employment at a company or as a teacher or civil servant, or medical resident, or other employment.

· "Other" includes those preparing for national exams and those not yet in employment, etc.

*Source: Kyushu University Information

Enrollment Graduate Degrees Conferred

Overview and Comparisons with Other Universities

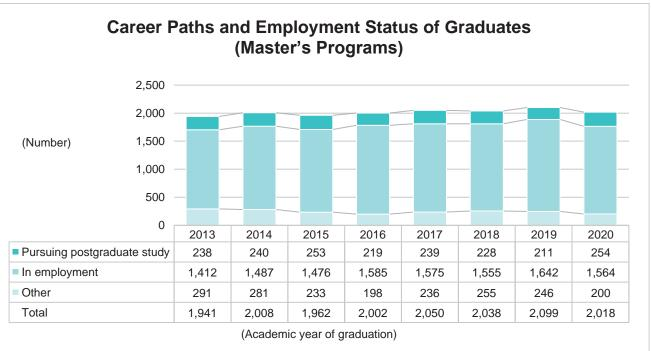
Number of Faculty and Staff Members

Number of Students

Admissions

7-2. Career Paths and Employment Status of Graduates (Master's Programs)7-2-1. Career Paths and Employment Status of Graduates (Master's Programs: Overall)

Kyushu University

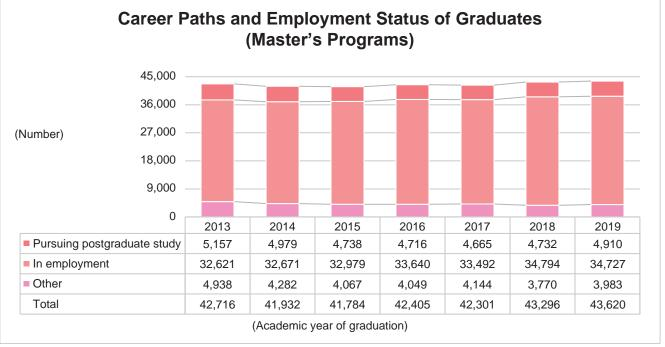


Number of those who have completed Master's Programs includes Professional Degree Programs.

· "In employment" includes employment at a company or as a teacher or civil servant, or other employment.

*Source: Kyushu University Information

Nationwide: National Universities



"Other" includes those who had entered specialised training schools, overseas schools, and those missing and deceased.

*Source: MEXT Basic School Survey Number of Graduates Students in Master's Programs by Status

Admissions

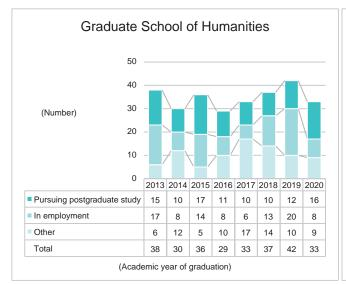
is and Employ

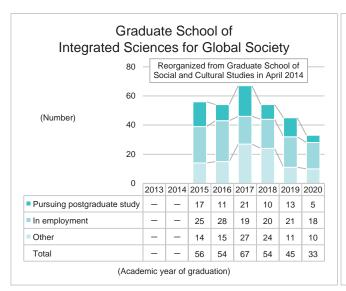
Patl

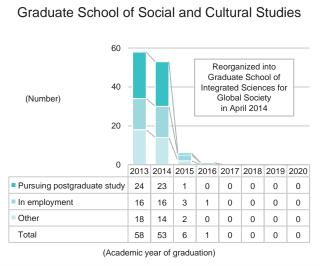
Career

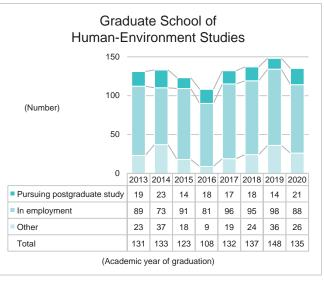
University Hospital

7-2-2. Career Paths and Employment Status of Graduates (Master's Programs: by Department)











· Number of those who have completed Master's Programs includes Professional Degree Programs.

· "In employment" includes employment at a company or as a teacher or civil servant, or other employment.

*Source: Kyushu University Information

Enrollment Graduate Degre Conferred

Overview and Comparisons with Other Universities

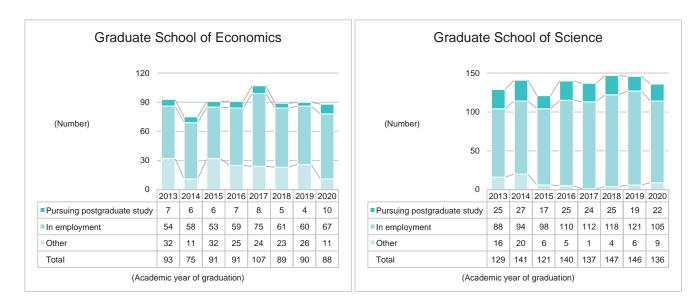
Number of Faculty and Staff Members

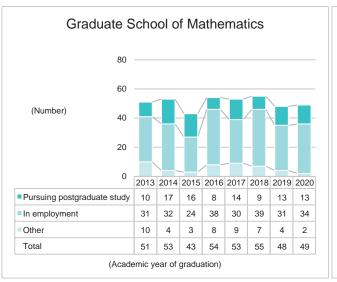
Number of Students

Admissions

Career Paths and Employment Status

7-2-2. Career Paths and Employment Status of Graduates (Master's Programs: by Department) (Continued)





Graduate School of Medical Sciences

80

60

40

20

0

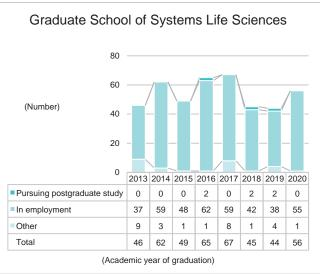
13 17 18 10 10 16 9 7

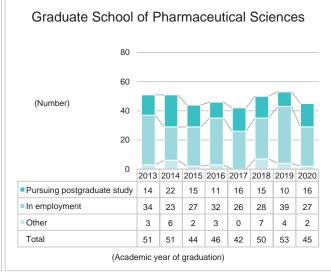
43 43 43 41 53 57 41 56

9 7 9 7 7 3

65 67 70 58 70 76 63 67

(Academic year of graduation)





Number of those who have completed Master's Programs includes Professional Degree Programs.

2013 2014 2015 2016 2017 2018 2019 2020

• "In employment" includes employment at a company or as a teacher or civil servant, or other employment.

4

13

*Source: Kyushu University Information

Admissions

Status

is and Employment

Path

Career

University Hospital

(Number)

In employment

Other

Total

Pursuing postgraduate study

Industry-University-Government Collaboration 60



Overview and Comparisons with Other Universities

Number of Faculty and Staff Members

Number of Students

Admissions

Enrollment

Graduate Degrees Conferred

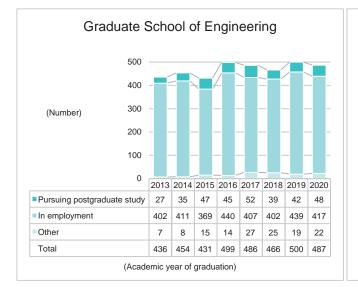
Career Paths and Employment Status

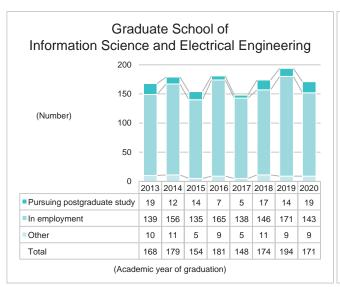
Success in Qualification Examinations

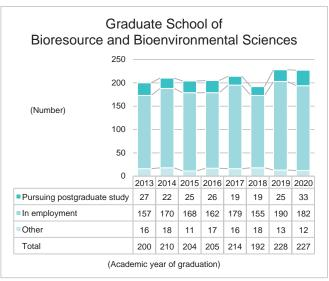
Research

International

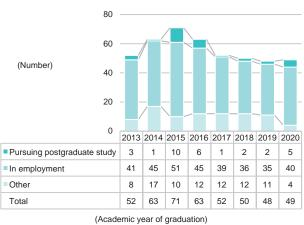
7-2-2. Career Paths and Employment Status of Graduates (Master's Programs: by Department) (Continued)







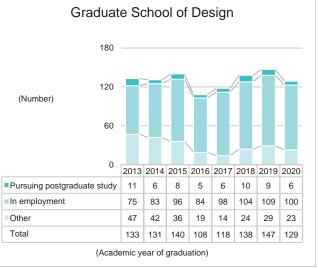
Graduate School of Integrated Frontier Sciences

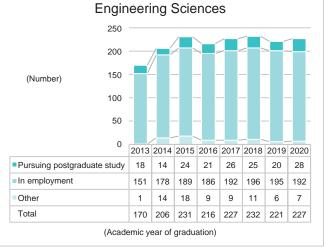


· Number of those who have completed Master's Programs includes Professional Degree Programs.

. "In employment" includes employment at a company or as a teacher or civil servant, or other employment.

*Source: Kyushu University Information





Interdisciplinary Graduate School of

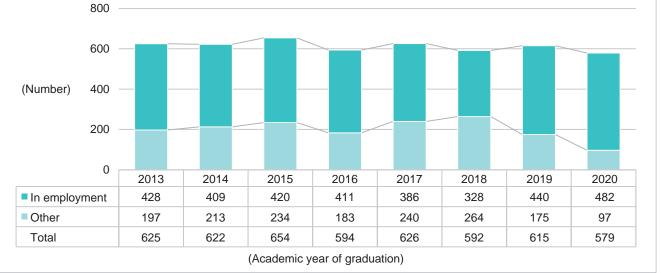


7-3. Career Paths and Employment Status of Graduates and Those whose Program Completed with Expulsion (Doctoral Programs)

7-3-1. Career Paths and Employment Status of Graduates and Those whose Program Completed with Expulsion (Doctoral Programs: Overall)

Kyushu University



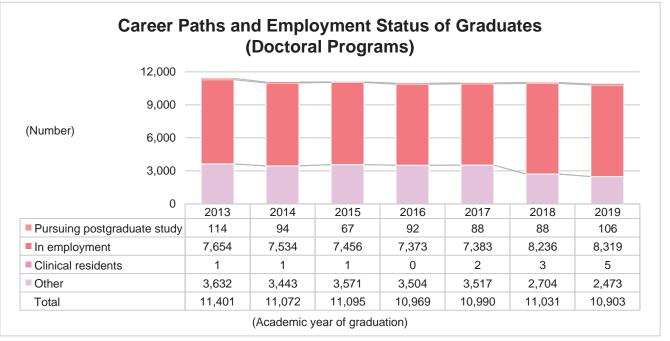


• "In employment" includes employment at a company or as a teacher or civil servant, or other employment.

• "Other" includes those preparing for national exams and those not yet in employment, etc.

*Source: Kyushu University Information

Nationwide: National Universities



"Clinical Residents" include incoming students.

· "Other" includes those who had entered specialised training schools, overseas schools, and those missing and deceased.

*Source: MEXT Basic School Survey Number of Doctoral Graduates by Status

Admissions

Paths and Employm

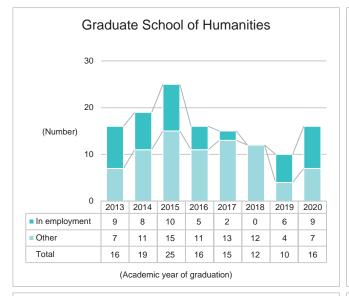
Career

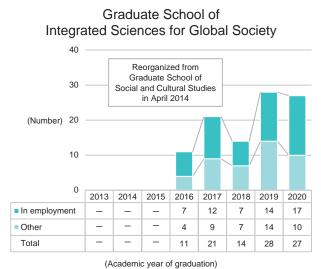
International

Income and Expenditure

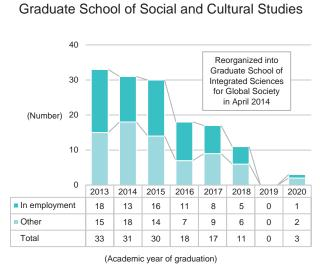
Selection of Research Education Programs

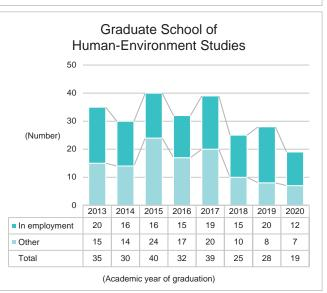
7-3-2. Career Paths and Employment Status of Graduates and Those whose Program Completed with Expulsion (Doctoral Programs: by Department)

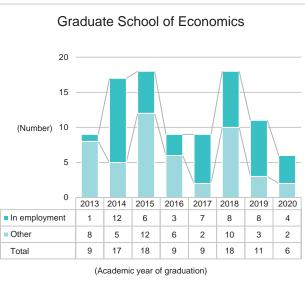




Graduate School of Law 15 10 (Number) 5 0 2013 2014 2015 2016 2017 2018 2019 2020 In employment 5 2 3 5 3 3 3 3 Other 2 4 2 3 1 1 1 0 7 Total 3 4 7 5 4 3 8 (Academic year of graduation)







• "In employment" includes employment at a company or as a teacher or civil servant, or other employment.

· "Other" includes those preparing for national exams and those not yet in employment, etc.

*Source: Kyushu University Information

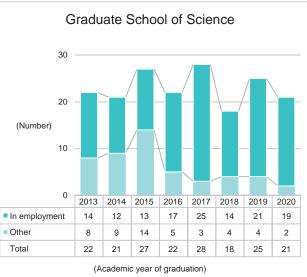
Overview and Comparisons Number of Faculty with Other Universities and Staff Members

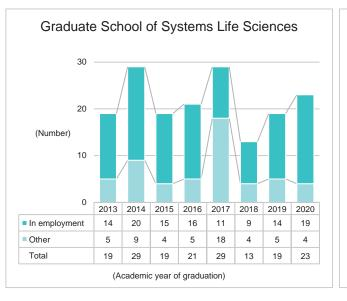
ulty Number of Students

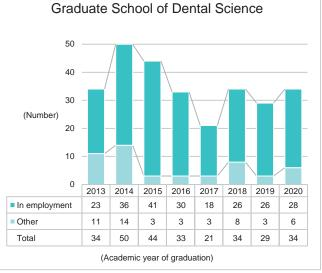
Career Paths and Employment Status

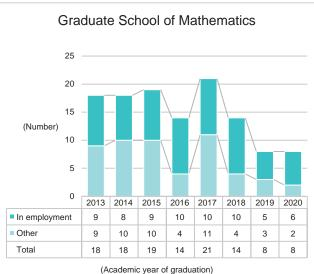
Selection of Research Education Programs

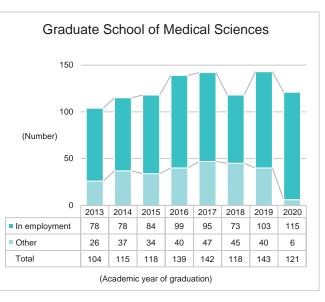
7-3-2. Career Paths and Employment Status of Graduates and Those whose Program Completed with Expulsion (Doctoral Programs: by Department) (Continued)

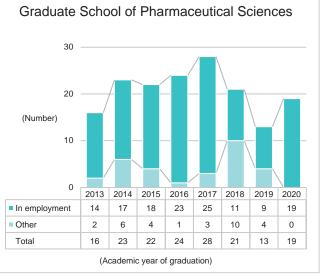












· "In employment" includes employment at a company or as a teacher or civil servant, or other employment.

· "Other" includes those preparing for national exams and those not yet in employment, etc.

*Source: Kyushu University Information

Number of Students Number of Faculty Overview and Comparisons with Other Universities

Admissions

Status

is and

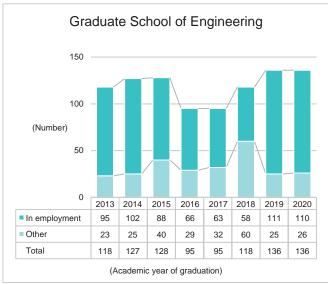
Path

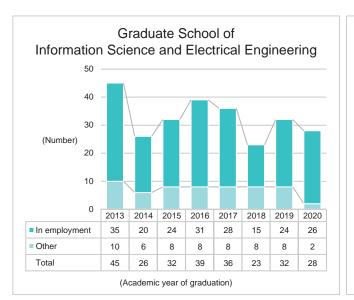
Career

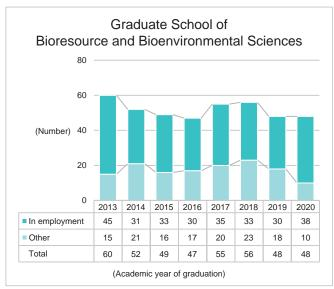
Industry-University-Government Collaboration

University Hospital

7-3-2. Career Paths and Employment Status of Graduates and Those whose Program Completed with Expulsion (Doctoral Programs: by Department) (Continued)







Graduate School of Design 40 30 (Number) 20



Interdisciplinary Graduate School of **Engineering Sciences** 60 40 (Number) 20 0 2013 2014 2015 2016 2017 2018 2019 2020

> 47 (Academic year of graduation)

14

In employment

Other

Total

31

22

53

19 33

9

28

Graduate School of Integrated Frontier Sciences

23

14

37

18

14

32

24

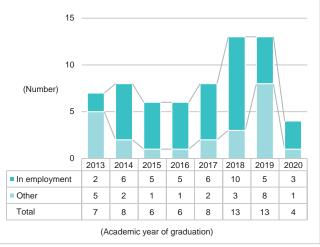
19

43

33

14

47



· "In employment" includes employment at a company or as a teacher or civil servant, or other employment.

· "Other" includes those preparing for national exams and those not yet in employment, etc.

*Source: Kyushu University Information

41

5

46



Overview and Comparisons with Other Universities

Number of Faculty and Staff Members

Number of Students

Admissions

Enrollment

Graduate Degrees Conferred