# 8. Success in Qualification Examinations

## 8-1. Pass Rates in the Bar Examination



Pass Rates in the Bar Examination

· Figures in parentheses indicate the following: (Kyushu University's Ranking/Total number)

\*Source: MOJ website, Results of the Bar Examination Number of entrants passing the bar examination by law school, etc.

Admissions

Examinations

#### 8-1. Pass Rates in the Bar Examination (Continued)

◆ Top 20 Universities by Number Passing ◆

FY 20 <sup>-</sup>	14	FY 201	15	FY 201	6	FY 201	17	FY 201	18	FY 201	19	FY 202	20	FY 202	21
University	Number of Successful Candidates (Rank)														
Waseda University	172(1)	Chuo University	170(1)	Keio University	155(1)	Keio University	144(1)	Kyoto University	128(1)	Keio University	152(1)	The University of Tokyo	126(1)	Keio University	125(1)
Chuo University	164(2)	Keio University	158(2)	Waseda University	152(2)	The University of Tokyo	134(2)	The University of Tokyo	121(2)	The University of Tokyo	134(2)	Keio University	125(2)	Waseda University	115(2)
The University of Tokyo	158(3)	The University of Tokyo	149(3)	The University of Tokyo	137(3)	Chuo University	119(3)	Keio University	118(3)	Kyoto University	126(3)	Kyoto University	107(3)	Kyoto University	114(3)
Keio University	150(4)	Waseda University	145(4)	Chuo University	136(4)	Kyoto University	111(4)	Waseda University	110(4)	Chuo University	109(4)	Chuo University	85(4)	The University of Tokyo	96(4)
Kyoto University	130(5)	Kyoto University	128(5)	Kyoto University	105(5)	Waseda University	102(5)	Chuo University	101(5)	Waseda University	106(5)	Hitotsubashi University	84(5)	Chuo University	83(5)
Hitotsubashi University	64(6)	Hitotsubashi University	79(6)	Hitotsubashi University	63(6)	Osaka University	66(6)	Hitotsubashi University	72(6)	Hitotsubashi University	67(6)	Waseda University	75(6)	Hitotsubashi University	64(6)
Meiji University	63(7)	Kobe University	72(7)	Osaka University	42(7)	Hitotsubashi University	60(7)	Kobe University	51(7)	Osaka University	46(7)	Kobe University	62(7)	Kobe University	47(7)
Osaka University	55(8)	Meiji University	53(8)	Kobe University	41(8)	Kobe University	55(8)	Osaka University	50(8)	Kobe University	44(8)	Osaka University	34(8)	Osaka University	47(7)
Kobe University	44(9)	Osaka University	48(9)	Kyushu University	36(9)	Tokyo Metropolitan University	31(9)	Kyushu University	29(9)	Meiji University	26(9)	Meiji University	30(9)	Doshisha University	39(9)
Tohoku University	42(10)	Hokkaido University	42(10)	Meiji University	36(9)	Meiji University	30(10)	Nagoya University	29(9)	Nagoya University	25(10)	Doshisha University	28(10)	Nagoya University	25(10)
Hokkaido University	41(11)	Kyushu University	40(11)	Nagoya University	34(11)	Hokkaido University	29(11)	Meiji University	25(11)	Hokkaido University	25(10)	Tohoku University	26(11)	Tokyo Metropolitan University	24(11)
Kyushu University	37(12)	Nagoya University	37(12)	Hokkaido University	30(12)	Nagoya University	28(12)	Doshisha University	24(12)	Ritsumeikan University	24(12)	Nagoya University	23(12)	Meiji University	22(12)
Ritsumeikan University	33(13)	Tohoku University	35(13)	Ritsumeikan University	29(13)	Ritsumeikan University	21(13)	Tokyo Metropolitan University	23(13)	Tokyo Metropolitan University	22(13)	Kyushu University	21(13)	Tohoku University	20(13)
Sophia University	31(14)	Doshisha University	33(14)	Tokyo Metropolitan University	25(14)	Doshisha University	20(14)	Hokkaido University	23(13)	Kyushu University	20(14)	Nihon University	21(13)	The University of Tsukuba	19(14)
Nagoya University	30(15)	Sophia University	29(15)	Tohoku University	23(15)	Tohoku University	18(15)	Sophia University	18(15)	Tohoku University	20(14)	Tokyo Metropolitan University	20(15)	Kyushu University	17(15)
Chiba University	26(16)	Hosei University	29(15)	Sophia University	19(16)	Kwansei Gakuin University	18(15)	Hosei University	17(16)	The University of Tsukuba	18(16)	Hokkaido University	19(16)	Hokkaido University	17(15)
Doshisha University	26(16)	Ritsumeikan University	27(17)	Chiba University	17(17)	Kyushu University	17(17)	Gakushuin University	16(17)	Soka University	16(17)	Soka University	16(17)	Nihon University	17(15)
Tokyo Metropolitan University	22(18)	Tokyo Metropolitan University	26(18)	Doshisha University	17(17)	Sophia University	16(18)	Tohoku University	15(18)	Hiroshima University	14(18)	The University of Tsukuba	15(18)	Okayama University	16(18)
Nihon University	22(18)	Osaka City University	22(19)	Kansai University	15(19)	Soka University	13(19)	Ritsumeikan University	15(18)	Nihon University	14(18)	Osaka City University	12(19)	Ritsumeikan University	15(19)
Hosei University	21(20)	Kansai University	22(19)	Kwansei Gakuin University	15(19)	Osaka City University	13(19)	Soka University	13(20)	Chiba University	12(20)	Kwansei Gakuin University	10(20)	Soka University	12(20)
				Hiroshima University	15(19)					Kwansei Gakuin University	12(20)	Kansai University	10(20)		
				Hosei University	15(19)					Kansai University	12(20)			-	

#### ♦ Top 20 Universities by Pass Rate ◆

FY 2	014	FY 20	015	FY 20	016	FY 2	017	FY 2	018	FY 2	019	FY 2	020	FY 2021	
University	Pass Rates (Rank)	University	Pass Rates (Rank)	University	Pass Rates (Rank)										
Kyoto University	53.06%(1)	Hitotsubashi University	55.63%(1)	Hitotsubashi University	49.61%(1)	Kyoto University	50.00%(1)	Tohoku Gakuin University	60.00%(1)	Kyoto University	62.69%(1)	Aichi University	77.78%(1)	Aichi University	66.67%(1)
The University of Tokyo	51.97%(2)	Kyoto University	53.33%(2)	The University of Tokyo	48.07%(2)	Hitotsubashi University	49.59%(2)	Hitotsubashi University	59.50%(2)	Hitotsubashi University	59.82%(2)	Hitotsubashi University	70.59%(2)	Kyoto University	61.62%(2)
Hitotsubashi University	47.06%(3)	The University of Tokyo	48.85%(3)	Kyoto University	47.30%(3)	The University of Tokyo	49.45%(3)	Kyoto University	59.26%(3)	The University of Tokyo	56.30%(3)	The University of Tokyo	59.43%(3)	Hitotsubashi University	58.18%(3)
Keio University	44.64%(4)	Kobe University	48.32%(4)	Keio University	44.29%(4)	Keio University	45.43%(4)	The University of Tokyo	48.02%(4)	Keio University	50.67%(4)	Kyoto University	57.84%(4)	Keio University	55.07%(4)
Osaka University	40.15%(5)	Keio University	45.53%(5)	Waseda University	35.85%(5)	Osaka University	40.74%(5)	Kobe University	39.53%(5)	Aichi Gakuin University	42.86%(5)	Tohoku University	53.06%(5)	Tohoku University	51.28%(5)
Waseda University	35.17%(6)	Aichi University	36.36%(6)	Kobe University	32.28%(6)	Kobe University	38.73%(6)	Keio University	39.20%(6)	Waseda University	42.06%(6)	Kagoshima University	50.00%(6)	Toyo University	50.00%(6)
Chuo University	34.53%(7)	Chuo University	35.79%(7)	Chuo University	29.44%(7)	Aichi University	30.77%(7)	Osaka University	37.59%(7)	Osaka University	41.07%(7)	Keio University	49.80%(7)	Yamanashi Gakuin University	50.00%(6)
Chiba University	30.95%(8)	Waseda University	30.79%(8)	Kyushu University	28.80%(8)	Waseda University	29.39%(8)	Waseda University	36.54%(8)	Tohoku University	38.46%(8)	Kobe University	49.21%(8)	Waseda University	49.78%(8)
Kobe University	30.77%(9)	Osaka University	29.09%(9)	Osaka University	26.75%(9)	Tokyo Metropolitan University	26.96%(9)	Kyushu University	33.33%(9)	Nagoya University	37.31%(9)	Kyushu University	46.67%(9)	Okayama University	48.48%(9)
Tohoku University	26.42%(10)	Hokkaido University	28.57%(10)	Aichi University	26.67%(10)	Chuo University	26.15%(10)	Nagoya University	30.53%(10)	Hiroshima University	35.90%(10)	Nagoya University	40.35%(10)	The University of Tokyo	48.24%(10)
Aichi University	25.93%(11)	Kyushu University	26.14%(11)	Nagoya University	25.00%(11)	Tohoku University	26.09%(11)	Hakuoh University	28.57%(11)	Kyushu University	33.90%(11)	Osaka University	37.78%(11)	Nagoya University	45.45%(11)
Soka University	25.71%(12)	Tohoku University	25.74%(12)	Tohoku University	23.96%(12)	Hokkaido University	24.58%(12)	Tohoku University	27.27%(12)	Kobe University	33.85%(12)	Waseda University	36.06%(12)	Kobe University	41.59%(12)
Hokkaido University	25.47%(13)	Nagoya University	25.00%(13)	Hokkaido University	23.44%(13)	Nagoya University	23.73%(13)	Kagawa University	25.00%(13)	Tokai University	28.57%(13)	Soka University	34.04%(13)	Osaka University	40.87%(13)
Tokyo Metropolitan University	22.92%(14)	Tokyo Metropolitan University	23.01%(14)	Hiroshima University	20.27%(14)	Kagoshima University	20.00%(14)	Hiroshima University	25.00%(13)	Chuo University	28.39%(14)	Chuo University	29.41%(14)	Dokkyo University	40.00%(14)
Kyushu University	22.84%(15)	Kanagawa University	22.86%(15)	Chiba University	19.77%(15)	Kumamoto University	20.00%(14)	Chuo University	23.22%(15)	Soka University	24.62%(15)	Hiroshima Shudo University	28.57%(15)	Doshisha University	35.45%(15)
Nagoya University	22.56%(16)	Osaka City University	18.64%(16)	Tokyo Metropolitan University	19.53%(16)	Kobe Gakuin University	20.00%(14)	Aichi University	23.08%(16)	Hokkaido University	24.04%(16)	The University of Tsukuba	26.79%(16)	Chuo University	31.80%(16)
Sophia University	19.62%(17)	Okayama University	18.46%(17)	Soka University	19.40%(17)	Soka University	19.40%(17)	Shinshu University	22.73%(17)	The University of Tsukuba	23.38%(17)	Okayama University	26.67%(17)	The University of Tsukuba	31.67%(17)
Yokohama National University	19.35%(18)	Kumamoto University	18.42%(18)	Okayama University	18.03%(18)	University of the Ryukyus	19.35%(18)	Tokyo Metropolitan University	22.33%(18)	Tokyo Metropolitan University	22.92%(18)	Nihon University	25.93%(18)	Soka University	30.77%(18)
Okayama University	18.06%(19)	Soka University	17.95%(19)	Shizuoka University	16.67%(19)	Kyushu University	19.32%(19)	Okayama University	21.57%(19)	OMIYA LAW SCHOOL	22.22%(19)	Doshisha University	23.73%(19)	Tokyo Metropolitan University	29.63%(19)
Osaka City University	17.43%(20)	Doshisha University	17.46%(20)	Kobe Gakuin University	15.38%(20)	Kwansei Gakuin University	18.37%(20)	Soka University	21.31%(20)	Kanagawa University	22.22%(19)	Meiji University	23.62%(20)	Kwansei Gakuin University	29.41%(20)
														Kyushu University	29.31%(21)
Average	22.58%	Average	21.57%	Average	20.68%	Average	22.51%	Average	24.75%	Average	29.09%	Average	32.68%	Average	34.62%

• Number of entrants passing the bar examination by law school, etc. (does not include those passing the preparatory examination)

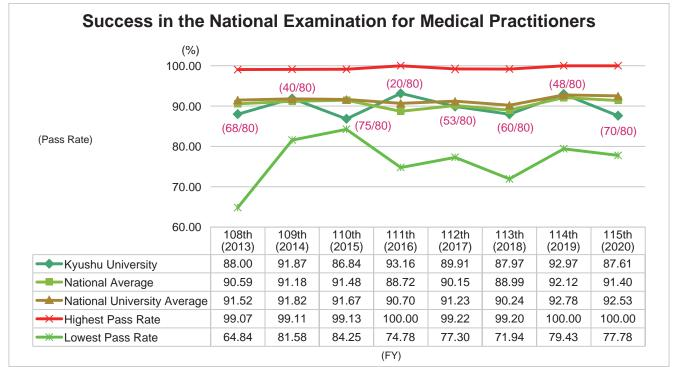
Source: MOJ website, Results of the Bar Examination Number of entrants passing the bar examination by law school, etc.

Admissions Enrollment

Success in Qualification Examinations

## 8-2. Success in Qualification and Employment Examinations

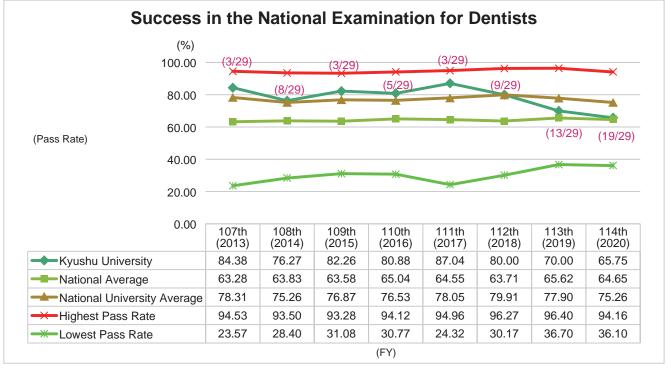
The National Examination for Medical Practitioners (Pass Rates)



Figures show the number of new and previous graduates who passed the examination, divided by the total number who took the examination.
Figures in parentheses indicate the following: (Kyushu University's Ranking/Total number)

\*Source: Tecom (preparatory school for the National Examination for Medical Practitioners) website (https://www2.tecomgroup.jp/igaku/topics/kokushi/115result/)

### The National Examination for Dentists (Pass Rates)



Figures show the number of new and previous graduates who passed the examination, divided by the total number who took the examination.
 Figures in parentheses indicate the following: (Kyushu University's Ranking/Total number)

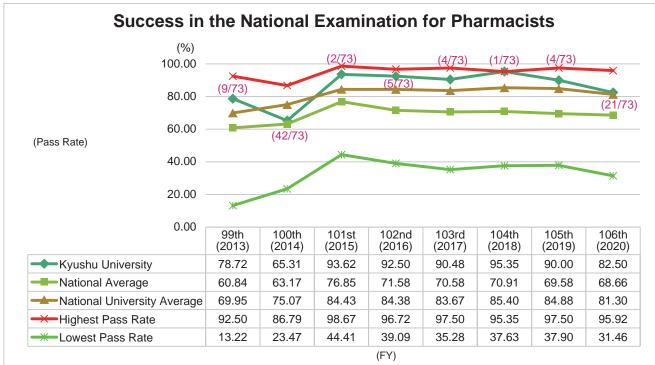
Figures in parentheses indicate the following: (Kyushu University's Ranking/Total number)

\*Source: MHLW website, Status of Success on National Examination for Dentists by School (https://www.mhlw.go.jp/content/10803000/000606931.pdf)

Examinations

in Qualification

Success

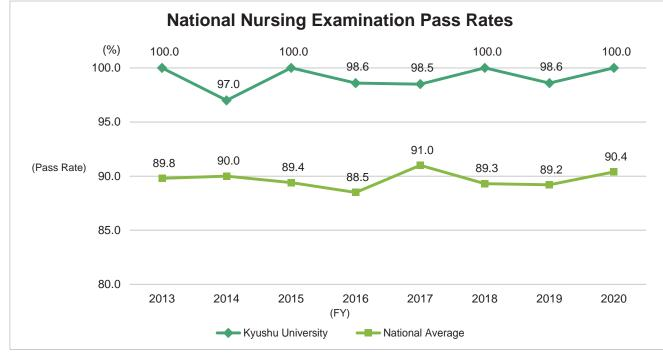


#### The National Examination for Pharmacists (Pass Rates)

Figures show the number of new and previous graduates who passed the examination, divided by the total number who took the examination.
Figures in parentheses indicate the following: (Kyushu University's Ranking/Total number)

\*Source: MHLW website, Status of Success on National Examination for Pharmacists by University (https://www.mhlw.go.jp/content/11121000/sankou3.pdf)

### National Nursing Examination (Pass Rates)



• Figures for Kyushu University's pass rate show the number of only new graduates who passed the examination, divided by the total number who took the examination.

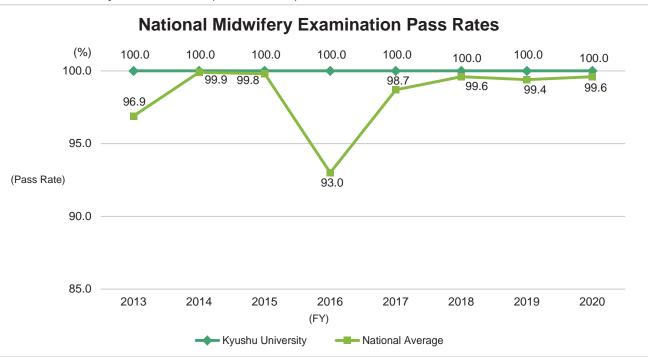
• Figures for the national average show the number of new and previous graduates who passed the examination, divided by the total number who took the examination.

\*Source: Kango Iryo Shingaku Net (http://www.ishin.jp/support/kokka/)

Admissions

Success in Qualification Examinations

### 8-2. Success in Qualification and Employment Examinations (Continued)



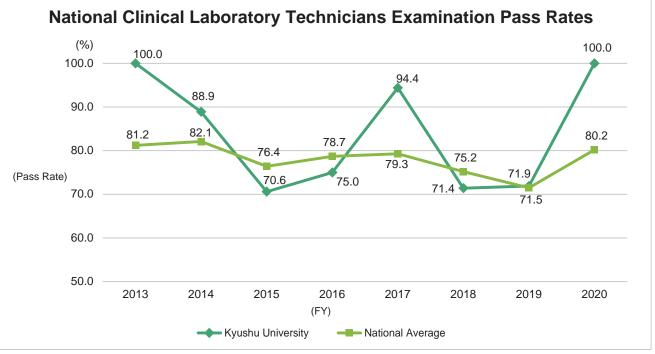
National Midwifery Examination (Pass Rates)

• Figures for Kyushu University's pass rate show the number of only new graduates who passed the examination, divided by the total number who took the examination.

• Figures for the national average show the number of new and previous graduates who passed the examination, divided by the total number who took the examination.

\*Source: Kango Iryo Shingaku Net (http://www.ishin.jp/support/kokka/)

#### National Clinical Laboratory Technicians Examination (Pass Rates)



• Figures for Kyushu University's pass rate show the number of only new graduates who passed the examination, divided by the total number who took the examination.

• Figures for the national average show the number of new and previous graduates who passed the examination, divided by the total number who took the examination.

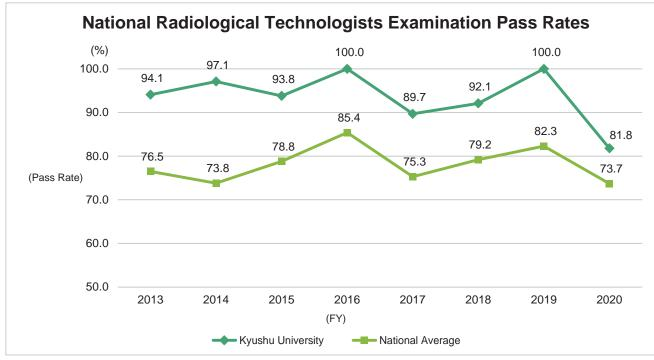
\*Source: Kango Iryo Shingaku Net (http://www.ishin.jp/support/kokka/)

Overview and Comparisons with Other Universities

Career Paths and Employment Status Examinations

Success in Qualification

University Hospital



National Radiological Technologists Examination (Pass Rates)

• Figures for Kyushu University's pass rate show the number of only new graduates who passed the examination, divided by the total number who took the examination.

• Figures for the national average show the number of new and previous graduates who passed the examination, divided by the total number who took the examination.

\*Source: Kango Iryo Shingaku Net (http://www.ishin.jp/support/kokka/)

#### National Examination for Clinical Psychologists (Final Pass Rates)

## National Examination for Clinical Psychologists Final Pass Rates

	(%) 100	100	100	88	100	100	100	100	100
	75		88		95		87	93	
(Final Pass Rate)	50								
	25			50					
	0				I		1	1	0
	-	2013 (2012-7th graduating cohort)	2014 (2013-8th graduating cohort)	2015 (2014-9th graduating cohort)			2018 (2017-12th graduating cohort)	2019 (2018-13th graduating cohort)	
Department of Clinical Psycholog (Professional Graduate School) I		100	88	88	95	100	87	93	100
Number of examinees		25	26	25	20	20	30	27	24
Number of students who passed		25	23	22	19	20	26	25	24
Department of Clinical Psychology Studies (Supervisory Training an Course in Clinical Psychology) P	d Research	100	100	50	100	100	100	100	0
Number of examinees		3	1	2	5	2	4	7	1
Number of students who passed		3	1	1	5	2	4	7	0

\*Source: Graduate School of Human-Environment Studies, Kyushu University Department of Clinical Psychology Practice/Department of Clinical Psychology and Community Studies, Supervisory Training and Research Course in Clinical Psychology (http://www.hes.kyushu-u.ac.jp/~ccphd/graduate/index.php/career/) Success in Qualification Examinations

Selection of Research/ Education Programs

### 8-2. Success in Qualification and Employment Examinations (Continued)

Success in Civil Service Examinations
 National Public Servant (Regular Position)

Rank	University	Number
1	The University of Tokyo	249
2	Kyoto University	131
3	Waseda University	90
4	Hokkaido University	69
5	Tohoku University	65
6	Chuo University	60
7	Ritsumeikan University	59
8	Okayama University	56
9	Tokyo Institute of Technology	51
9	Nagoya University	51
11	Tokyo University of Science	50
12	Keio University	48
13	Kyushu University	47
		(2020)

#### Professional Staff of the Ministry of Foreign Affairs

	T	1
Rank	University	Number
1	Tokyo University of Foreign Studies	12
2	Osaka University	8
3	The University of Tokyo	7
4	Kobe City University of Foreign Studies	3
4	Chuo University	3
6	Hokkaido University	2
6	Aoyama Gakuin University	2
8	Kyushu University	1
	:	
	Same rank as 10 other universities	
		(2020)

• Figures for those expected to enroll in ministries as National Public Servants (Regular Position) or Professional Staff of the Ministry of Foreign Affairs are based on surveys conducted by the relevant ministries and the university.

#### National Examination Passes

#### **Professional Engineer**

Rank	University	Number
1	Kyoto University	108
2	Hokkaido University	99
3	Nihon University	86
4	The University of Tokyo	83
5	Kyushu University	76
6	Tohoku University	74
6	Waseda University	74
8	Osaka University	65
9	Tokyo Institute of Technology	64
10	Tokyo University of Science	61
	1	(2020)

#### **First-class Qualified Architect**

Rank	University	Number
1	Nihon University	162
2	Tokyo University of Science	141
3	Shibaura Institute of Technology	119
4	Waseda University	88
5	Kindai University	70
6	Hosei University	69
7	Kyushu University	67
7	Kogakuin University	67
9	Nagoya Institute of Technology	65
10	Chiba University	62
		(2020)

· Figures for professional engineers are based on data from the Institution of Professional Engineers, Japan.

• The first-class qualified architect examination is conducted by the Japan Architectural Education and Information Center.

\*Source: Asahi Shimbun Publications, 2022 University Rankings

Success in Qualification Examinations

University Hospital

Income and Expenditure

Selection of Research Education Programs