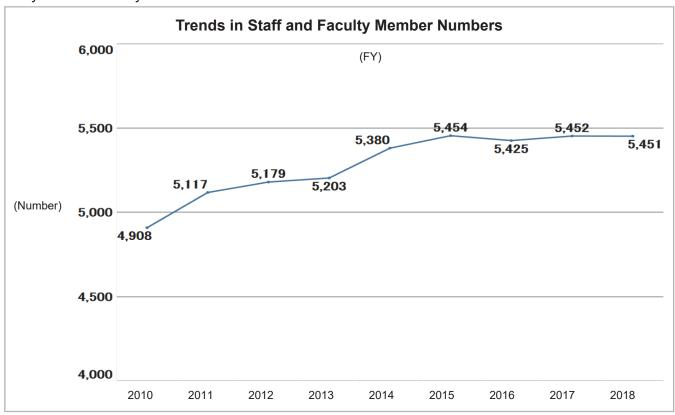
2. Number of Staff and Faculty Members, etc. (as of May 1 each year)

2-1. Number of Staff and Faculty Members

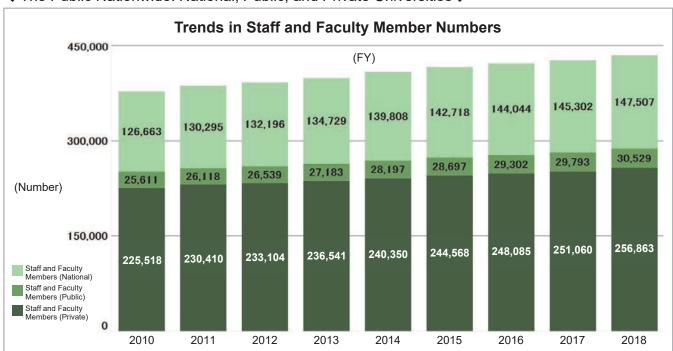
For Kyushu University the number of staff and faculty members has been trending sideways in recent years. But, the public nationwide, it has been on a rising trend every year.

◆Kyushu University◆



^{*}Sources: MEXT, *Basic School Survey* Status of Students, Staff, and Faculty Members

◆The Public Nationwide: National, Public, and Private Universities◆



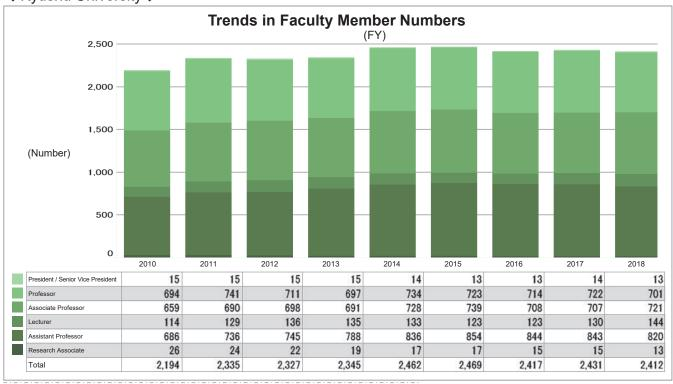
Source: MEXT, Basic School Survey Universities and Graduate Schools: Number of Faculty Members by Position, Number of Staff Members by Duties

2-2. Number of Faculty Members

2-2-1. Number of Faculty Members (Overall)

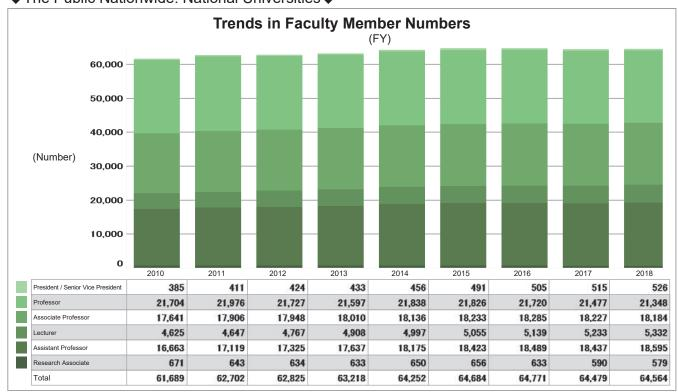
While no major changes can be seen within each position, on a public nationwide basis the number of faculty members is moving sideways.

◆Kyushu University◆



^{*}Sources: MEXT, Basic School Survey Status of Students, Staff, and Faculty Members

◆The Public Nationwide: National Universities◆



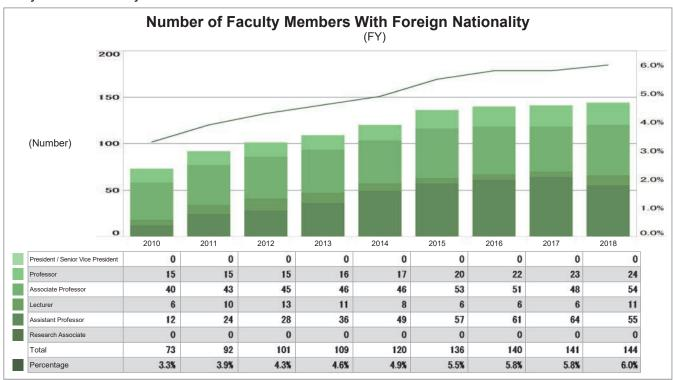
^{*}Source: MEXT, Basic School Survey Universities and Graduate Schools: Number of Faculty Members by Position

2-2-2. Number of Faculty Members With Foreign Nationality

*Included in 2-2-1. Number of Faculty Members

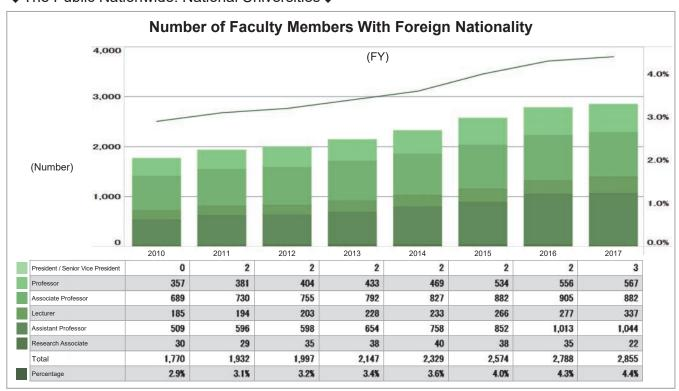
As with the public nationwide trend, the number of faculty members with foreign nationality has been growing every year.

◆Kyushu University◆



*Sources: MEXT, Basic School Survey Status of Students, Staff, and Faculty Members

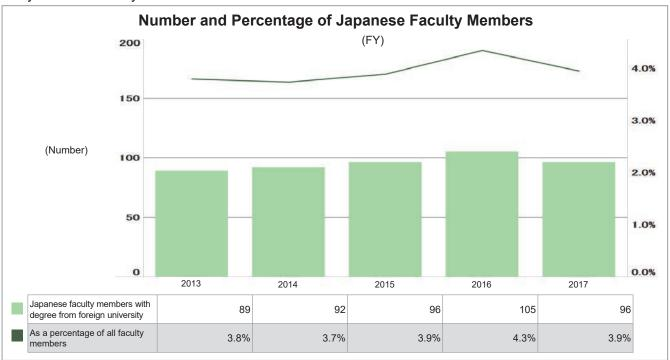
◆The Public Nationwide: National Universities◆



*Source: NEXT, Basic School Survey Universities and Graduate Schools: Number of International Faculty Members by Position

[Reference] Number of Japanese Faculty Members With Degree from Foreign University

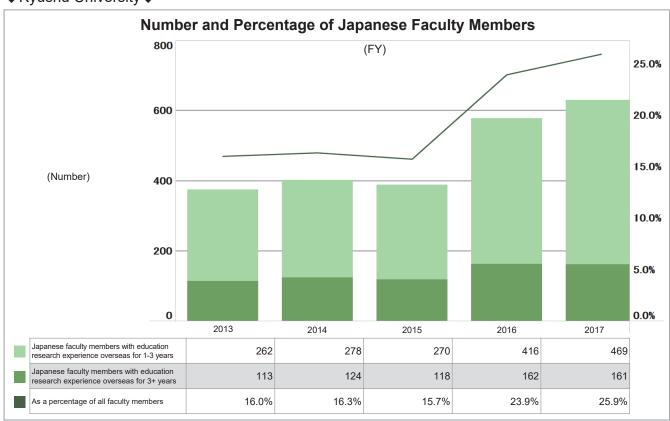
◆Kyushu University◆



Source: Japan Society for the Promotion of Science, "Promotional Program for the Top Global University Project, Medium-Term Evaluation Statement"

[Reference] Number of Japanese Faculty Members With Education Research Experience Overseas

◆Kyushu University◆

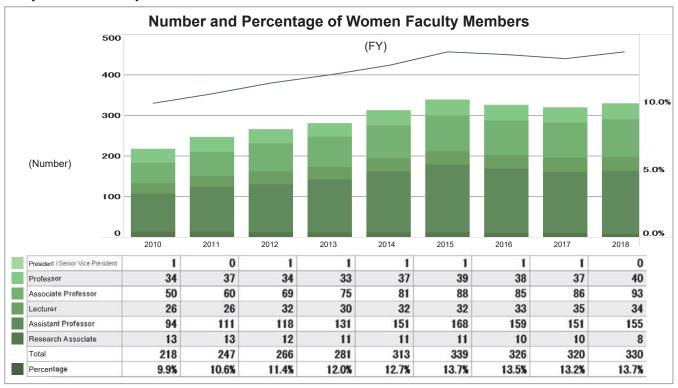


Source: Japan Society for the Promotion of Science, "Promotional Program for the Top Global University Project, Medium-Term Evaluation Statement"

2-2-3. Number of Women Faculty Members * Included in 2-2-1. Number of Faculty Members

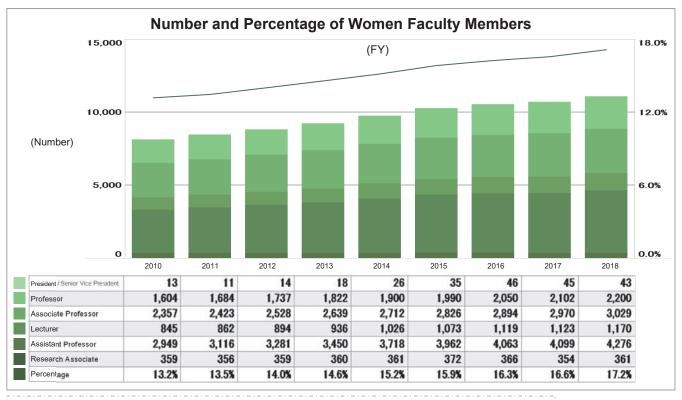
As with the public nationwide trend, the number of women faculty members is trending upwards for all positions.

◆Kyushu University◆



^{*}Sources: MEXT, Basic School Survey Status of Students, Staff, and Faculty Members

◆The Public Nationwide: National Universities ◆

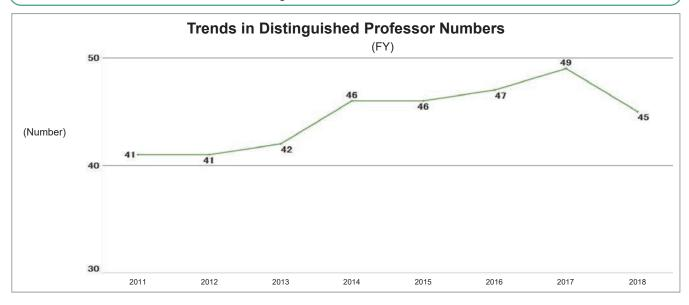


^{*}Source: MEXT, Basic School Survey Universities and Graduate Schools: Number of Faculty Members by Position

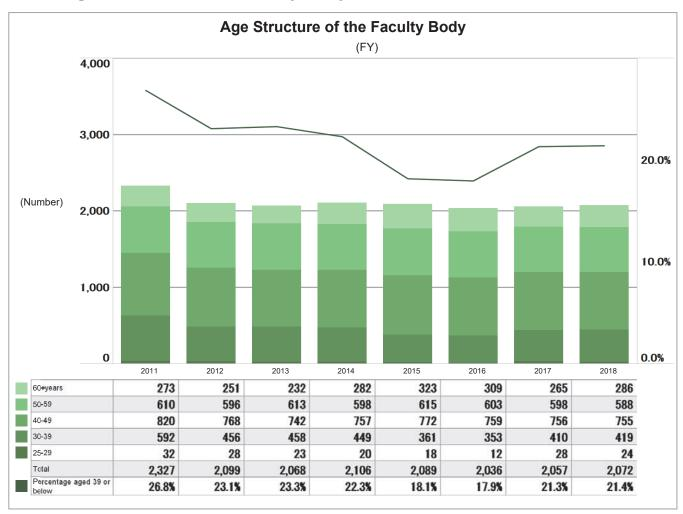
35

2-2-4. Number of Distinguished Professors * Included in 2-2-1. Number of Faculty Members

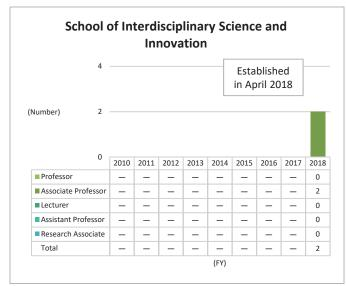
The title of Distinguished Professor is conferred on Kyushu University professors who have demonstrated an exceedingly high level of achievement in their specialist field and play a leading role in the Kyushu University's research strategy. The aim of the system is to encourage, support, and further intensify advanced research activities. This declined in FY2018 due to a large number of retirees.

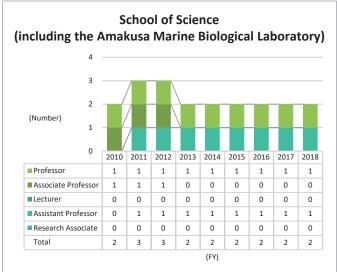


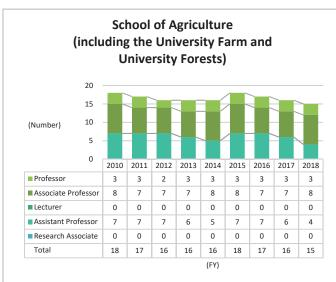
2-2-5. Age Structure of the Faculty Body * Included in 2-2-1. Number of Faculty Members

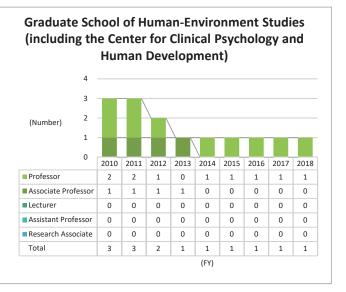


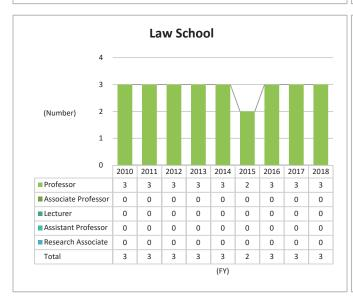
^{*}Source: Kyushu University Information (as of May 1 each year)

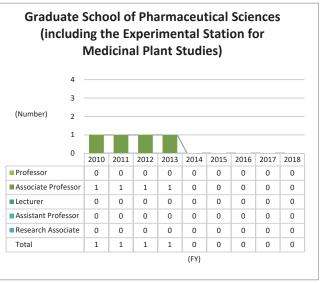




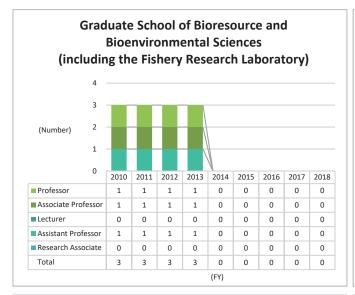


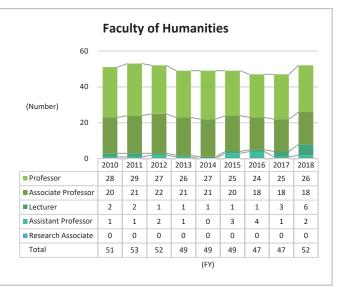


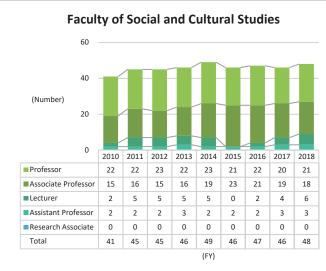


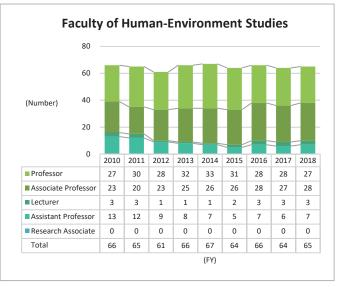


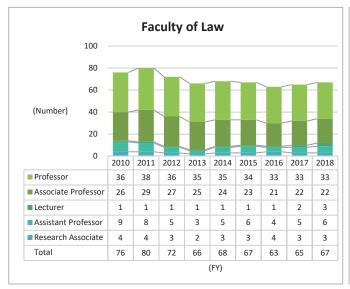
- Figures for FY2010-11 include those on administrative leave. Figures for FY2012 onward exclude those on administrative or child care leave and include staff hired to substitute for those on administrative leave, etc.
- Figures for FY2012 onward include re-employed staff.
- Special Fixed-term Faculty are excluded.
- Some are listed elsewhere rather than in their primary role.
- *Source: Kyushu University Information (as of May 1 each year)

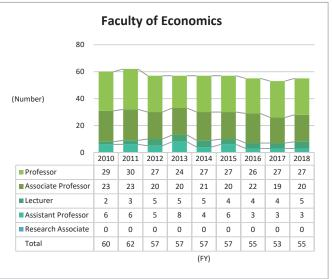




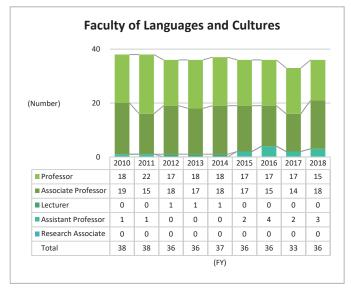


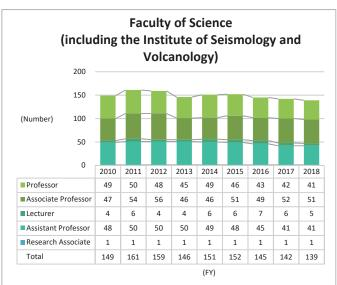


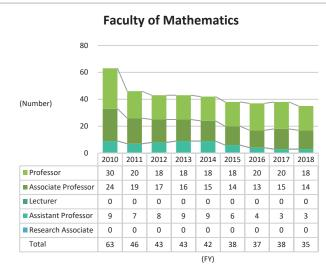


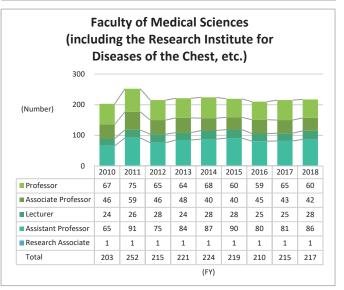


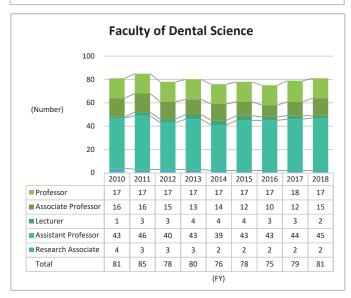
- Figures for FY2010-11 include those on administrative leave. Figures for FY2012 onward exclude those on administrative or child care leave and include staff hired to substitute for those on administrative leave, etc.
- Figures for FY2012 onward include re-employed staff.
- Special Fixed-term Faculty are excluded.
- Some are listed elsewhere rather than in their primary role.
- *Source: Kyushu University Information (as of May 1 each year)

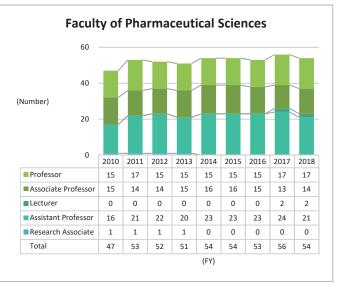




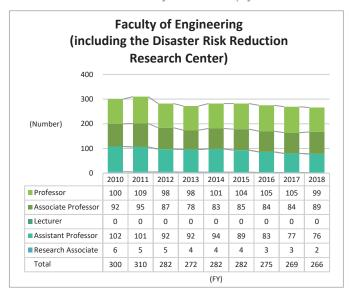


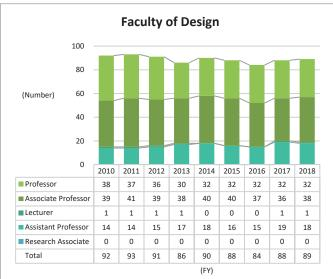


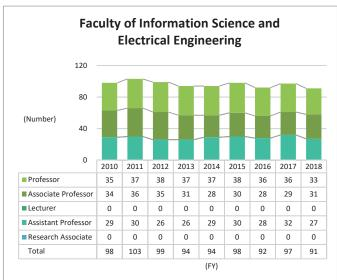


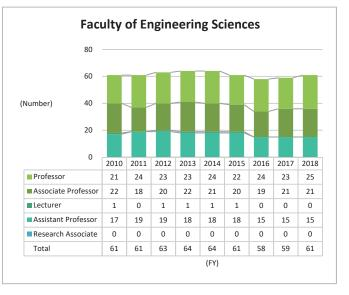


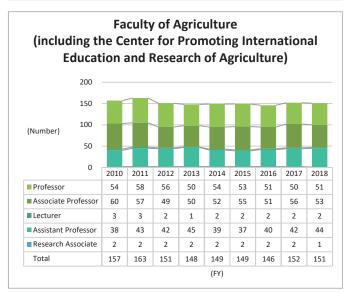
- Figures for FY2010-11 include those on administrative leave. Figures for FY2012 onward exclude those on administrative or child care leave and include staff hired to substitute for those on administrative leave, etc.
- Figures for FY2012 onward include re-employed staff.
- Special Fixed-term Faculty are excluded.
- · Some are listed elsewhere rather than in their primary role.
- *Source: Kyushu University Information (as of May 1 each year)

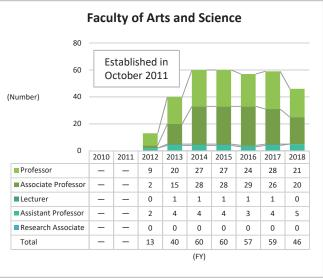




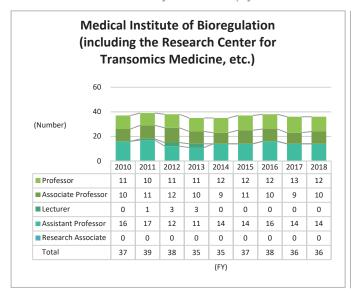


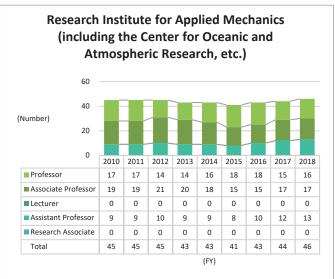


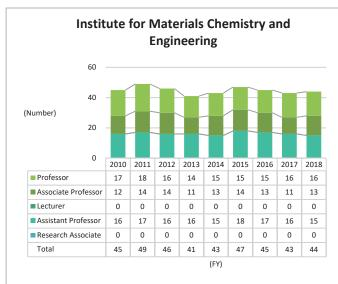


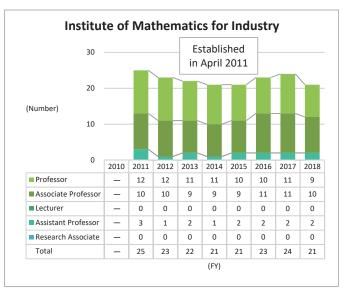


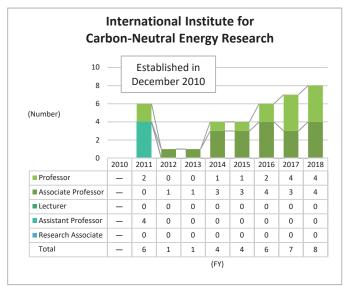
- Figures for FY2010-11 include those on administrative leave. Figures for FY2012 onward exclude those on administrative or child care leave and include staff hired to substitute for those on administrative leave, etc.
- Figures for FY2012 onward include re-employed staff.
- · Special Fixed-term Faculty are excluded.
- Some are listed elsewhere rather than in their primary role.

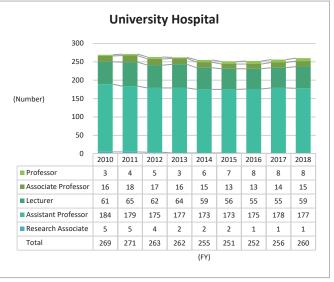




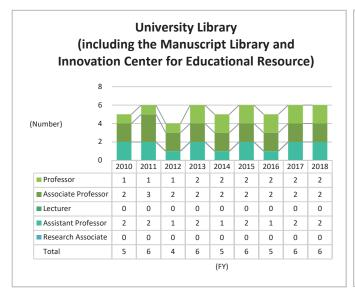


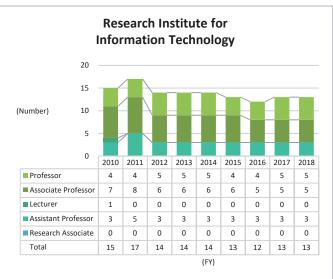


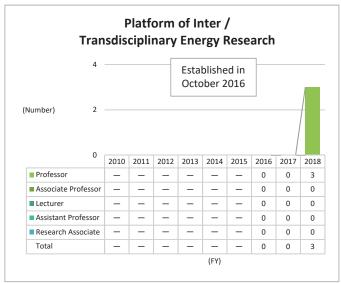


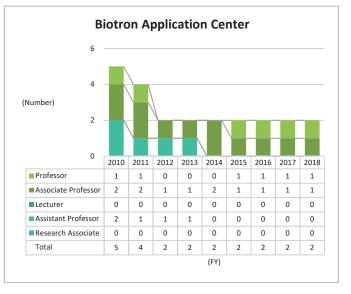


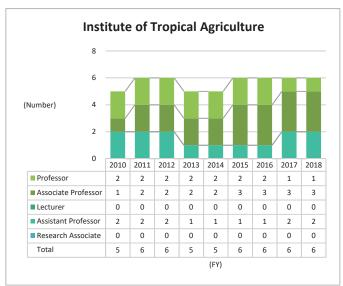
- Figures for FY2010-11 include those on administrative leave. Figures for FY2012 onward exclude those on administrative or child care leave and include staff hired to substitute for those on administrative leave, etc.
- Figures for FY2012 onward include re-employed staff.
- Special Fixed-term Faculty are excluded.
- Some are listed elsewhere rather than in their primary role.

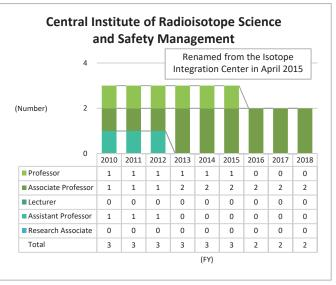




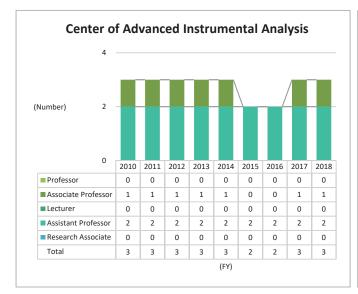


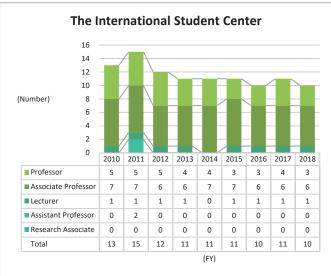


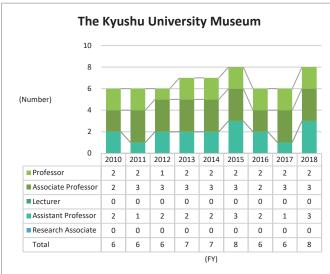


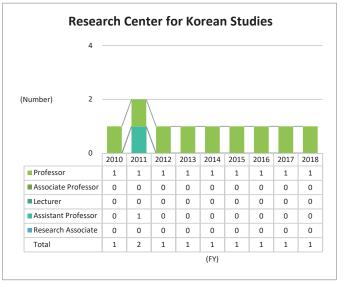


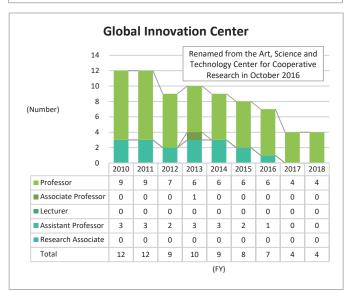
- Figures for FY2010-11 include those on administrative leave. Figures for FY2012 onward exclude those on administrative or child care leave and include staff hired to substitute for those on administrative leave, etc.
- Figures for FY2012 onward include re-employed staff.
- Special Fixed-term Faculty are excluded.
- Some are listed elsewhere rather than in their primary role.

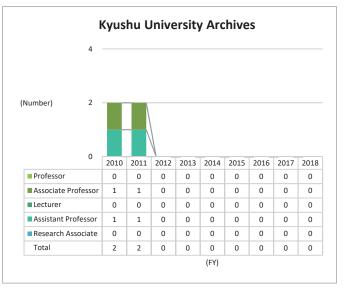




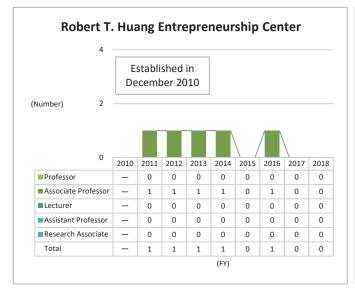




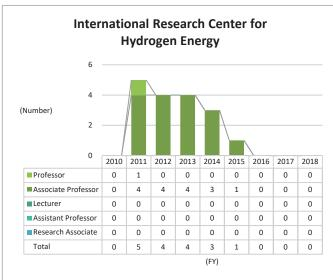


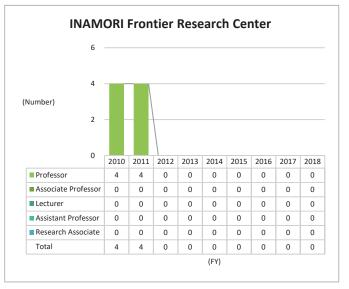


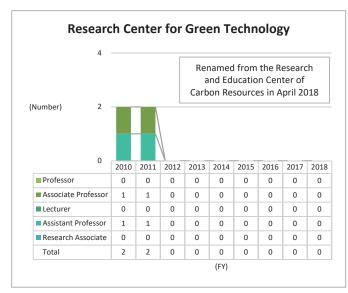
- Figures for FY2010-11 include those on administrative leave. Figures for FY2012 onward exclude those on administrative or child care leave and include staff hired to substitute for those on administrative leave, etc.
- Figures for FY2012 onward include re-employed staff.
- Special Fixed-term Faculty are excluded.
- Some are listed elsewhere rather than in their primary role.

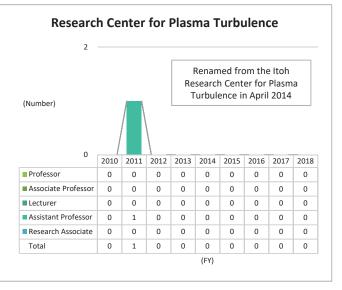


		Α	dmi	ssio	1 Cei	nter				
	3									
(Number)	2									
	1									
	0	2010	2011	2012	2013	2014	2015	2016	2017	2018
■ Professor		2010	2011	2012	2013	2014	2015	2016	2017	2018
Professor Associate Pro	0		-			-			-	2018
	0	0	0	0	0	0	0	0	0	1
■ Associate Pro	0 ofessor	0	0	0	0	0	0	0	0	1
Associate Pro Lecturer	0 ofessor	0 0	0 0	0 0	0 0	0 0	0 0	0 0	0 0	1 1 0

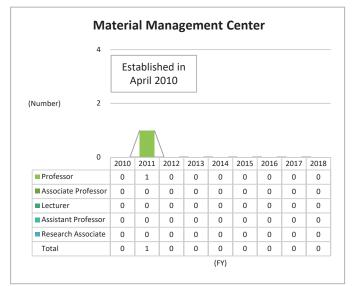


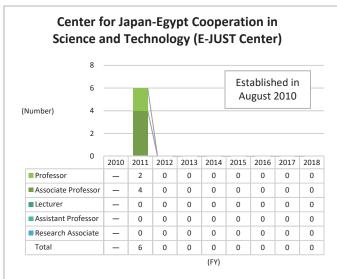


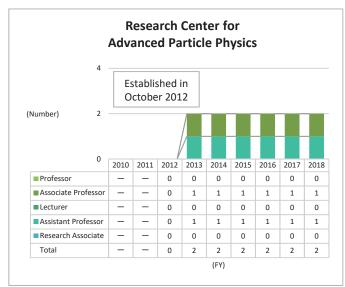


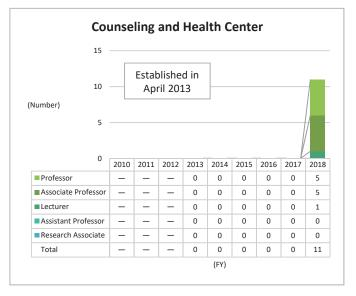


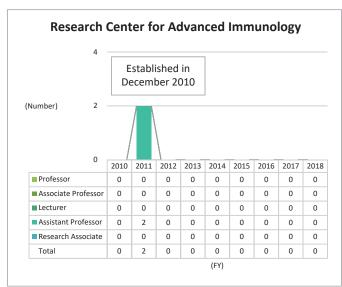
- Figures for FY2010-11 include those on administrative leave. Figures for FY2012 onward exclude those on administrative or child care leave and include staff hired to substitute for those on administrative leave, etc.
- Figures for FY2012 onward include re-employed staff.
- Special Fixed-term Faculty are excluded.
- Some are listed elsewhere rather than in their primary role.

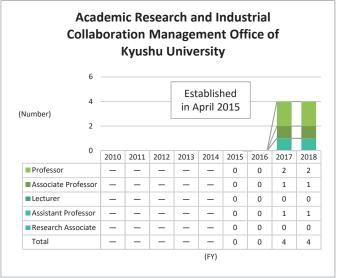







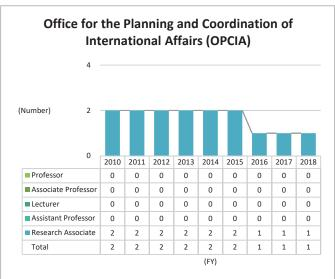


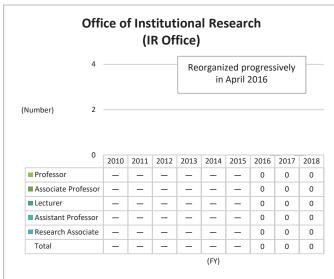


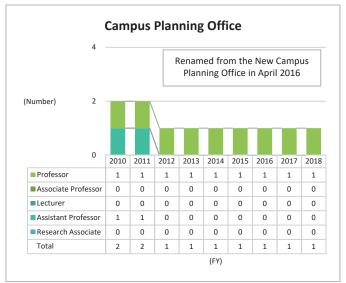


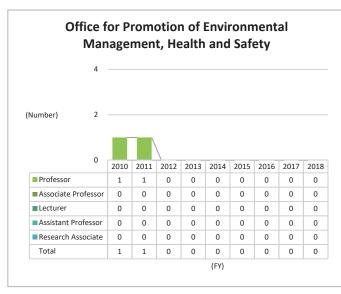
- Figures for FY2010-11 include those on administrative leave. Figures for FY2012 onward exclude those on administrative or child care leave and include staff hired to substitute for those on administrative leave, etc.
- Figures for FY2012 onward include re-employed staff.
- Special Fixed-term Faculty are excluded.
- Some are listed elsewhere rather than in their primary role.

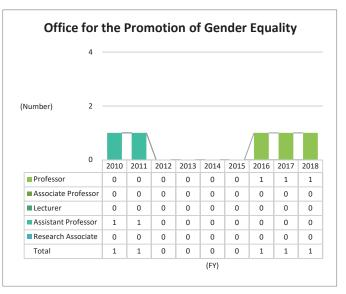












- Figures for FY2010-11 include those on administrative leave. Figures for FY2012 onward exclude those on administrative or child care leave and include staff hired to substitute for those on administrative leave, etc.
- Figures for FY2012 onward include re-employed staff.
- Special Fixed-term Faculty are excluded.

(Number) 2	E		ished I 2011						
			\						
0			\						
	2010	2011	2012	2013	2014	2015	2016	2017	
0 Professor	2010	2011	2012	2013	2014	2015	2016	2017	201
	2010 — —								
Professor	_	1	0	0	0	0	0	0	0
■ Professor ■ Associate Professor	-	1 0	0	0	0	0	0	0	0
■ Professor ■ Associate Professor ■ Lecturer	-	1 0 0	0 0	0 0	0 0	0 0	0 0	0 0	0

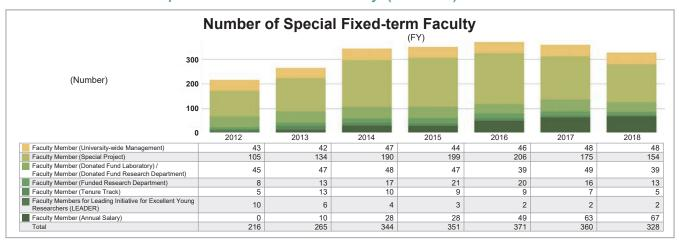
[•] Figures for FY2010-11 include those on administrative leave. Figures for FY2012 onward exclude those on administrative or child care leave and include staff hired to substitute for those on administrative leave, etc.

[•] Figures for FY2012 onward include re-employed staff.

[•] Special Fixed-term Faculty are excluded.

2-3. Number of Special Fixed-term Faculty

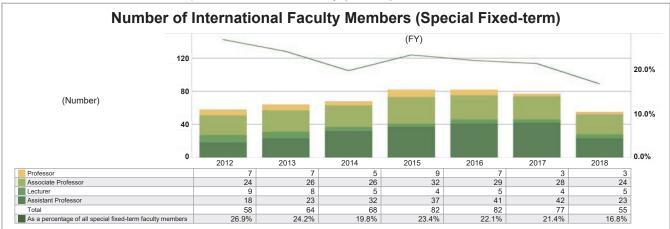
2-3-1. Number of Special Fixed-term Faculty (Overall)



- Figures exclude those on administrative or child care leave and include staff hired to substitute for those on administrative leave, etc.
- · Figures include re-employed staff.

2-3-2. Number of Special Fixed-term Faculty (International Faculty Members)

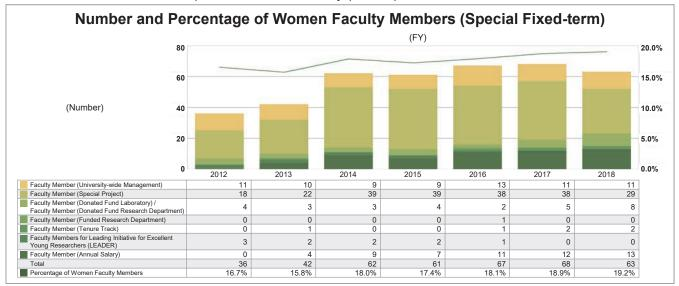
*Included in 2-3-1. Number of Special Fixed-term Faculty (Overall)



- Figures exclude those on administrative or child care leave and include staff hired to substitute for those on administrative leave, etc.
- · Figures include re-employed staff.

2-3-3. Number of Special Fixed-term Faculty (Women Faculty Members)

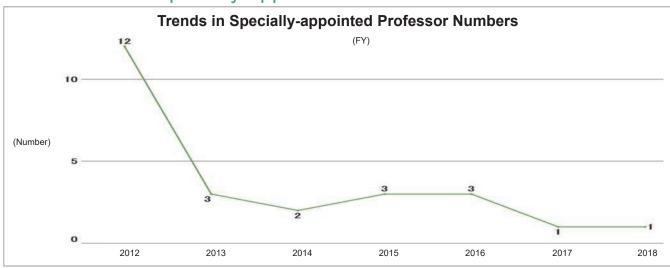
*Included in 2-3-1. Number of Special Fixed-term Faculty (Overall)



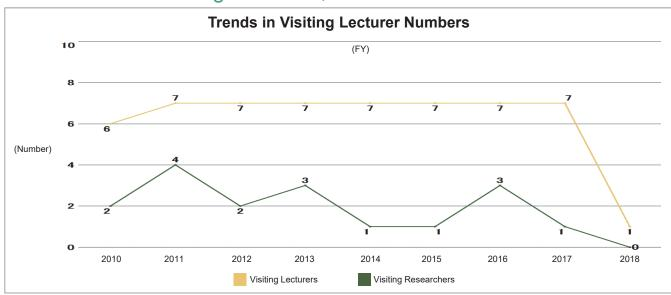
- Figures exclude those on administrative or child care leave and include staff hired to substitute for those on administrative leave, etc.
- Figures include re-employed staff.

^{*}Source: Kyushu University Information (as of May 1 each year)

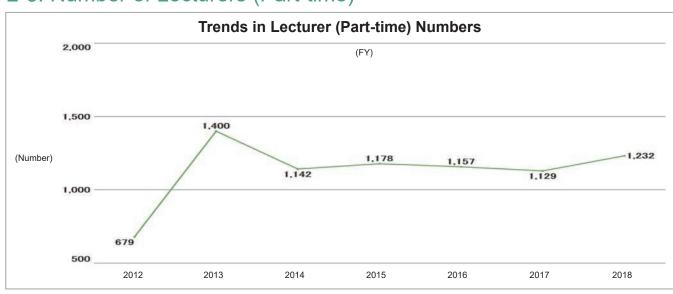
2-4. Number of Specially-appointed Professors



2-5. Number of Visiting Lecturers, etc.

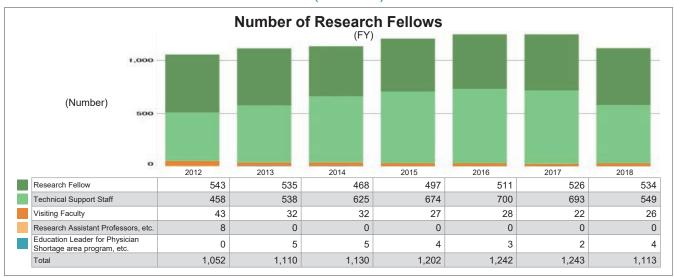


2-6. Number of Lecturers (Part-time)

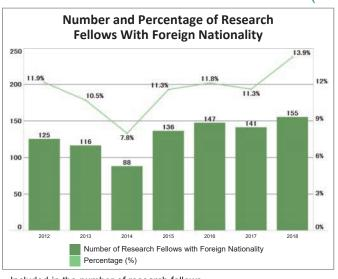


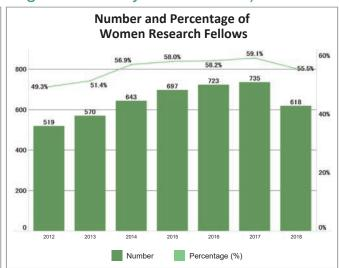
2-7. Number of Research Fellows

2-7-1. Number of Research Fellows (Overall)

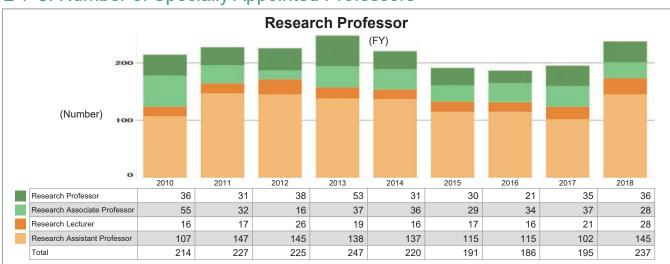


2-7-2. Number of Research Fellows (Foreign Nationality and Women)





2-7-3. Number of Specially Appointed Professors



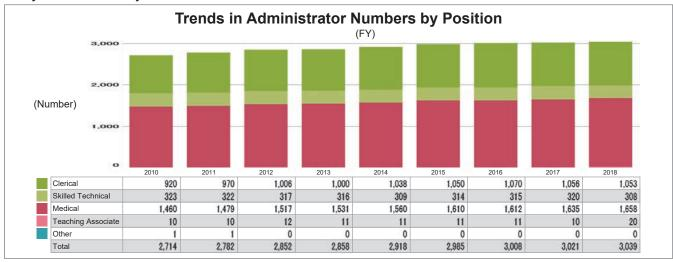
[•] Included in the number of research fellows.

[•] Included in the number of research fellows.

^{*}Source: Kyushu University Information (as of May 1 each year)

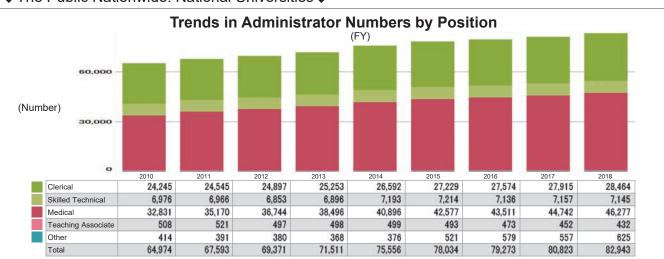
2-8. Number of Administrators and Technical Staff 2-8-1. Number of Administrators and Technical Staff (Overall)

◆Kyushu University◆



*Source: Kyushu University Information (as of May 1 each year)

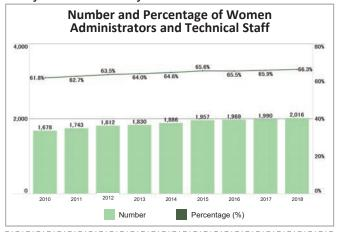
◆The Public Nationwide: National Universities◆



Source: MEXT, Basic School Survey Universities and Graduate Schools: Number of Faculty Members by Duties

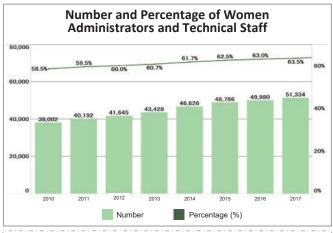
2-8-2. Number of Administrators and Technical Staff (Number and Percentage of Women)

◆Kyushu University◆

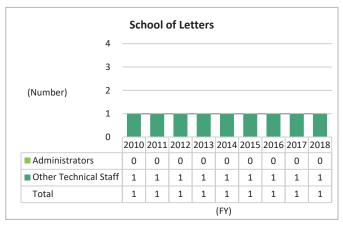


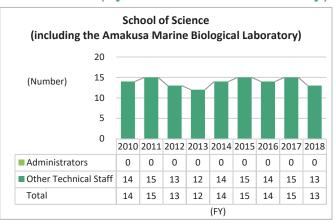
*Source: Kyushu University Information (as of May 1 each year)

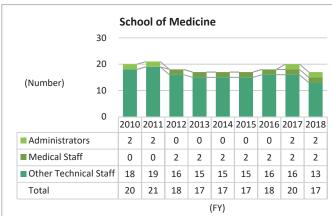
◆The Public Nationwide: National Universities◆

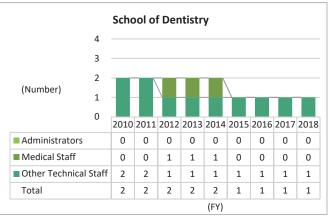


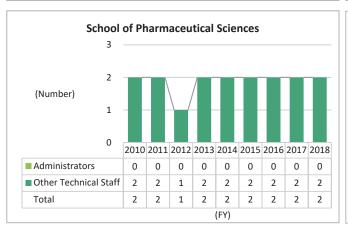
Source: MEXT, Basic School Survey Universities and Graduate Schools: Number of Faculty Members by Duties

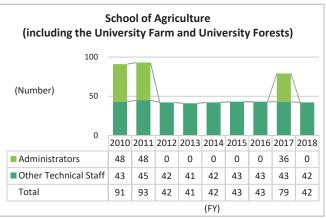


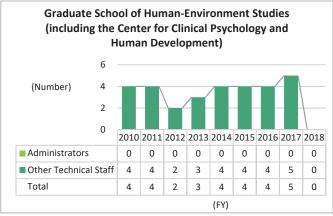


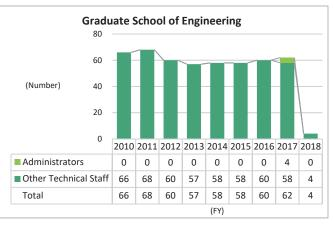




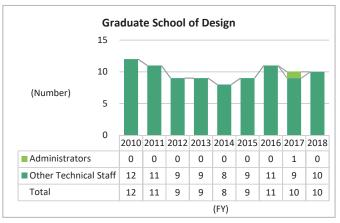


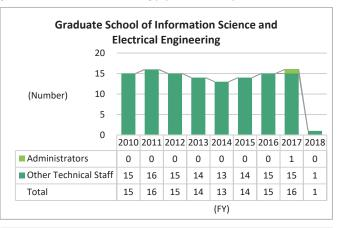


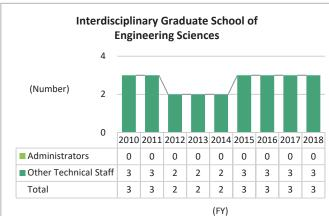


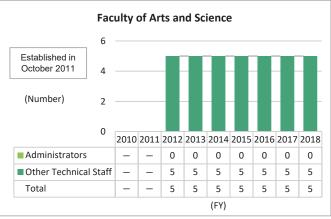


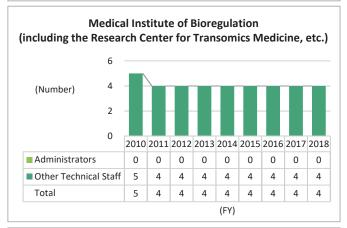
- Figures for FY2010-11 include those on administrative leave. Figures for FY2012 onward exclude those on administrative or child care leave and include staff hired to substitute for those on administrative leave, etc. Figures for FY2012 onward include re-employed staff.
- · Medical staff only began to be counted as a separate category in FY2012, so there are no figures for FY2011 or earlier.

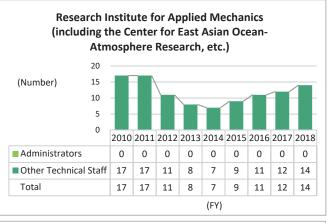


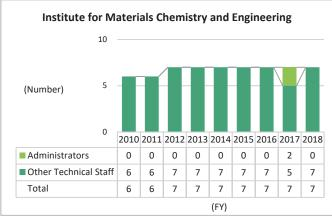


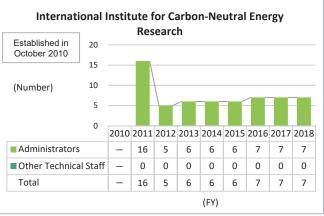






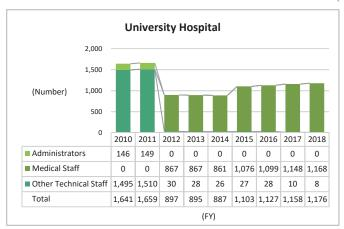





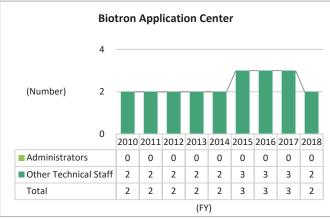


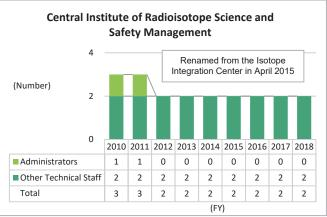
- Figures for FY2010-11 include those on administrative leave. Figures for FY2012 onward exclude those on administrative or child care leave and include staff hired to substitute for those on administrative leave, etc.
- · Figures for FY2012 onward include re-employed staff.

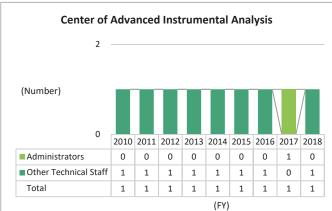
^{*}Source: Kyushu University Information (as of May 1 each year)

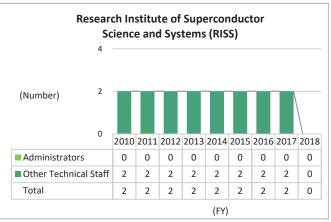


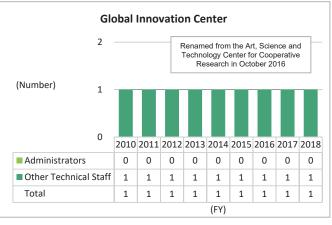


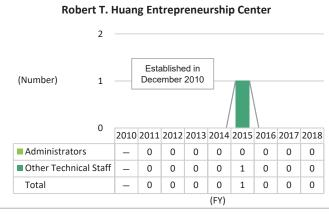




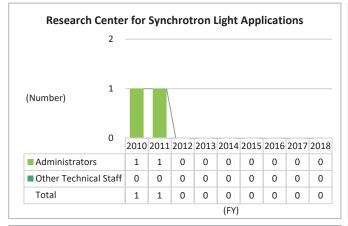


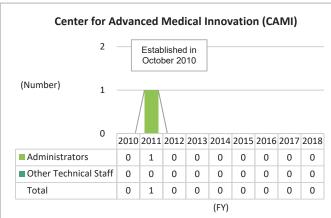


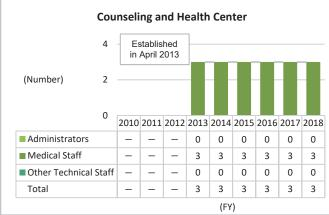





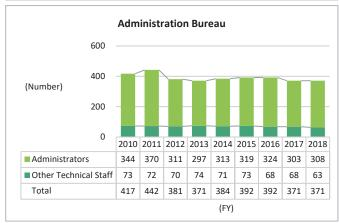
- Figures for FY2010-11 include those on administrative leave. Figures for FY2012 onward exclude those on administrative or child care leave and include staff hired to substitute for those on administrative leave, etc.
- Figures for FY2012 onward include re-employed staff.
- Medical staff only began to be counted as a separate category in FY2012, so there are no figures for FY2011 or earlier.

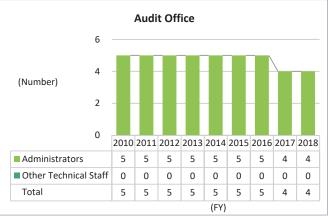


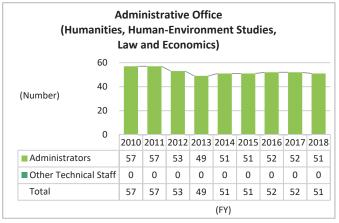


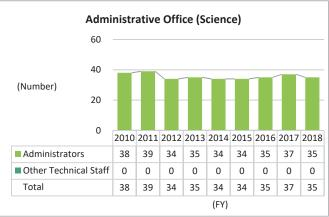




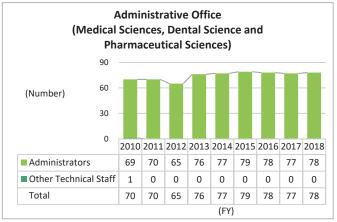


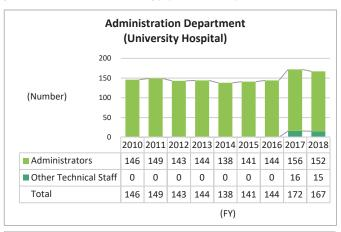


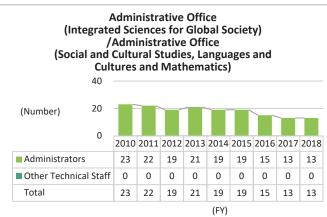


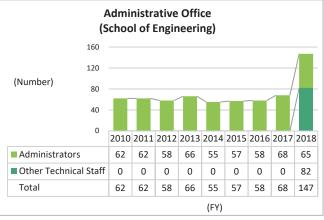


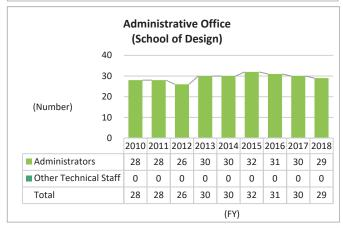
- Figures for FY2010-11 include those on administrative leave. Figures for FY2012 onward exclude those on administrative or child care leave and include staff hired to substitute for those on administrative leave, etc.
- Figures for FY2012 onward include re-employed staff.
- Medical staff only began to be counted as a separate category in FY2012, so there are no figures for FY2011 or earlier.

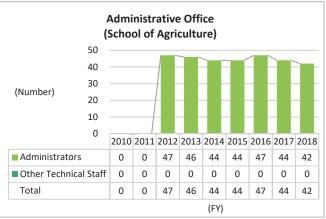


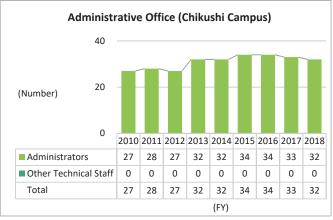


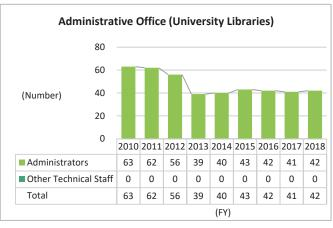




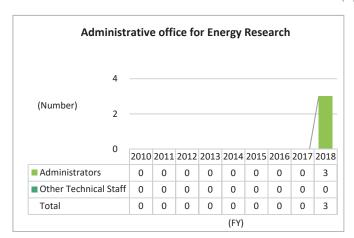






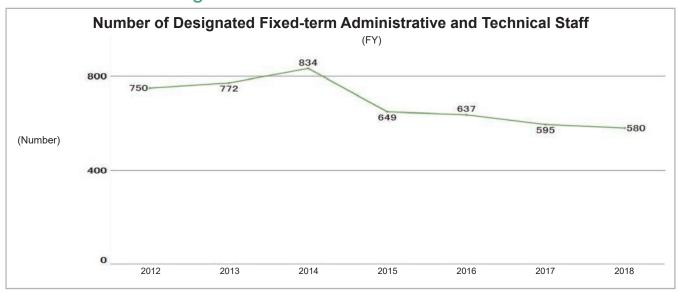


- Figures for FY2010-11 include those on administrative leave. Figures for FY2012 onward exclude those on administrative or child care leave and include staff hired to substitute for those on administrative leave, etc.
- Figures for FY2012 onward include re-employed staff.

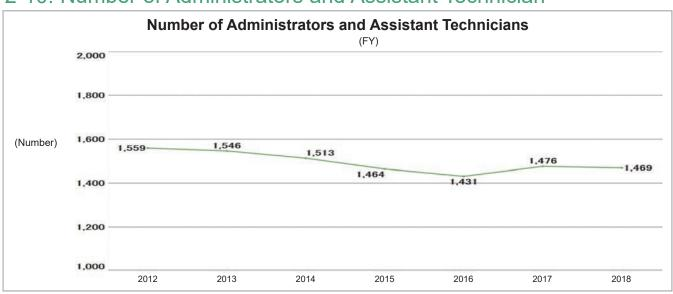


- Figures for FY2010-11 include those on administrative leave. Figures for FY2012 onward exclude those on administrative or child care leave and include staff hired to substitute for those on administrative leave, etc.
- Figures for FY2012 onward include re-employed staff.

2-9. Number of Designated Fixed-term Administrative and Technical Staff



2-10. Number of Administrators and Assistant Technician



2-11. Number of Highly Qualified Specialists(*1)



Specialists

(*1) Highly Qualified

Unlike academic staff and administrators, highly qualified specialists have great expertise in management administration related to education and research. This group of specialists can therefore directly handle management and administration in this field.