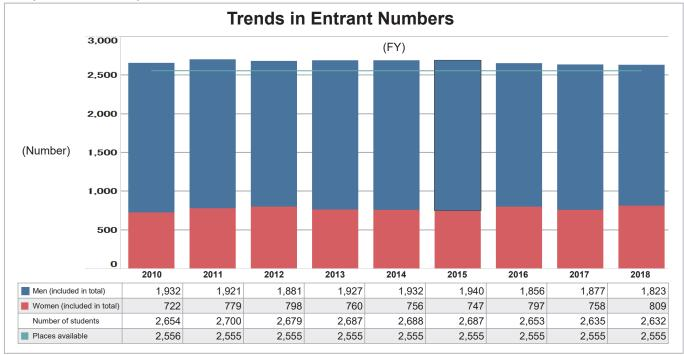
5. Entrance (as of April 1 each year)

5-1. Entrance (Undergraduate)5-1-1. Trends in Entrant Numbers (Overall)

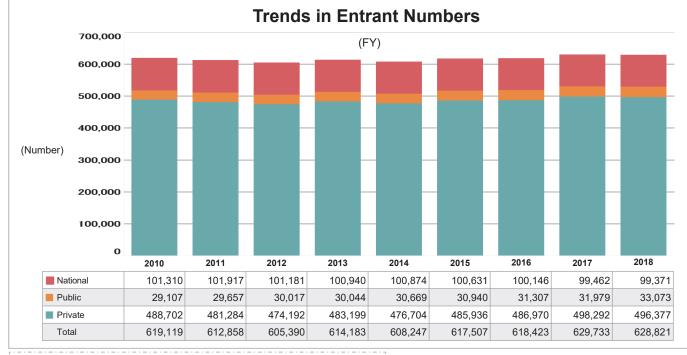
Although the number of entrants is on the decline at national universities, including Kyushu University, figures for public universities and private universities are on the rise.

♦Kyushu University♦



*Source: Kyushu University Information (as of April 1 each year)

◆The Public Nationwide: National, Public, and Private Universities◆

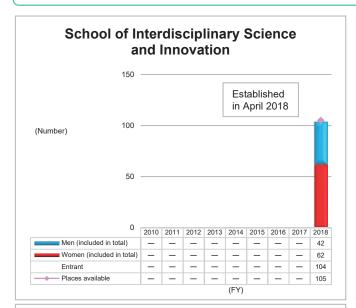


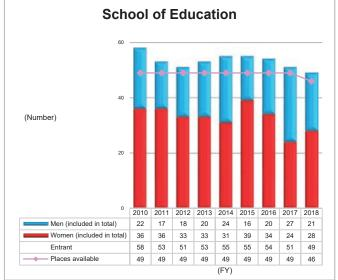
*Source: MEXT, Basic School Survey Number of University Entrants

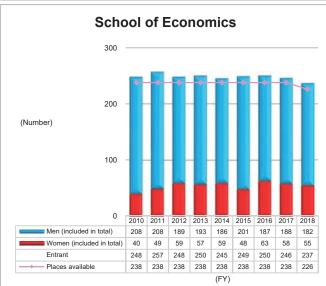
*Number of Entrants does not include those not enrolled as of May 1 each year.

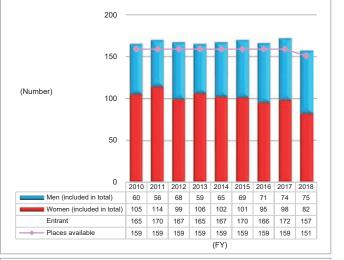
5-1-2. Trends in Entrant Numbers (by Undergraduate School)

Overall, there have been no major fluctuations and the University has been able to secure a supply of entrants.



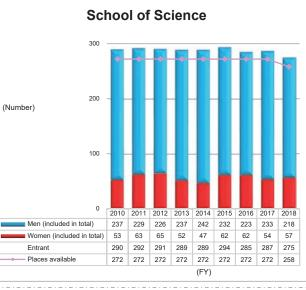






School of Letters

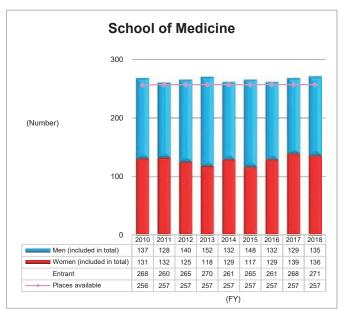
School of Law (Number) Men (included in total) Women (included in total) Entrant (FY) Places available

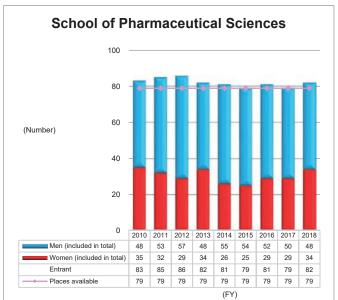


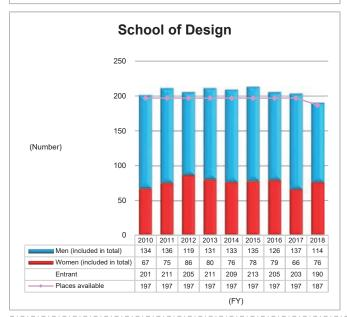
*Source: Kyushu University Information (as of April 1 each year)

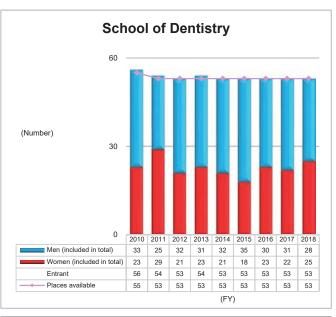
*Includes government scholarships / those dispatched by the government, and joint Japanese-Korean overseas study.

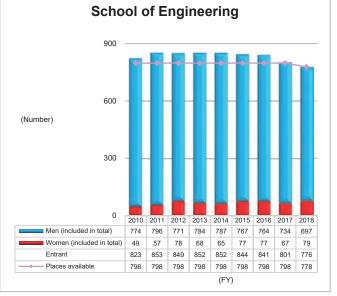
5-1-2. Trends in Entrant Numbers (by Undergraduate School) (Continued)

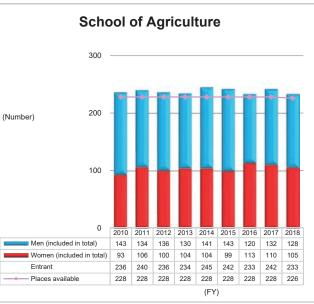










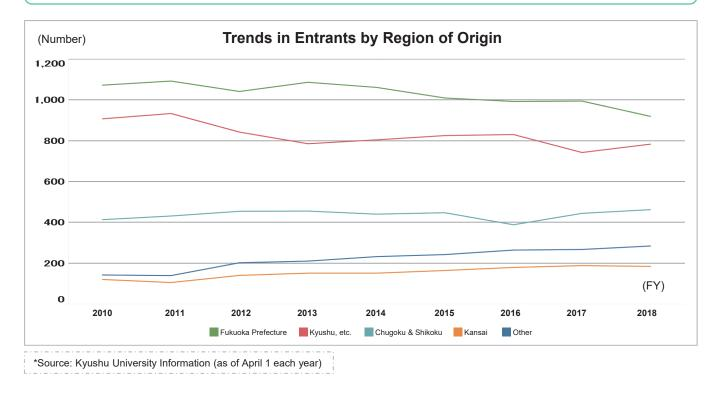


*Source: Kyushu University Information (as of April 1 each year)

*Includes government scholarships / those dispatched by the government, and joint Japanese-Korean overseas study.

5-1-3. Trends in Entrant Numbers by Region of Origin Over Time

While no major changes in entrants' regions of origin can be observed, there is a slight decline in entrants from Fukuoka Prefecture and a rise in entrants from the Kansai region.



[Reference] Comparisons With Other Universities

[Want my child to enter]						
Rank	University	Point				
1	The University of Tokyo	1,272				
2	Kyoto University	923 450				
3	Waseda University					
4	Keio University	423				
5	Osaka University	241				
6	Kyushu University	162				
7	Tohoku University	155				
8	Hokkaido University	150				
9	Nagoya University	121				
10	Kobe University	91				

[Percentage of entrants among successful general entrance examination candidates (national universities)]

Rank	University	%				
1	Kyoto University	99.8				
1	Tokyo University of the Arts	99.8				
3	The University of Tokyo	99.4				
4	Hitotsubashi University	99.2				
5	NIFS	99.0				
6	Gunma University	98.8				
7	Osaka University	98.6				
8	Naruto University of Education	98.0				
:						
21	Kyushu University	95.5				

*Perspectives on Rankings: Want my child to enter

Daigaku Tsushin conducted an online survey among members of the public nationwide and ranked universities by topic. The survey was conducted in June 2017. There were 1,000 respondents and the survey targeted company employees and public officials who had graduated from university. The survey was conducted without any regional bias and the ratio of men to women respondents was roughly 1 to 1. Respondents were asked to list up to six universities, three from anywhere in the country and three from the area in which they lived or the surrounding region. The answers were then scored in order of listing, with 3 points awarded for the first, 2 for the second, and 1 for the third.

Source: Asahi Shimbun Publications, 2019 University Rankings

[Reference] Number of Entrants to National, Public, and Private Universities by Region/Prefecture

This summarizes the number of graduates from high schools in Fukuoka Prefecture by the region in which the university was located. In the case of Fukuoka Prefecture high school students who entered national universities, most entered universities in West Japan, with 75% entering universities in Kyushu and Okinawa, while 11% entered universities in the Chugoku and Shikoku regions, and 6% entered universities in the Kanto region. However, looking at national, public, and private universities overall, a consistent trend in which more than 60% go on to universities within Fukuoka Prefecture.

National Universities



♦National, Public, and Private Universities

(FY)	2017	100	9.65	6.6%	5.3%	11.75			65.5	5%		
	2016	0%	9.4%	7.0%	5.2%	12.3%			64	6N		
	2015 0.5% 9.6%		6.9%	5.6%	12.4%		63.7%					
	2014 1.15 9.95		7.15	5.6%	12.4%		63.5%					
	2013 0.4% 9.5%		6.9%	5.3%	12.3%	64.6%						
	2012 1.15 9.95		7.0%	5.1N	12.75	63.7%						
	2011 1.05 10.65		6.75	5.4%	12.2%	63.7K						
	2010	-	10.15	6.6%	5.15	12.1%			64	.5%		
	0%		20%		40%	40% 60%		80%		100%		
				20	10	2011	2012	2013	2014	2015	2016	2017
	Hokkaido & T	ohoku	Region		108	98	106	99	103	120	94	92
	Chubu Region				262	236	236	228	252	276	237	234
	Kanto Region				2,301	2,416	2,181	2,120	2,232	2,202	2,153	2,212
	Kinki Region				1,501	1,518	1,545	1,545	1,596	1,565	1,609	1,537
	Chugoku & Shikoku Region			1,161	1,223	1,120	1,180	1,253	1,271	1,188	1,219	
	Kyusyu & Okinawa Region (excluding Fukuoka Prefecture)			2,769	2,776	2,782	2,765	2,789	2,841	2,807	2,701	
					14,731	14,502	14,002	14,471	14,317	14,545	14,741	15,162
	Total				22,833	22,769	21,972	22,408	22,542	22,820	22,829	23,157



*Source: MEXT, Basic School Survey Number of University Entrants by Prefecture of High School of Graduation

90 FY2018 Kyushu University Fact Book

[Reference] Number of Entrants to National Universities in Fukuoka Prefecture

This summarizes the number of graduates from high schools the public nationwide who entered national universities in Fukuoka Prefecture. 70% of high-school graduates from the Kyushu and Okinawa region enter universities in Fukuoka. The next largest share is accounted for by those from the Chugoku and Shikoku region, at 16%, followed by those from the Kinki region, at 5%. Thus, 90% of high school graduates entering universities in Fukuoka Prefecture are from West Japan.





*Source: MEXT, Basic School Survey Number of University Entrants by Prefecture of High School of Graduation

*Number of Entrants does not include those not enrolled as of May 1 each year

*The location of the University depends on the location of the undergraduate school entered

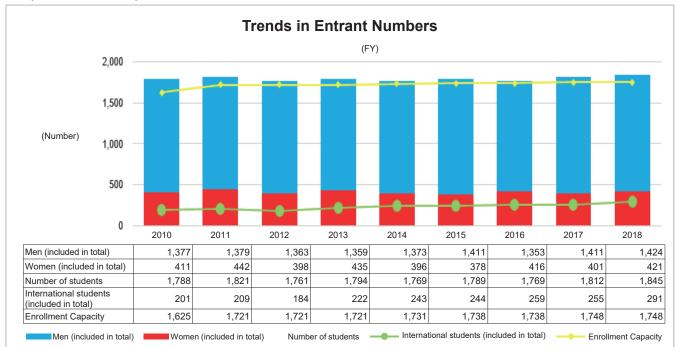
*"Other" means "persons who have obtained the Certificate for Students Achieving the Proficiency Level of Upper Secondary School Graduates conducted by the Minister for Education, Culture, Sports, Science and Technology" (School Education Act enforcement regulation 150), by virtue of being persons who have completed 12 years of school education overseas, or by virtue of being persons who have completed the upper secondary course of specialized training colleges, or by obtaining the Certificate for Students Achieving the Proficiency Level of Upper Secondary School Graduates (Ministerial Ordinance 1 of 2005 by the Ministry for Education, Culture, Sports, Science and Technology)

5-2. Entrance (Master's Programs)

5-2-1. Trends in Entrant Numbers (Overall)

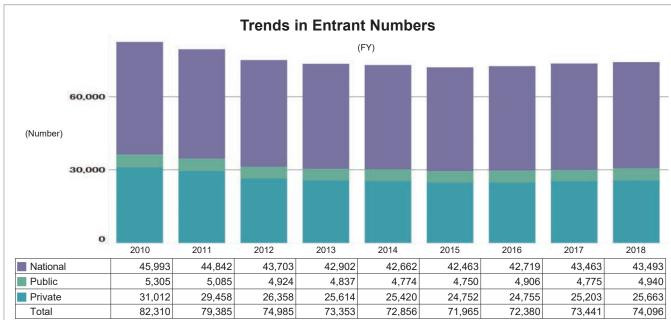
While there is a slight trend in the number of entrants the public nationwide, Kyushu University has seen hardly any change in entrant numbers. The number of international students entering Kyushu University is on the rise.

♦Kyushu University ♦



· Does not include professional degree programs.

*Source: Kyushu University Information (as of April 1 each year)



The Public Nationwide: National, Public, and Private Universities

*Source: MEXT. Basic School Survey Number of Entrants

*Number of Entrants does not include those not enrolled as of May 1 each year

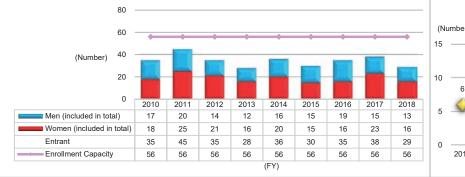
*Entrants to graduate school research programs are categorized in accordance with the field of the major for which they entered (attached materials – table categorized by academic department)

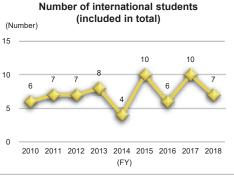
**Master's programs" includes those entering master's programs and doctoral programs (including the first and second years of full-term courses, excluding medical and dental, pharmacology (four-year limit for completion), and veterinary science)

5-2-2. Trends in Entrant Numbers (by Graduate School)

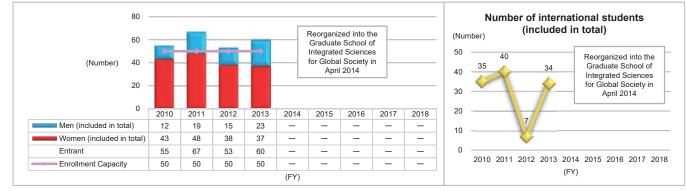
Looking at the situation by graduate school, entrant numbers to the Graduate School of Humanities, the Graduate School of Law and the Graduate School of Bioresource and Bioenvironmental Sciences are low, but overall, men student numbers appear high.

[Graduate School of Humanities]

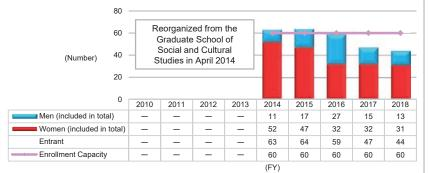


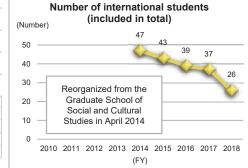


[Graduate School of Social and Cultural Studies]

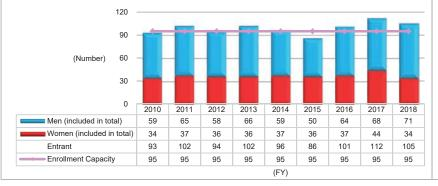


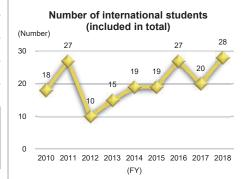
[Graduate School of Integrated Sciences for Global Society]





[Graduate School of Human-Environment Studies]



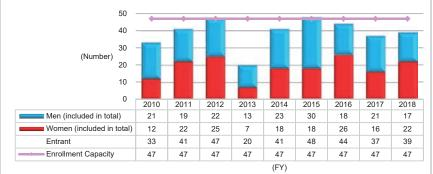


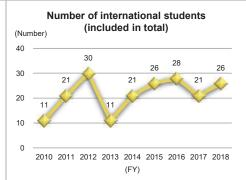
5-2-2. Trends in Entrant Numbers (by Graduate School) (Continued)



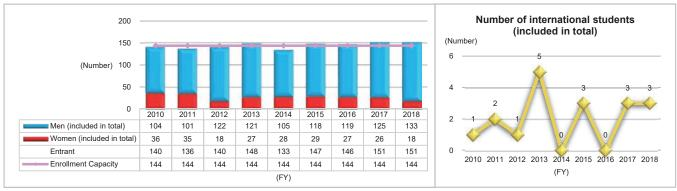
[Graduate School of Law]

[Graduate School of Economics]

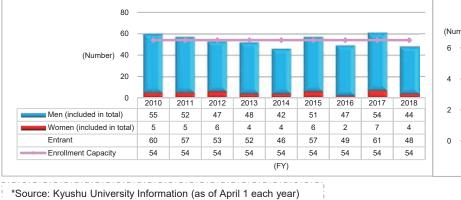


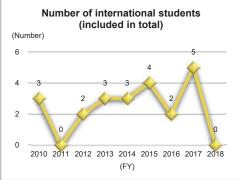


[Graduate School of Science]

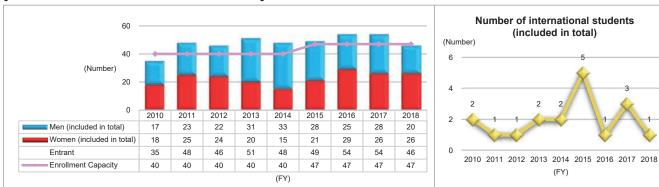


[Graduate School of Mathematics]





5-2-2. Trends in Entrant Numbers (by Graduate School) (Continued)

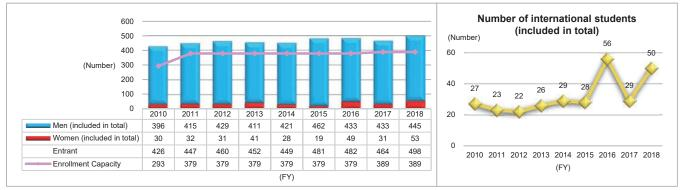


[Graduate School of Medical Sciences]

[Graduate School of Pharmaceutical Sciences]

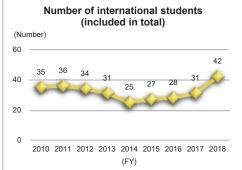


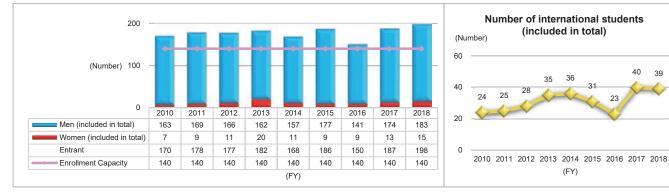
[Graduate School of Engineering]



[Graduate School of Design]



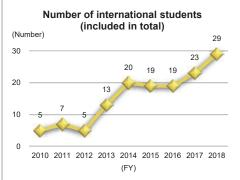




[Graduate School of Information Science and Electrical Engineering]

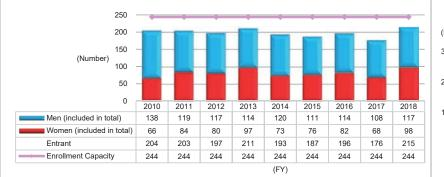
[Interdisciplinary Graduate School of Engineering Sciences]

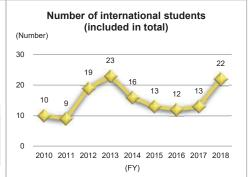




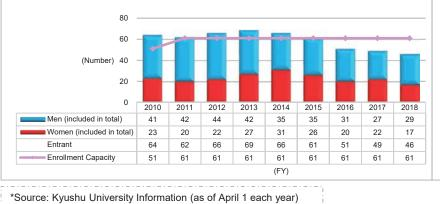
39

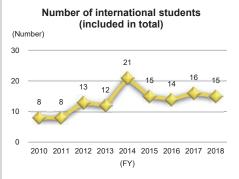
[Graduate School of Bioresource and Bioenvironmental Sciences]





[Graduate School of Integrated Frontier Sciences]

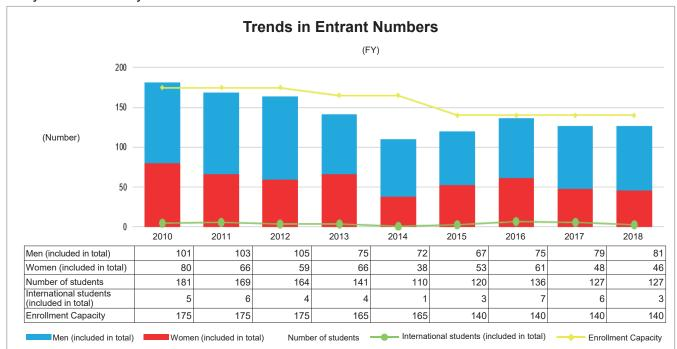




5-3. Entrance (Professional Degree Programs)5-3-1. Trends in Entrant Numbers (Overall)

The number of entrants is on the decline both the public nationwide and at Kyushu University.

Kyushu University

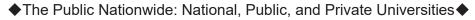


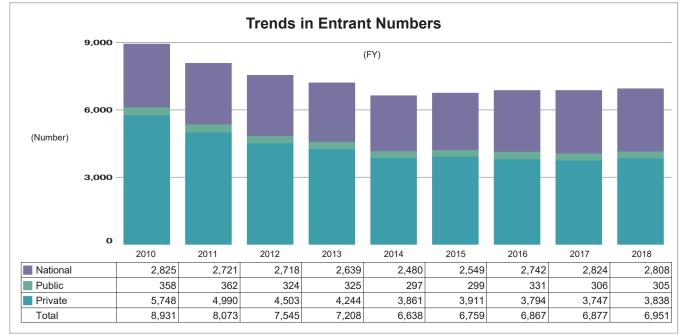
Professional Degree Program: Department of Clinical Psychology Practice Graduate School of Human-Environment Studies [Professional Graduate School of Applied Clinical Psychology]

Department of Legal Practice Law School [Law School]

Department of Business and Technology Management Graduate School of Economics [Professional Graduate Business school] Department of Health Care Administration and Management Graduate School of Medical Sciences [Professional Graduate School of Public Health]

*Source: Kyushu University Information (as of April 1 each year)





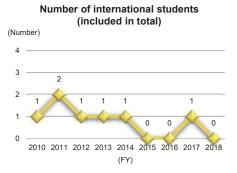
*Source: MEXT, Basic School Survey Number of Entrants

5-3-2. Trends in Entrant Numbers (by Graduate School)

International student numbers are low compared with other programs. There are substantial variations in the percentage of men and women students from one graduate school to another.

Department of Clinical Psychology Practice Graduate School of Human-Environment Studies [Professional Graduate School of Applied Clinical Psychology]

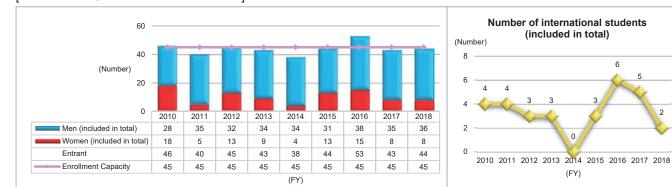




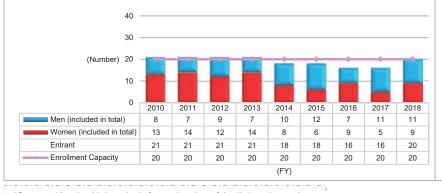
Department of Legal Practice Law School [Law School]

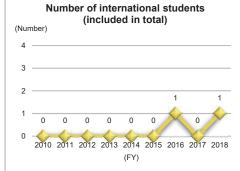


Department of Business and Technology Management Graduate School of Economics [Professional Graduate Business School]



Department of Health Care Administration and Management Graduate School of Medical Sciences [Professional Graduate School of Public Health]

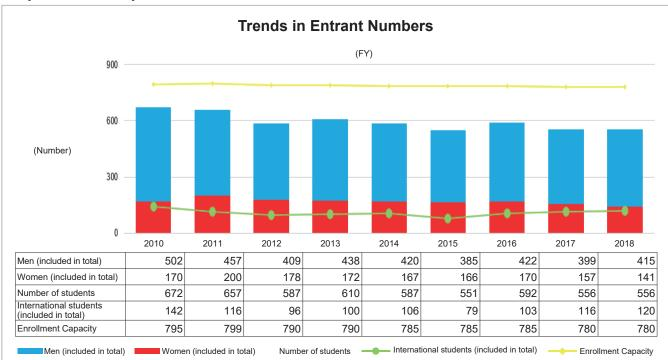




5-4. Entrance (Doctoral Programs)5-4-1. Trends in Entrant Numbers (Overall)

The number of entrants is on the decline both the public nationwide and at Kyushu University.

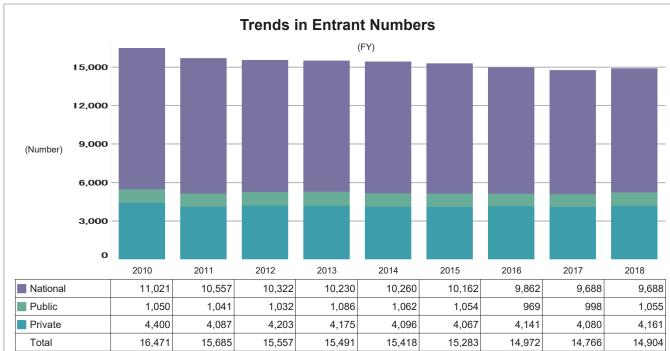
♦Kyushu University●



• Does not include professional degree programs.

.....

*Source: Kyushu University Information (as of April 1 each year)



The Public Nationwide: National, Public, and Private Universities

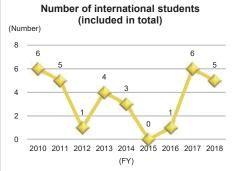
*Source: MEXT, Basic School Survey Number of Entrants

5-4-2. Trends in Entrant Numbers (by Graduate School)

Many graduate schools fail to fill all their available places. While the numbers differ from year to year, and fluctuate from one graduate school to another, the number of international students is trending sideways.

[Graduate School of Humanities]





Reorganized into the

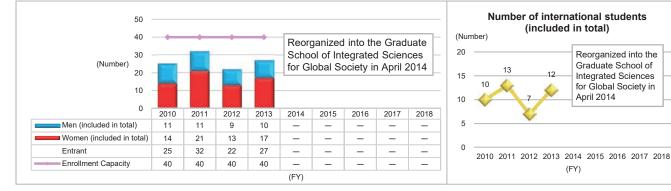
Graduate School of

Integrated Sciences

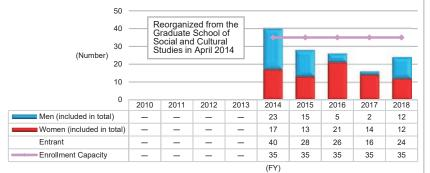
for Global Society in

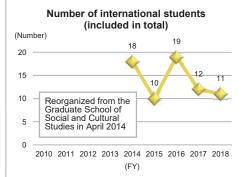
April 2014

[Graduate School of Social and Cultural Studies]



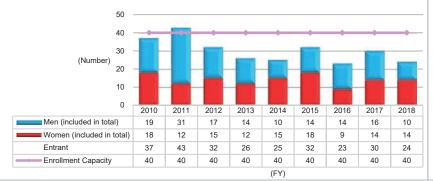
[Graduate School of Integrated Sciences for Global Society]

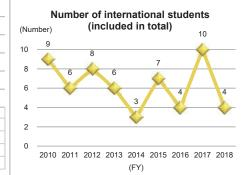




(FY)







5-4-2. Trends in Entrant Numbers (by Graduate School) (Continued)



[Graduate School of Law]

[Graduate School of Economics]

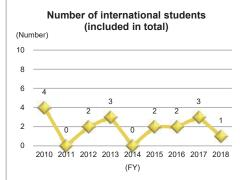


[Graduate School of Science]



[Graduate School of Mathematics]

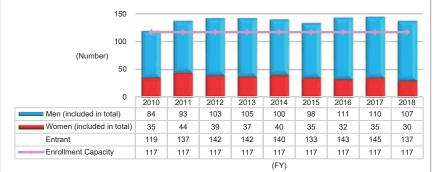


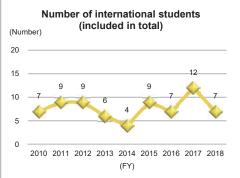




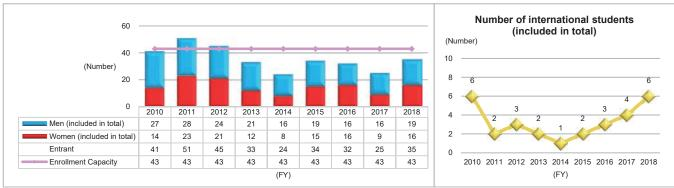
[Graduate School of Systems Life Sciences]

[Graduate School of Medical Sciences]



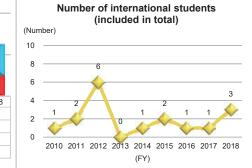


[Graduate School of Dental Science]

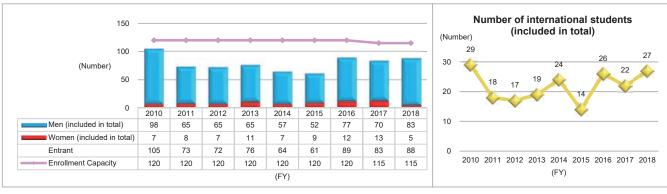


[Graduate School of Pharmaceutical Sciences]





5-4-2. Trends in Entrant Numbers (by Graduate School) (Continued)



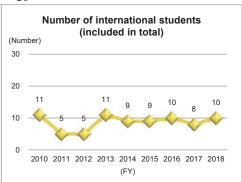
[Graduate School of Engineering]

[Graduate School of Design]



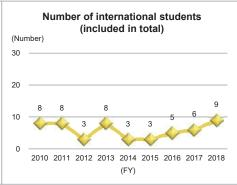
[Graduate School of Information Science and Electrical Engineering]



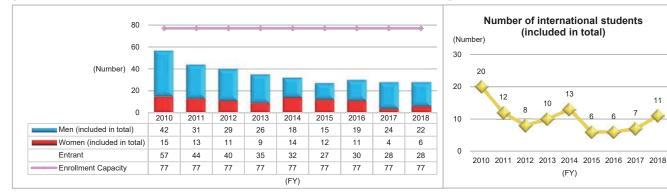


[Interdisciplinary Graduate School of Engineering Sciences]





5-4-2. Trends in Entrant Numbers (by Graduate School) (Continued)



[Graduate School of Bioresource and Bioenvironmental Sciences]

[Graduate School of Integrated Frontier Sciences]

