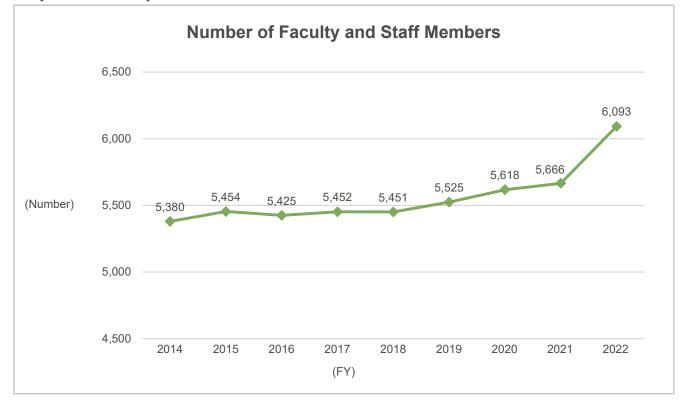
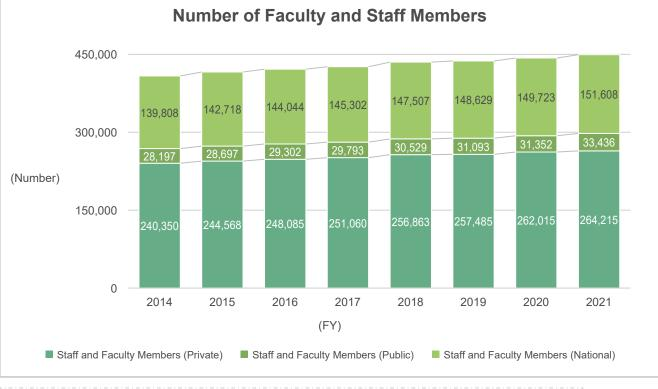
2. Number of Faculty and Staff Members (as of May 1 each year) 2-1. Number of Faculty and Staff Members

Kyushu University



Source: MEXT, Basic School Survey Status of Students, Staff, and Faculty Members

Nationwide: National, Public, and Private Universities



Source: MEXT, Basic School Survey Number of Faculty Members by Position and Number of Faculty Members by Duties

Number of

lembers

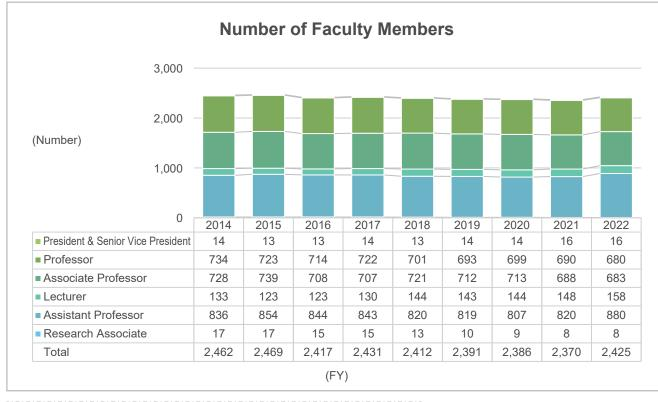
International

University Hospital

Income and Expenditure

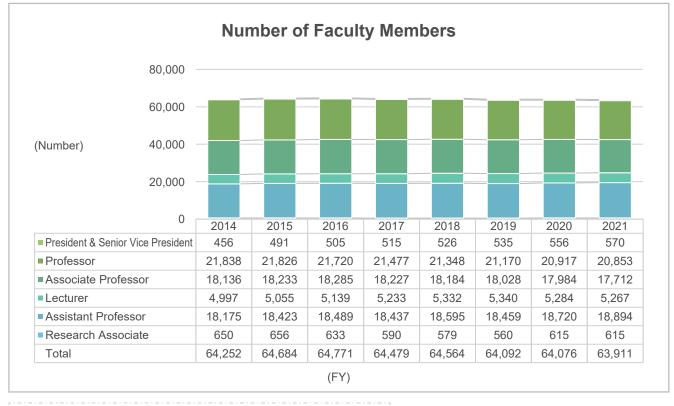
2-2. Number of Faculty Members2-2-1. Number of Faculty Members (Overall)

♦Kyushu University♦



Source: MEXT, Basic School Survey Status of Students, Staff, and Faculty Members

Nationwide: National Universities



Source: MEXT, Basic School Survey Number of Faculty Members by Position

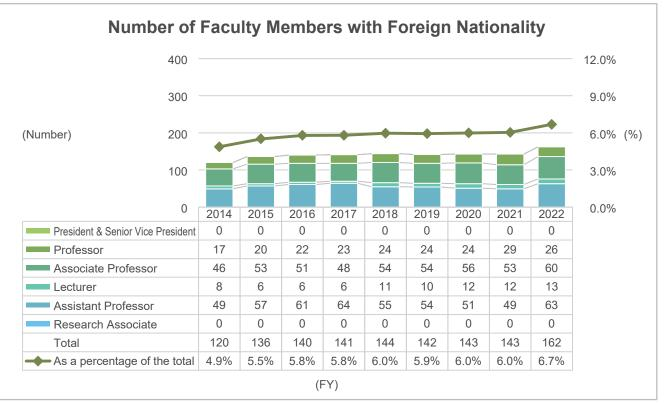
Overview and Comparisons with Other Universities

Number of Faculty and Staff Members

2-2-2. Number of Faculty Members (Foreign Nationality)

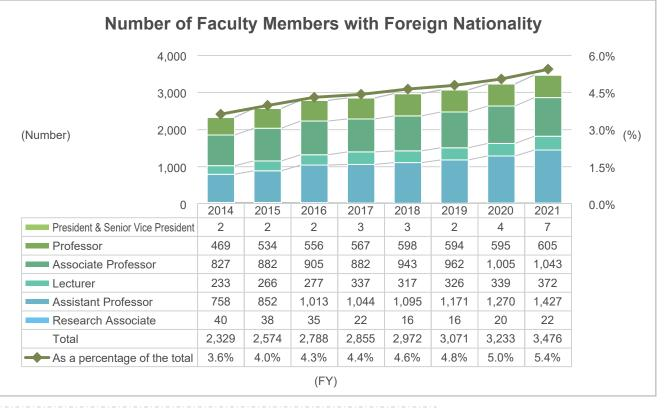
*Included in 2-2-1. Number of Faculty Members (Overall)

Kyushu University



Source: MEXT, Basic School Survey Status of Students, Staff, and Faculty Members

Nationwide: National Universities



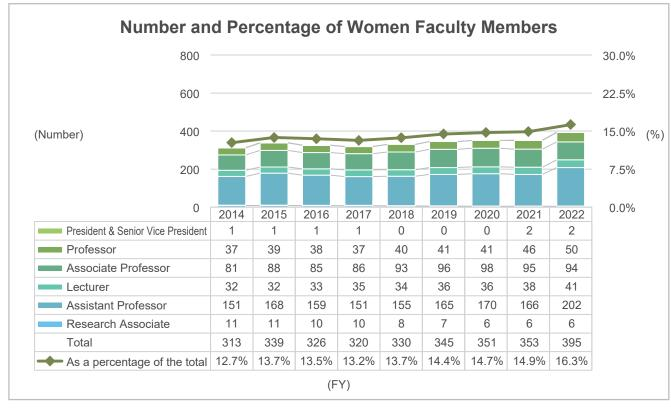
Source: MEXT, Basic School Survey Number of International Faculty Members by Position

International

2-2-3. Number of Faculty Members (Women)

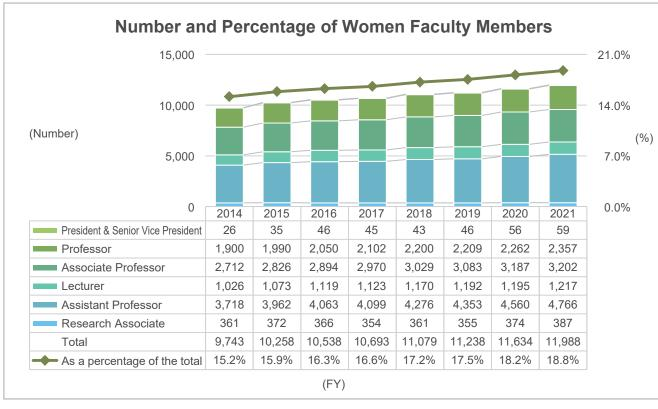
*Included in 2-2-1. Number of Faculty Members (Overall)

Kyushu University



Source: MEXT, Basic School Survey Status of Students, Staff, and Faculty Members

Nationwide: National Universities



Source: MEXT, Basic School Survey Number of Faculty Members by Position

Overview and Comparisons with Other Universities

Number of Faculty and Staff Members

Deg

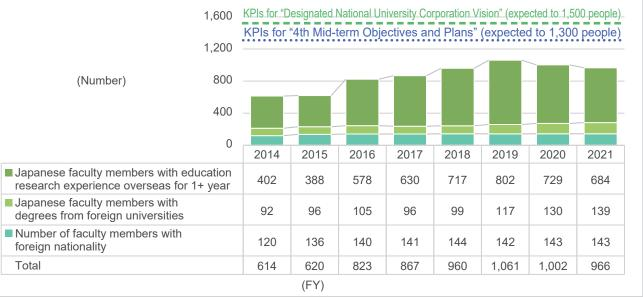
rees

International

Reference: Number of International Faculty and Faculty with International Experience

♦ Kyushu University ♦ ★ Key Performance Indicators (KPI) for the Designated National University Corporations

Number of Faculty Members with Foreign Nationality, etc.



Source: Japan Society for the Promotion of Science,

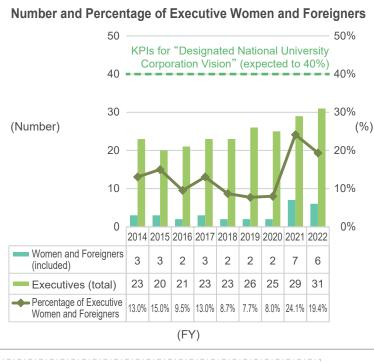
"Durce. Japan Society for the Promotion of Science,

"Promotional Program for the Top Global University Project, Follow-up Results" MEXT, Basic School Survey Status of Students, Staff, and Faculty Members

EXI, Basic School Survey Status of Students, Staff, and Faculty Members

Reference: Percentage of Female and International Members among the Leadership

★Key Performance Indicators (KPI) for the Designated National University Corporations



Source: *Kyushu University Information* (FY2014-2021) Human Resources Department as of October 1st (2022)

Reference: Board Members, etc.

as of October 1, 2022

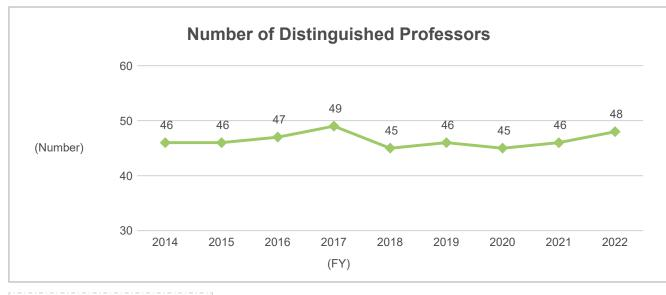
Position		Name	Woman	Foreigne
Board Members	President	Tatsuro Ishibashi		
	Executive Vice President / Provost Senior Vice President	Makoto Aratono		
	Executive Vice President / Senior Vice President	Rin-ichiro Taniguchi		
	Executive Vice President / Senior Vice President	Yoshio Hisaeda		
	Executive Vice President / Senior Vice President	Susumu Fukuda		
	Executive Vice President / Senior Vice President	Kenji Iwata		
	Executive Vice President / Secretary-General	Norifumi Nishida		
	Executive Vice President	Yoko Murakami	1	
	Executive Vice President	Yuko Maeda	1	
		Koichi Akashi		
Senior Vice President		Masaharu Shiratani		
		Kaoru Tamada	1	
		Akira Harata		
		Yoshimi Sonoda		
		Akira Omoto		
		Kazunari Sasaki		
		Koji Okamura		
		Takahiro Kusakabe		
		Masahiko Kaburagi		
		Seiichi Uchida		
		Johan Lauwereyns		1
Vice President		Shuji Shimizu		
		Koji Harada		
		Kenichi Tanoue		
		Takeru Nose		
		Megumi Takata		
		Aya Hagishima	1	
		Natalie Konomi	1	1
		Shinji Ohnishi		
		Ryu Kojima		
		Shoshiro Takeyoshi		
Total		31	5	2

Industry-University-Government Collaboration

Research

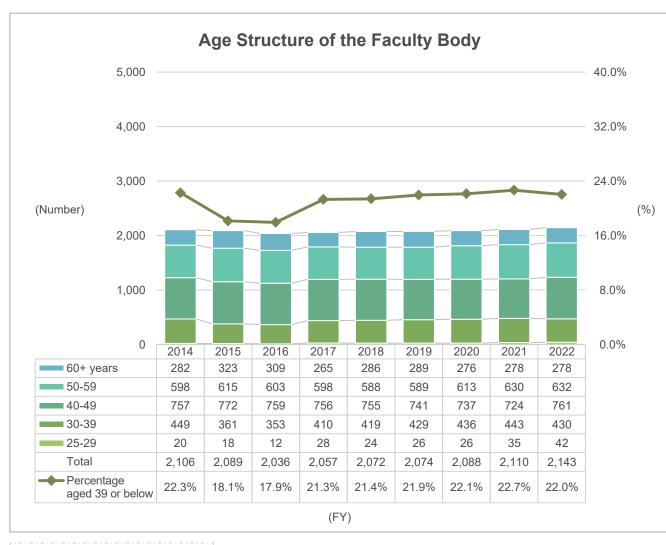
University Hospital





Source: Kyushu University Information

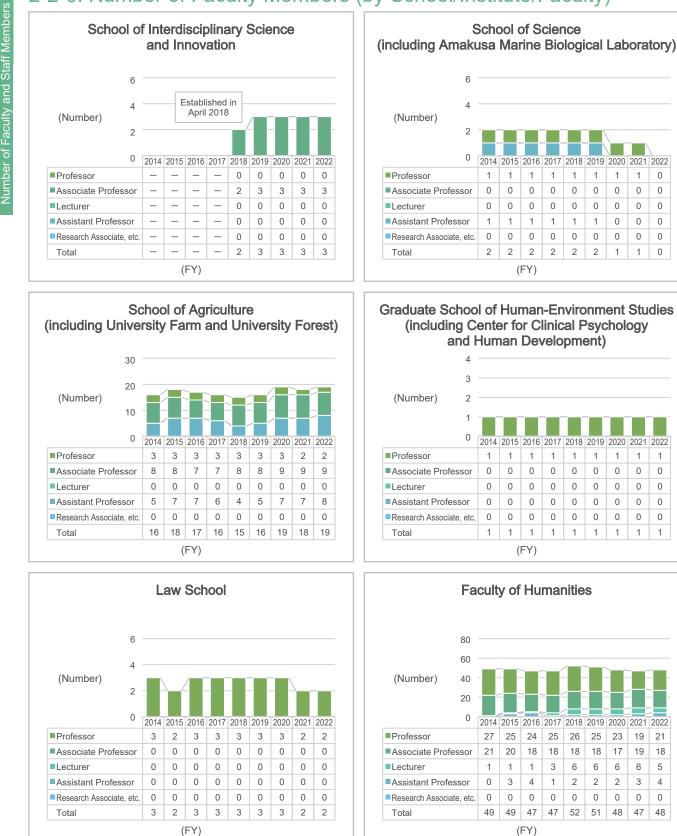
2-2-5. Age Structure of the Faculty Body



Source: Kyushu University Information

Number of Faculty and Staff Members

Industry-University-Government Collaboration



• The figures exclude staff on administrative or childcare leave, but include staff hired as administrative leave substitutes.

· The figures include re-employed staff.

· Special Fixed-term Faculty are excluded.

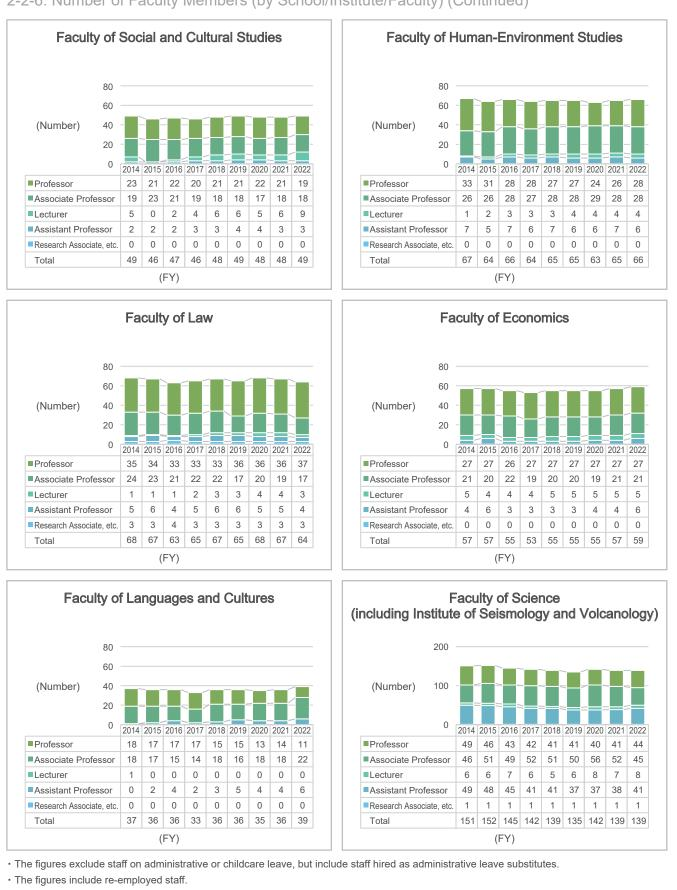
· Some are listed elsewhere rather than in their primary role. Figures for FY2019 onward list only primary roles.

· Figures for FY2019 onward list university facilities, etc. and university facility primary roles.

Source: Kyushu University Information

International

Income and Expenditure



Special Fixed-term Faculty are excluded.

Some are listed elsewhere rather than in their primary role. Figures for FY2019 onward list only primary roles.

· Figures for FY2019 onward list university facilities, etc. and university facility primary roles.

Source: Kyushu University Information

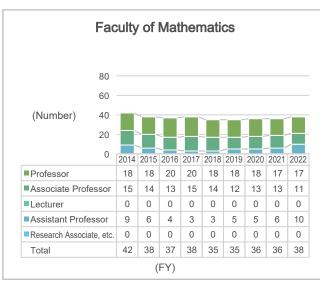
Number of Faculty and Staff Members

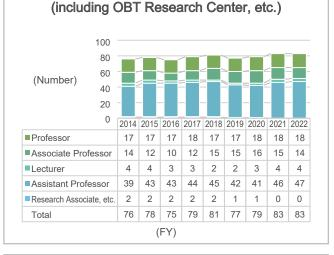
Research

International

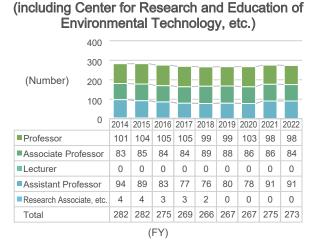
Industry-University-Government Collaboration

Income and Expenditure

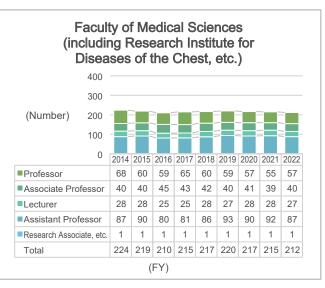


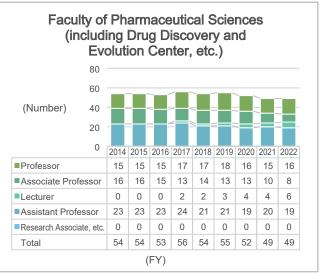


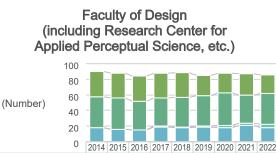
Faculty of Dental Science



Faculty of Engineering







27 24

36 40

3 4

21 18

0

87

0

86

Professor 32 32 32 32 32 26 25 Associate Professor 40 40 37 36 38 39 42 0 0 0 1 1 1 3 Lecturer 18 16 15 19 18 19 18 Assistant Professor 0 0 0 0 0 0 0 Research Associate, etc. 90 88 88 89 Total 84 85 88 (FY)

• The figures exclude staff on administrative or childcare leave, but include staff hired as administrative leave substitutes.

The figures include re-employed staff.

Special Fixed-term Faculty are excluded.

Some are listed elsewhere rather than in their primary role. Figures for FY2019 onward list only primary roles.

Figures for FY2019 onward list university facilities, etc. and university facility primary roles.

Source: Kyushu University Information

lembers

Staff N

Facul

Ъ

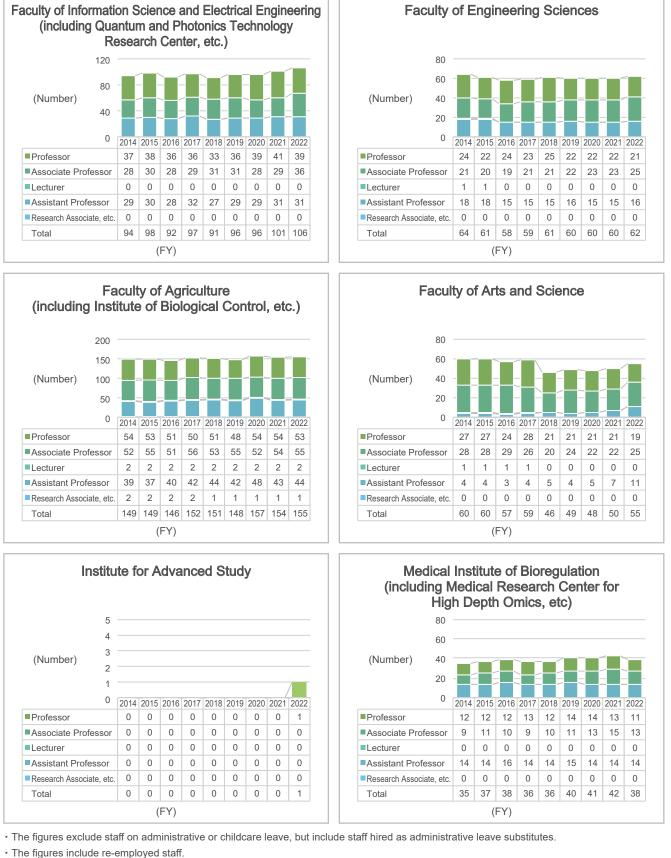
Number

International

Industry-University-Government Collaboration

University Hospital

Income and Expenditure



Special Fixed-term Faculty are excluded.

• Some are listed alcowhere rather than in their primery rate.

Some are listed elsewhere rather than in their primary role. Figures for FY2019 onward list only primary roles.

Figures for FY2019 onward list university facilities, etc. and university facility primary roles.

Source: Kyushu University Information

KYUSHU UNIVERSITY FACT BOOK 2022 37

Selection of Research/ Education Programs

Number of Faculty and Staff Members

Success in Qualification Examinations

Research

International

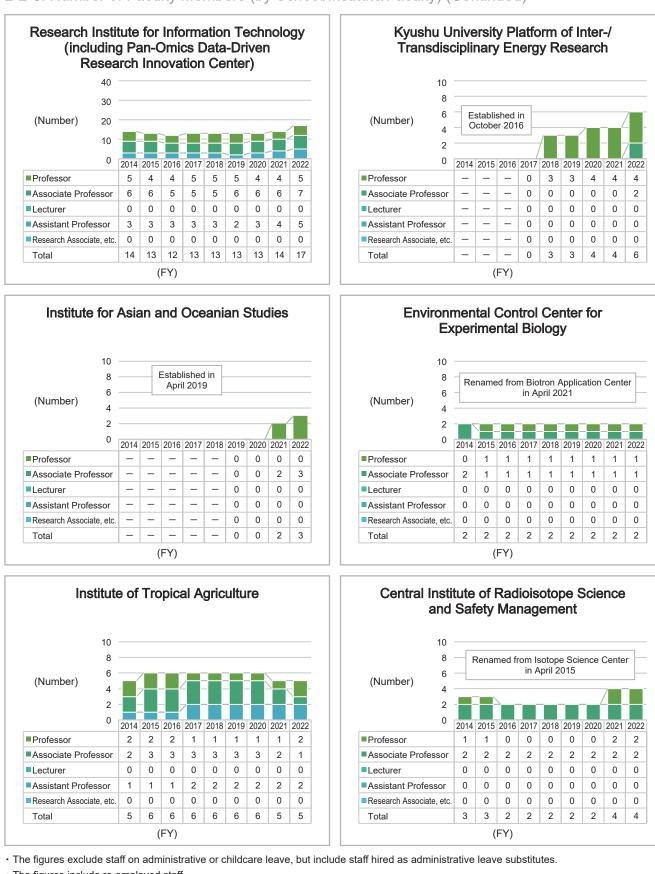
Industry-University-Government Collaboration



- Special Fixed-term Faculty are excluded.
- Some are listed elsewhere rather than in their primary role. Figures for FY2019 onward list only primary roles.
- Figures for FY2019 onward list university facilities, etc. and university facility primary roles.
 - Source: Kyushu University Information

International

Industry-University-Government Collaboration



- Special Fixed-term Faculty are excluded.
- Some are listed elsewhere rather than in their primary role. Figures for FY2019 onward list only primary roles.
- Figures for FY2019 onward list university facilities, etc. and university facility primary roles.
- Source: Kyushu University Information

Number of Faculty and Staff Members

Number of Students

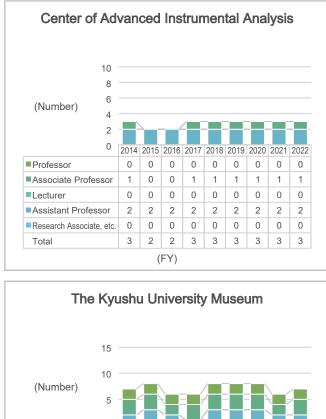
Admissions

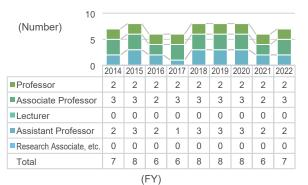
Enrollment

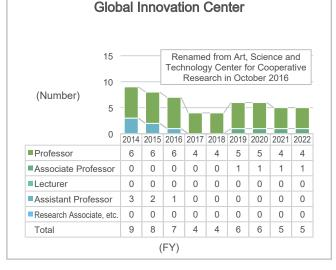
Graduate Degrees Conferred

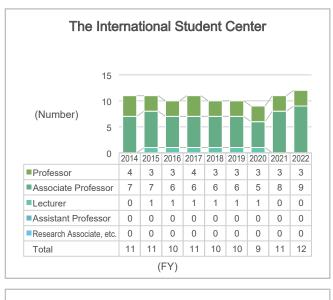
Career Paths and Employment Status

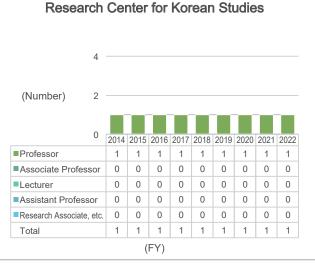
Income and Expenditure

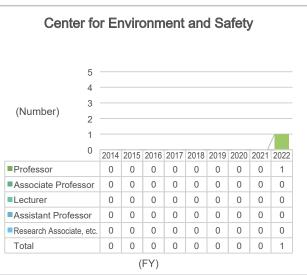












• The figures exclude staff on administrative or childcare leave, but include staff hired as administrative leave substitutes.

The figures include re-employed staff.

- Special Fixed-term Faculty are excluded.
- Some are listed elsewhere rather than in their primary role. Figures for FY2019 onward list only primary roles.

Source: Kyushu University Information

lembers

Staff N

Faculty and

Number

Research

International



Some are listed elsewhere rather than in their primary role. Figures for FY2019 onward list only primary roles.

Source: Kyushu University Information


Overview and Comparisons with Other Universities

Number of Students Admissions

Number of Faculty and Staff Members

Enrollment

Income and Expenditure



The figures exclude staff on administrative or childcare leave, but include staff hired as administrative leave substitutes.

- The figures include re-employed staff.
- Special Fixed-term Faculty are excluded.
- Some are listed elsewhere rather than in their primary role. Figures for FY2019 onward list only primary roles.

Source: Kyushu University Information

Research

University Hospital



• The figures exclude staff on administrative or childcare leave, but include staff hired as administrative leave substitutes.

The figures include re-employed staff.

Special Fixed-term Faculty are excluded.

• Some are listed elsewhere rather than in their primary role. Figures for FY2019 onward list only primary roles.

Source: Kyushu University Information

Number of Students

Admissions

Enrollment

Graduate Degrees Conferred

Career Paths and Employment Status

Success in Qualification Examinations

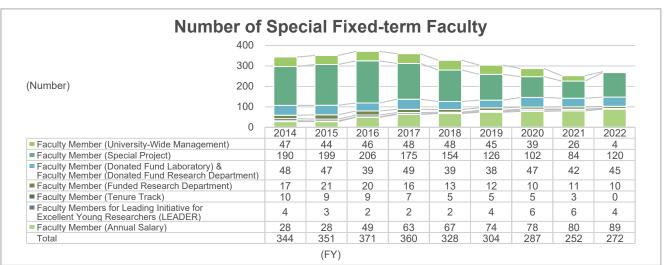
Research

International

Industry-University-Government Collaboration

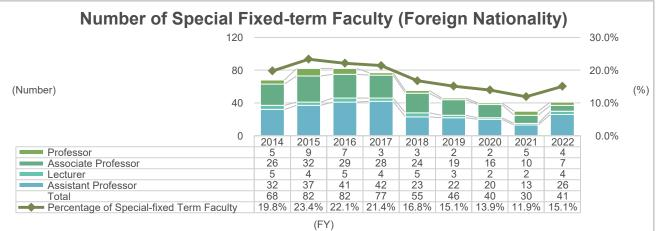
University Hospital

2-3. Number of Special Fixed-term Faculty2-3-1. Number of Special Fixed-term Faculty (Overall)



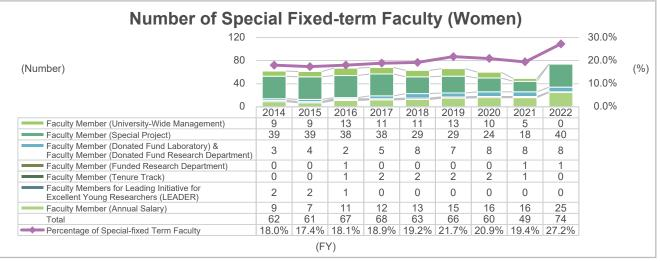
2-3-2. Number of Special Fixed-term Faculty (Foreign Nationality)

*Included in 2-3-1 Number of Special Fixed-term Faculty (Overall)



2-3-3. Number of Special Fixed-term Faculty (Women)

*Included in 2-3-1 Number of Special Fixed-term Faculty (Overall)



· The figures exclude staff on administrative or childcare leave, but include staff hired as administrative leave substitutes.

· The figures include re-employed staff.

Source: Kyushu University Information

lembers

Staff N

Faculty

Number

International

Industry-University-Government Collaboration

University Hospital

earch

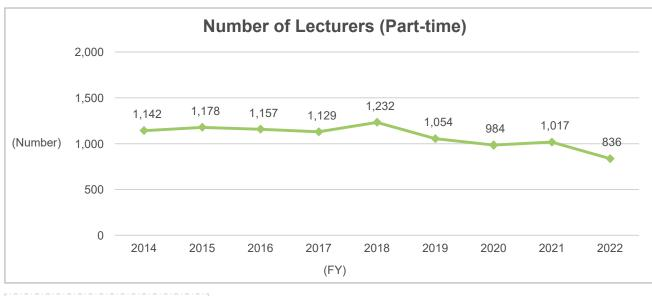


2-4. Number of Specially-appointed Professors

2-5. Number of International Visiting Lecturers, etc.



2-6. Number of Lecturers (Part-time)



Source: Kyushu University Information

Admissions Enrollment

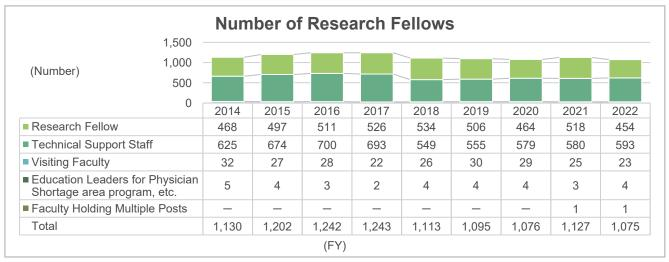
Number of Students

Number of Faculty and Staff Members

University Hospital

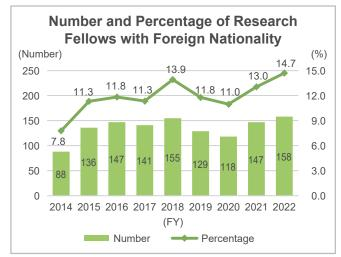
Income and Expenditure

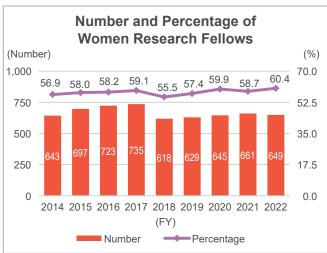
2-7. Number of Research Fellows2-7-1. Number of Research Fellows (Overall)



2-7-2. Number of Research Fellows (Foreign Nationality and Women)

*Included in 2-7-1. Number of Research Fellows (Overall)





2-7-3. Number of Specially Appointed Professors

*Included in 2-7-1. Number of Research Fellows (Overall)



Source: Kyushu University Information

lembers

Faculty and Staff N

Number of

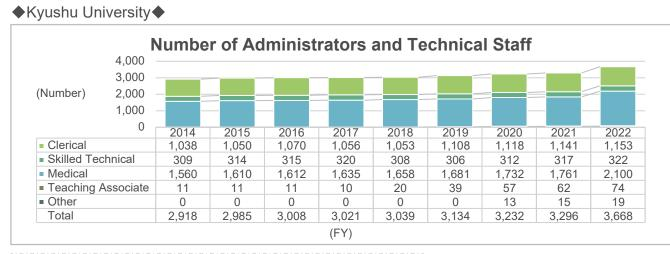
Industry-University-Government Collaboration

University Hospital

Research

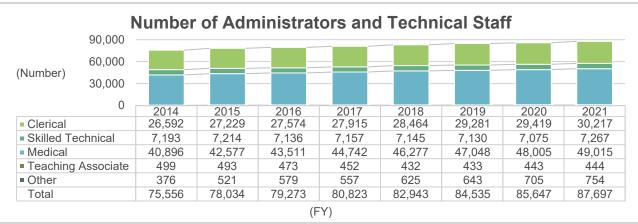
selection of Research/ Income and Education Programs Expenditure

2-8. Number of Administrators and Technical Staff2-8-1. Number of Administrators and Technical Staff (Overall)



Source: MEXT, Basic School Survey Status of Students, Staff, and Faculty Members

Nationwide: National Universities

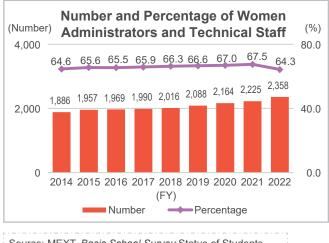


Source: MEXT, Basic School Survey Number of Faculty Members by Duties

2-8-2. Number of Administrators and Technical Staff (Women)

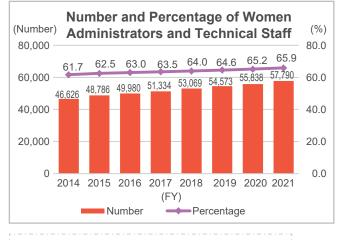
*Included in 2-8-1 Number of Administrators and Technical Staff (Overall)

Kyushu University



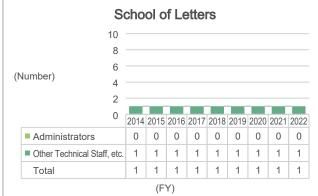
Source: MEXT, *Basic School Survey* Status of Students, Staff, and Faculty Members

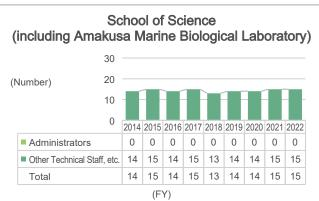
Nationwide: National Universities

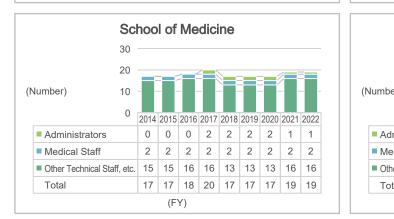


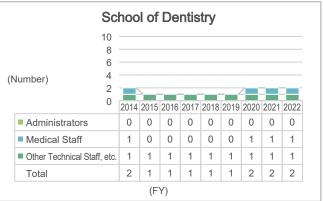
KYUSHU UNIVERSITY FACT BOOK 2022

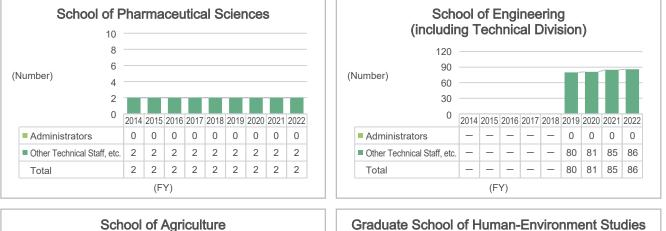
Number of Faculty and Staff Members



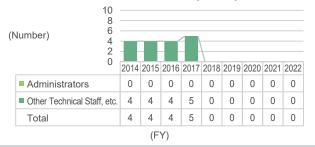












• The figures exclude staff on administrative or childcare leave, but include staff hired as administrative leave substitutes.

43 44 44

The figures include re-employed staff.

Figures for FY2019 onward list only primary roles.

60

40

20

0

0 0 0 0 0 0 0 0 0

42 43 43 43 42 42 43 44 44

42 43

(Number)

Administrators

Total

Other Technical Staff, etc.

(including University Farm and University Forest)

43 43

(FY)

· Figures for FY2019 onward list university facilities, etc. and university facility primary roles.

2014 2015 2016 2017 2018 2019 2020 2021 2022

42 42

 School of Engineering (including Technical Division) and some other technical staff, etc. members are listed under Graduate School of Engineering and Graduate School of Information Science and Electrical Engineering for the period between FY2014 and FY2017. Figures for FY2018 are listed under Administrative Office (School of Engineering).

Source: Kyushu University Information

lembers

Staff N

Facul

Number

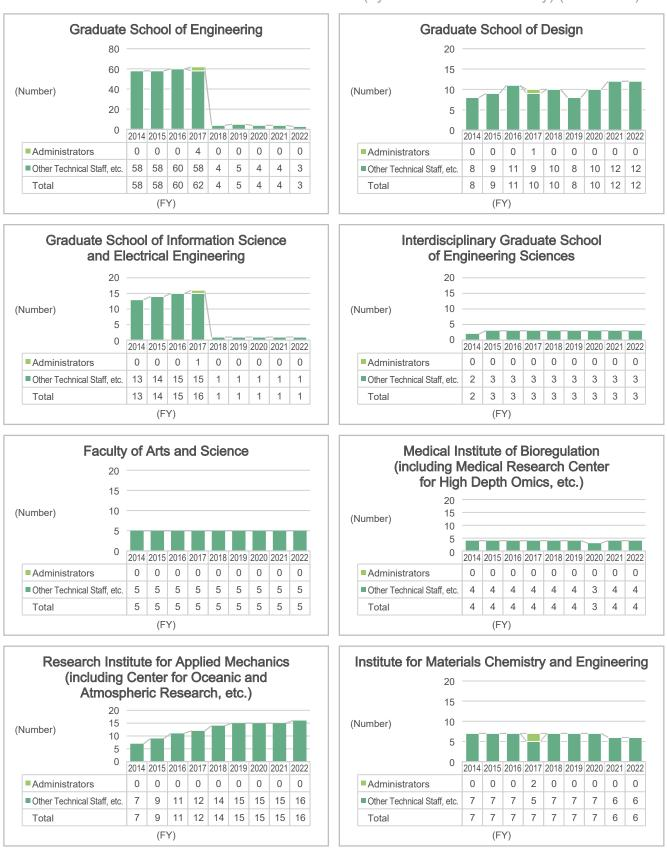
earch

Res

International

Industry-University-Government Collabora

Income and University Hospital Expenditure



• The figures exclude staff on administrative or childcare leave, but include staff hired as administrative leave substitutes.

The figures include re-employed staff.

Figures for FY2019 onward list only primary roles.

· Figures for FY2019 onward list university facilities, etc. and university facility primary roles.

• Graduate School of Engineering, Graduate School of Information Science and Electrical Engineering and some other technical staff, etc. members are listed under Administrative Office (School of Engineering) for FY2018. Figures for FY2019 onward are listed under School of Engineering (including Technical Division).

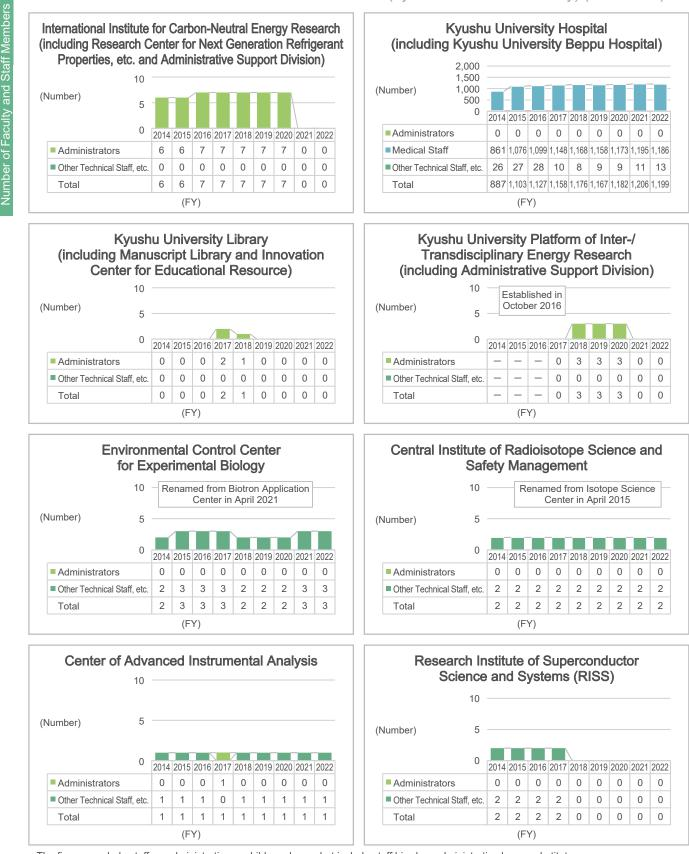
Source: Kyushu University Information

Number of Faculty and Staff Members

Number of Stu

Idents

International



• The figures exclude staff on administrative or childcare leave, but include staff hired as administrative leave substitutes.

• The figures include re-employed staff.

· Figures for FY2019 onward list only primary roles.

· Figures for FY2019 onward list university facilities, etc. and university facility primary roles.

 FY2021 figures include staff for the joint administrative office of the International Institute for Carbon-Neutral Energy Research, Kyushu University Platform of Inter-/Transdisciplinary Energy Research and staff members for FY 2021 onwards are listed under I²CNER • Q-PIT Office of Research Support Services.


Source: Kyushu University Information

Industry

University Hospital

arch

-ducation



. The figures exclude staff on administrative or childcare leave, but include staff hired as administrative leave substitutes.

· The figures include re-employed staff.

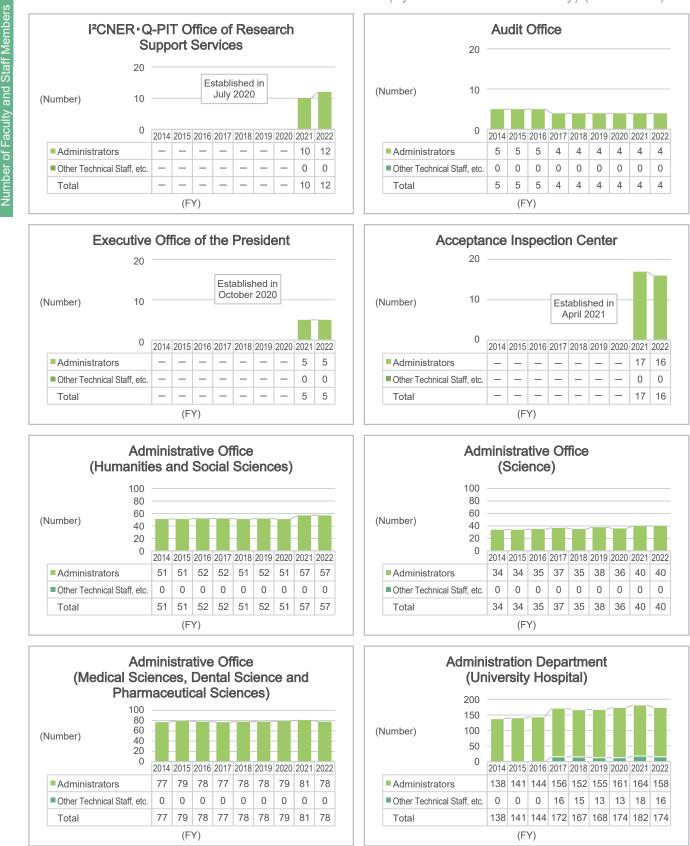
· Figures for FY2019 onward list only primary roles.

Source: Kyushu University Information

Number of Students

Number of Faculty and Staff Members

Overview and Comparison with Other Universities



• The figures exclude staff on administrative or childcare leave, but include staff hired as administrative leave substitutes.

The figures include re-employed staff.

- Figures for FY2019 onward list only primary roles.
- Until FY2020, staff of Acceptance Inspection Center were listed under Administration Bureau.
- Administrative Office (Humanities and Social Sciences) was listed under Administrative Office (Humanities, Human-Environment Studies, Law and Economics) until the KYUSHU UNIVERSITY FACT BOOK 2018.

Source: Kyushu University Information

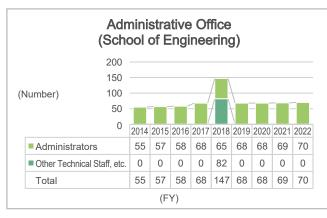
International

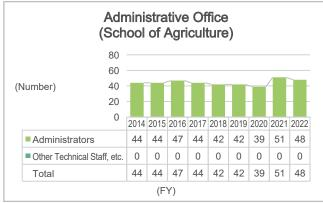
Industry-Universityvernment Collaborati

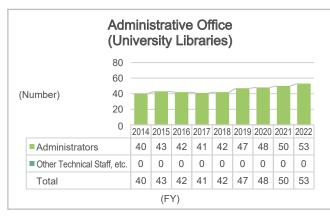
University Hospital

Income and Expenditure

ucation





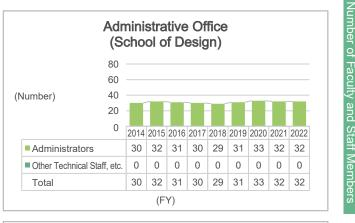


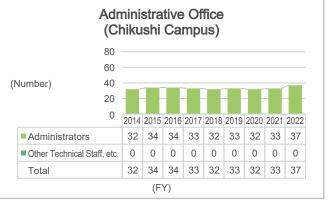
• The figures exclude staff on administrative or childcare leave, but include staff hired as administrative leave substitutes.

• The figures include re-employed staff.

- Figures for FY2019 onward list only primary roles.
- Some other technical staff, etc. members of Administrative Office (School of Engineering) were listed under Graduate School of Engineering and Graduate School of Information Science and Electrical Engineering for the period between FY2014 and FY2017. For FY2018 were listed under Administrative Office (School of Engineering), and figures for FY2019 onward are listed under School of Engineering (including Technical Division).

Source: Kyushu University Information





Overview and Comparison with Other Universities

Number of Students

Admissions

Enrollment

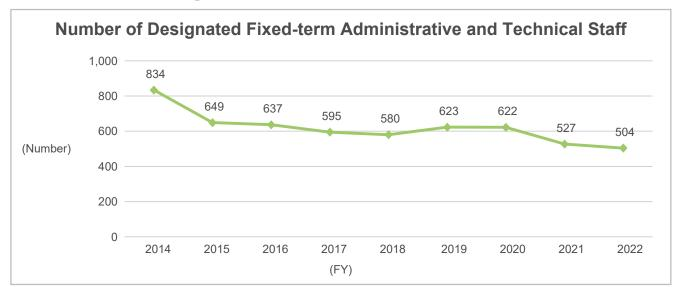
Graduate Degrees Conferred

Career Paths and Employment Status

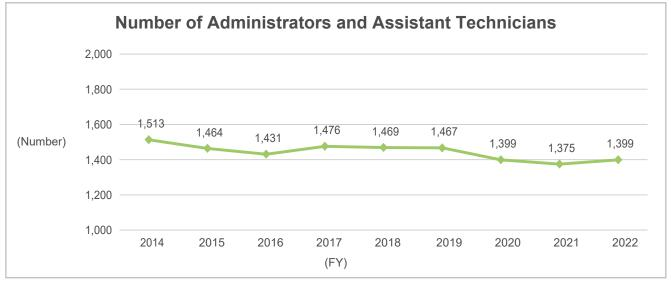
Success in Qualification Examinations

Research

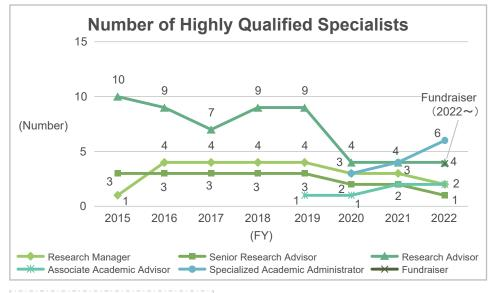
2-9. Number of Designated Fixed-term Administrative and Technical Staff



2-10. Number of Administrators and Assistant Technicians



2-11. Number of Highly Qualified Specialists (*1)



(*1) Highly Qualified Specialists: Unlike academic staff and administrators, highly qualified specialists have great expertise in management administration related to education and research. This group of specialists can therefore directly handle management and administration in this field.

Overview and Comparisons with Other Universities

Number of

International

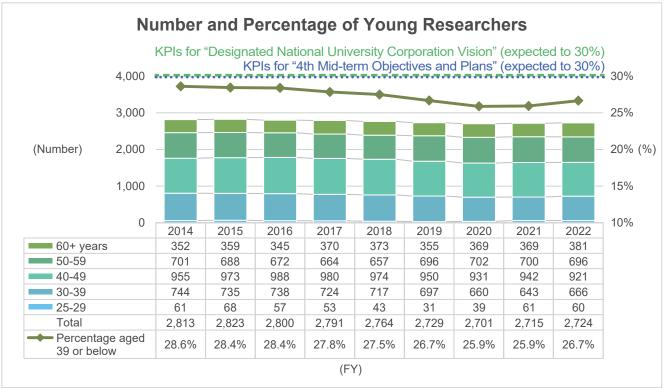
Industry-University-Government Collaboration

Income and Expenditure

Source: Kyushu University Information

Reference: Percentage of Young Researchers

◆Kyushu University◆ ★Key Performance Indicators (KPI) for the Designated National University Corporations

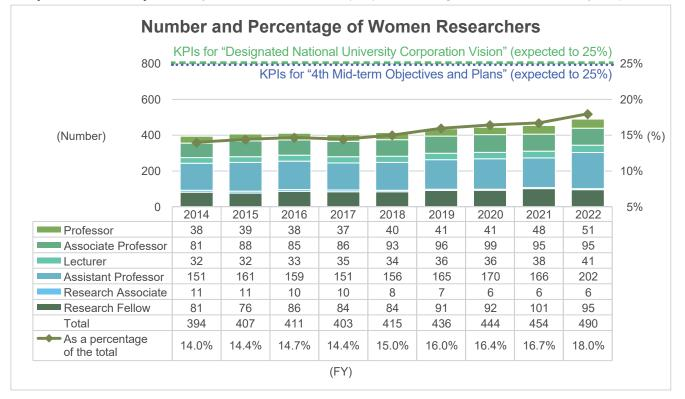


The figures include faculty and research fellows (on fixed-term contracts).

• The age is calculated at the end of the fiscal year (as of March 31).

Reference: Percentage of Female Researchers

♦ Kyushu University ♦ ★ Key Performance Indicators (KPI) for the Designated National University Corporations



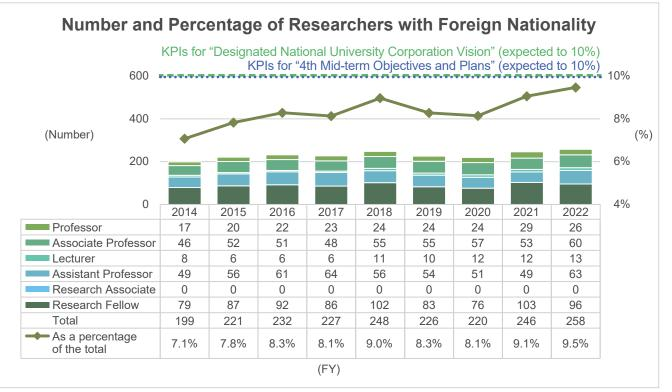
Only fixed-term contract research fellows are counted (part-time staff excluded).

Source: Human Resources Department (as of May 1 each year)

Number of Faculty and Staff Members

Reference: Percentage of International Scholars

♦Kyushu University♦ ★Key Performance Indicators (KPI) for the Designated National University Corporations



Only fixed-term contract research fellows are counted (part-time staff excluded).

Source: Human Resources Department (as of May 1 each year)

Faculty and Staff Members

Number of