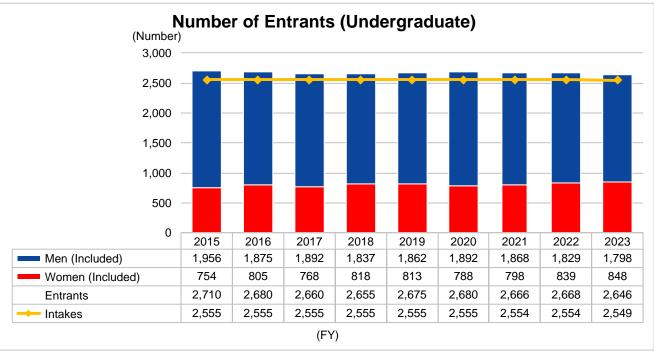
5. Enrollment

5-1. Enrollment (Undergraduate)

5-1-1. Enrollment (Undergraduate: Overall)

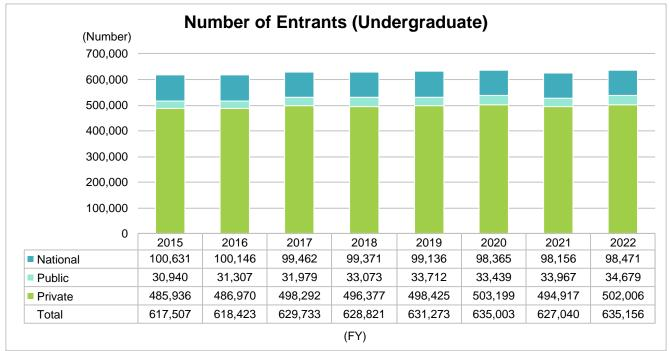
◆Kyushu University◆



- · Number of entrants includes those who enrolled in October.
- · Number of entrants includes international students like Japanese government funded and foreign government-sponsored international students etc.

Source: Kyushu University Information, Student Affairs Department

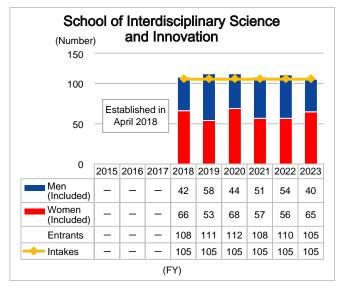
◆Nationwide: National, Public, and Private Universities◆

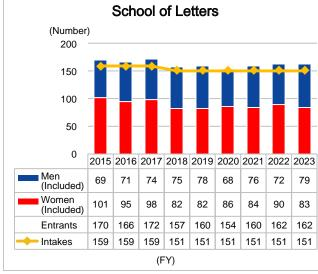


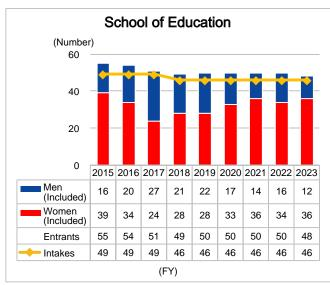
Number of entrants does not include those not enrolled as of May 1 each year.

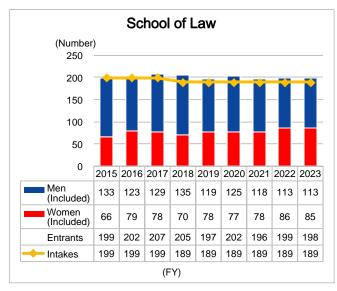
Source: MEXT, Basic School Survey, Number of University Entrants by Department and Status

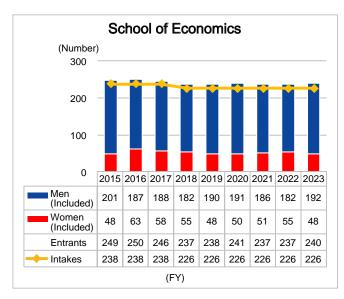
5-1-2. Enrollment (Undergraduate: by School)

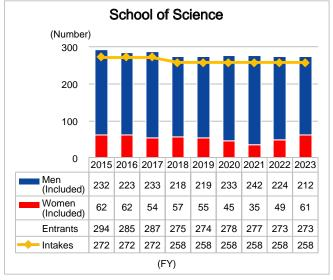






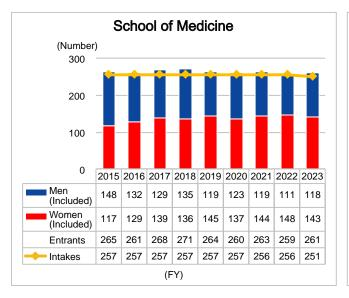


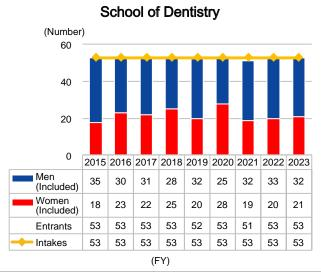


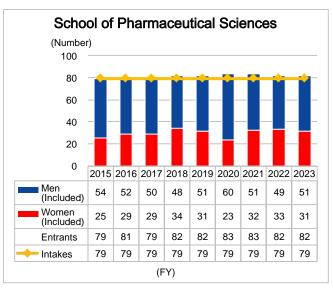


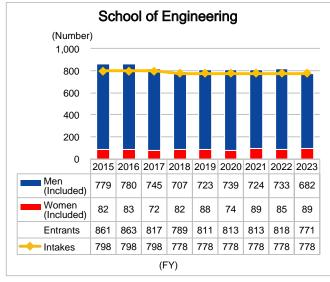
- · Number of entrants includes those who enrolled in October.
- · Number of entrants includes international students like Japanese government funded and foreign government-sponsored international students etc.

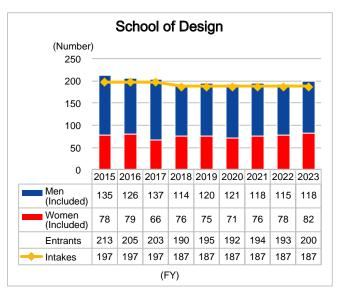
5-1-2. Enrollment (Undergraduate: by School) (Continued)

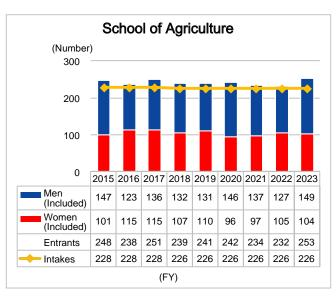






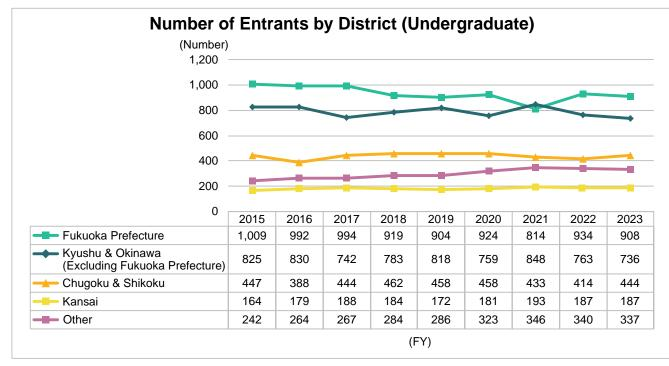






- · Number of entrants includes those who enrolled in October.
- · Number of entrants includes international students like Japanese government funded and foreign government-sponsored international students etc.
- Source: Kyushu University Information, Student Affairs Department

5-1-3. Enrollment (Undergraduate: by District)



[·] Number of entrants excludes those who enrolled in October.

Source: Kyushu University Information (as of April 1 each year)

Reference: Comparisons With Other Universities

Desirable Universities for Parents

Rank	University Points				
1	The University of Tokyo	950			
2	Kyoto University	650			
3	Waseda University	293			
4	Keio University	248			
5	Osaka University	180			
6	Hokkaido University	128			
7	Tohoku University	123			
8	Kyushu University	122			
9	Kobe University	112			
10	Nagoya University	103			
10	Nagoya University	103			

(2022)

Percentage of Enrollment Among Successful General Admission (National Universities)

Rank	University	%		
1	Tokyo University of the Arts			
1	Nagaoka University of Technology			
3	Kyoto University			
3	The University of Tokyo	99.6		
5	5 Hitotsubashi University			
6	Osaka University			
7	Tokyo Institute of Technology			
8	Miyagi University of Education			
9	9 Nagoya University			
10	Shiga University of Medical Science	97.2		
:				
14	Kyushu University	95.5		

(2022)

● How to Read the Rankings (Quoted from the Source) Desirable Universities for Parents

Daigaku Tsushin conducted an online survey among members of the public nationwide and ranked universities by topic. The survey period was in 2022. There were 1,000 respondents and the survey targeted company employees and public officials who had graduated from university. The survey was conducted without any regional bias and the ratio of men to women respondents was roughly 1 to 1. Respondents were requested to rank 3 universities, with 3 points given to the top-ranked university, 2 points to the second, and 1 point to the third, for each of the following lists: 3 Universities Throughout Japan and 3 Universities in Local or Surrounding Areas.

Source: Asahi Shimbun Publications, 2024 University Rankings

Reference: Number of Entrants to National, Public, and Private Universities by Region/Prefecture

◆National Universities◆



◆National, Public, and Private Universities◆



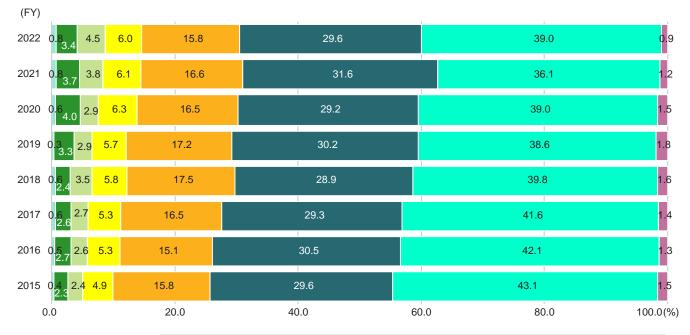


- The above graph shows who graduates high school in Fukuoka enrolled which prefecture's universities.
- · Number of entrants does not include those not enrolled as of May 1 each year.
- The location of the university depends on the location of the undergraduate school entered.

Source: MEXT, Basic School Survey, Number of University Entrants by Prefecture of High School of Graduation

95

Reference: Number of Entrants to National Universities Located in Fukuoka Prefecture



	2015	2016	2017	2018	2019	2020	2021	2022
■ Hokkaido & Tohoku	18	20	26	26	14	27	33	32
■Kanto	98	115	108	102	138	168	158	142
Chubu	102	112	114	147	123	124	161	192
■ Kansai	210	224	225	245	240	265	259	254
Chugoku & Shikoku	681	640	699	740	727	696	699	667
■ Kyushu & Okinawa (Excluding Fukuoka Prefecture)	1,278	1,295	1,239	1,224	1,281	1,231	1,332	1,248
■ Fukuoka Prefecture	1,858	1,788	1,763	1,685	1,637	1,645	1,522	1,648
Other	66	55	60	67	77	65	50	39
Total	4,311	4,249	4,234	4,236	4,237	4,221	4,214	4,222



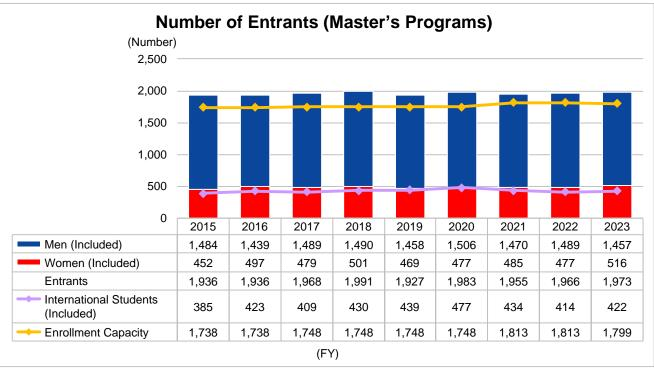
- · Number of entrants does not include those not enrolled as of May 1 each year.
- The location of the university depends on the location of the undergraduate school entered.
- · "Other" means the following persons: "completed 12 years of school education overseas"; "completed the upper secondary course of specialized training colleges"; obtained the Certificate for Students Achieving the Proficiency Level of Upper Secondary School Graduates, in accordance with a regulation of Certificate for Students Achieving the Proficiency Level of Upper Secondary School Graduates (No.1, The Ministerial Ordinance, 2005 by MEXT), (Art.150, School Education Act Enforcement Regulation).

Source: MEXT, Basic School Survey, Number of University Entrants by Prefecture of High School of Graduation

5-2. Enrollment (Master's Programs)

5-2-1. Enrollment (Master's Programs: Overall)

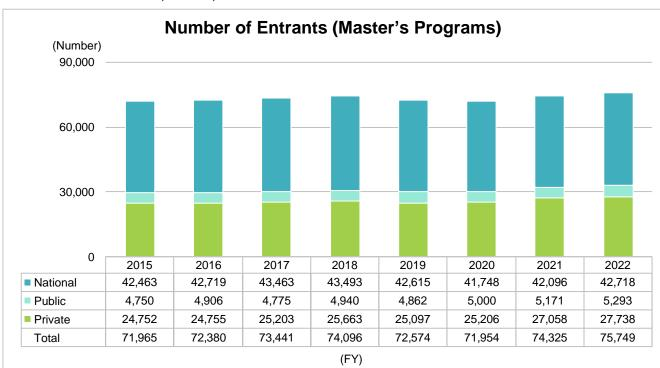
◆Kyushu University◆



Number of entrants includes those who enrolled in October.

Source: Kyushu University Information, Student Affairs Department

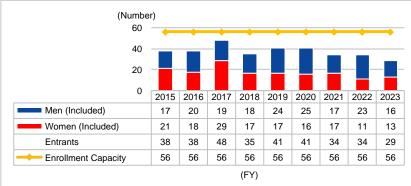
◆Nationwide: National, Public, and Private Universities◆

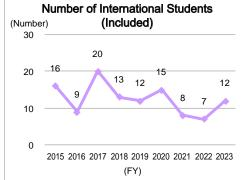


- Number of entrants does not include those not enrolled as of May 1 each year.
- · Number of entrants includes those enrolled in Master's and Doctoral Programs, including 1st and 2nd year of integrated programs other than those related to medical, dental, pharmaceutical sciences (4-year) and veterinary-related medical sciences.

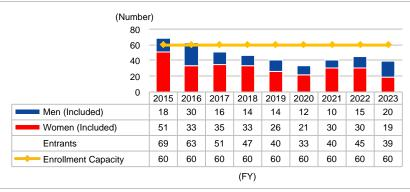
Source: MEXT, Basic School Survey, Status of Entrants by Graduate School Major

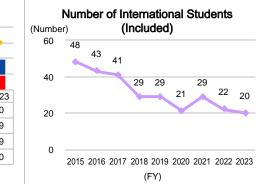
Graduate School of Humanities



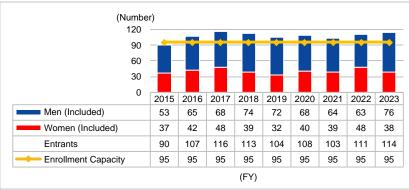


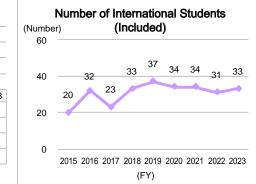
Graduate School of Integrated Sciences for Global Society



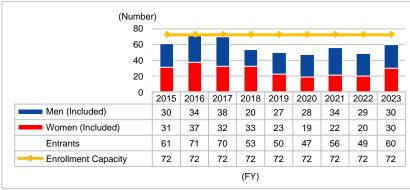


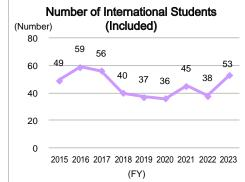
Graduate School of Human-Environment Studies





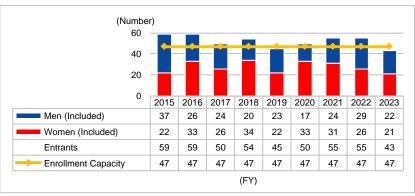
Graduate School of Law

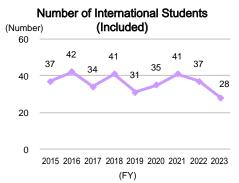




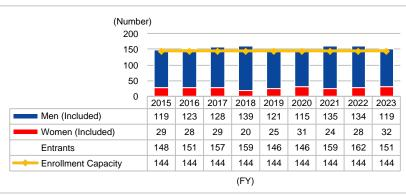
· Number of entrants includes those who enrolled in October.

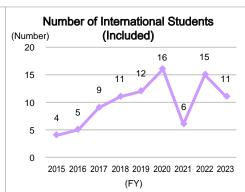
Graduate School of Economics



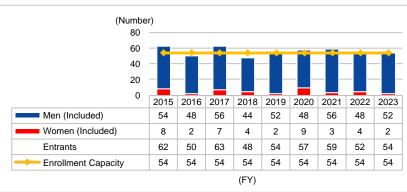


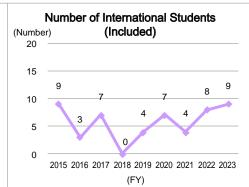
Graduate School of Science



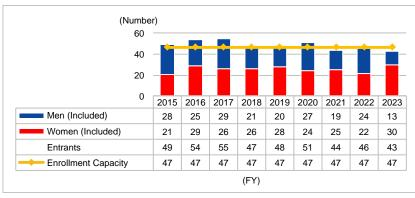


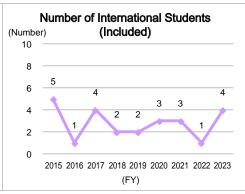
Graduate School of Mathematics





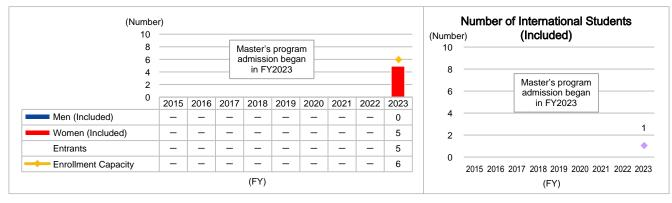
Graduate School of Medical Sciences



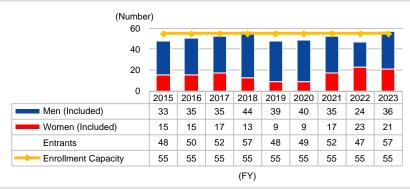


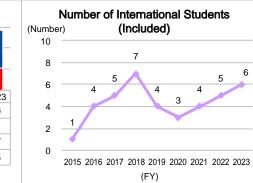
· Number of entrants includes those who enrolled in October.

Graduate School of Dental Science

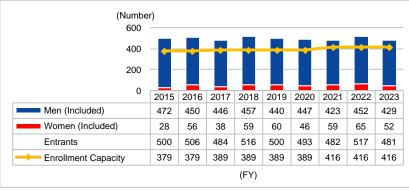


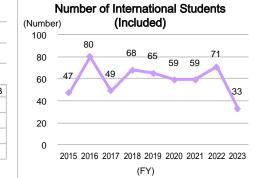
Graduate School of Pharmaceutical Sciences



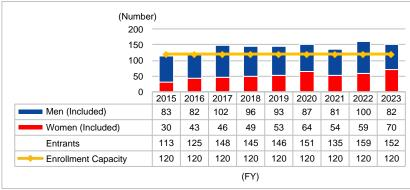


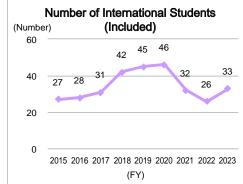
Graduate School of Engineering





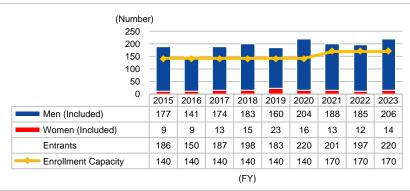
Graduate School of Design

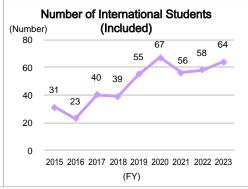




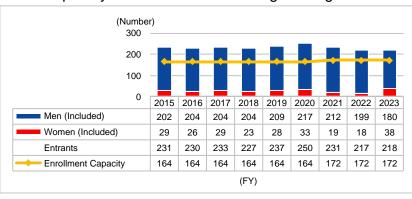
· Number of entrants includes those who enrolled in October.

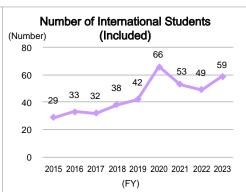
Graduate School of Information Science and Electrical Engineering



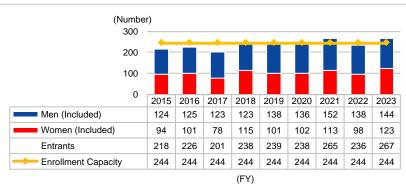


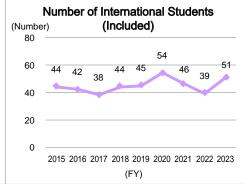
Interdisciplinary Graduate School of Engineering Sciences



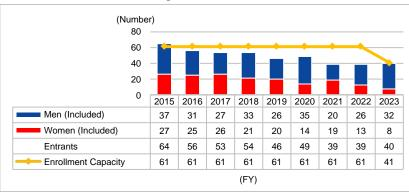


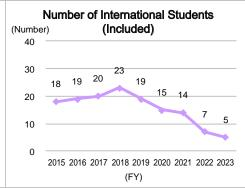
Graduate School of Bioresource and Bioenvironmental Sciences





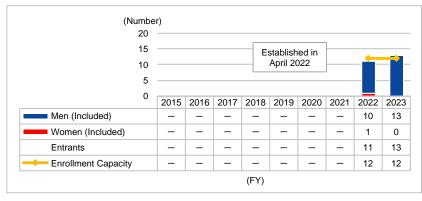
Graduate School of Integrated Frontier Sciences

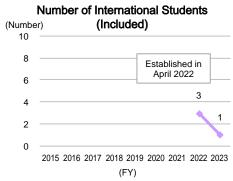




- · Number of entrants includes those who enrolled in October.
- Source: Kyushu University Information, Student Affairs Department

Joint Graduate School of Mathematics for Innovation





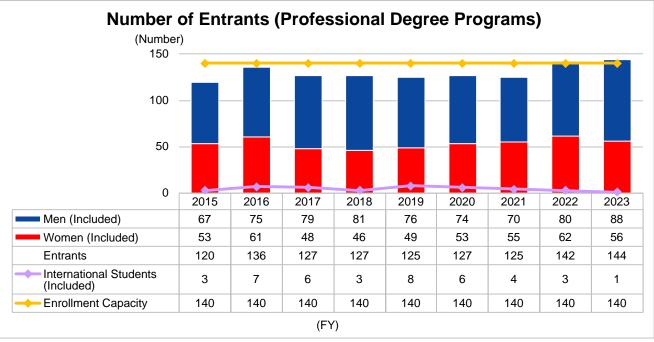
· Number of entrants includes those who enrolled in October.

[•] Number of students in the Joint Graduate School of Mathematics for Innovation is included in the figures for each of the cooperating graduate schools (the Graduate Schools of Mathematics, Information Science and Electrical Engineering, and Economics).

5-3. Enrollment (Professional Degree Programs)

5-3-1. Enrollment (Professional Degree Programs: Overall)

◆Kyushu University◆



· Professional Degree Program:

Professional Graduate School of Applied Clinical Psychology: Department of Clinical Psychology Practice Graduate School of Human-**Environment Studies**

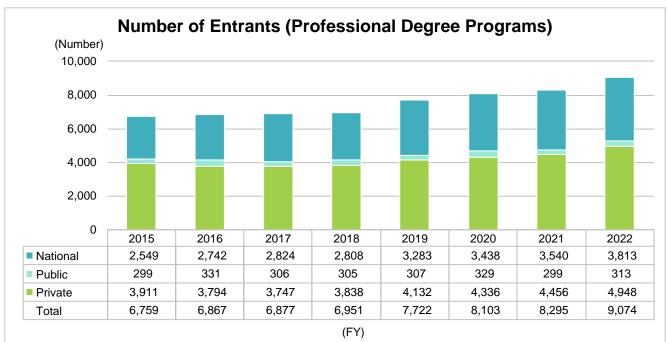
Law School: Department of Legal Practice Graduate School of Law

Business School: Department of Business and Technology Management Graduate School of Economics

Professional Graduate School of Public Health: Department of Health Care Administration and Management Graduate School of **Medical Sciences**

Source: Kyushu University Information

◆Nationwide: National, Public, and Private Universities◆

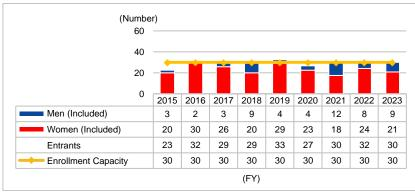


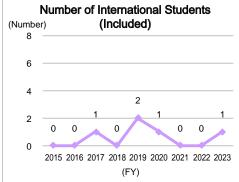
Source: MEXT, Basic School Survey, Status of Entrants by Graduate School Major

Enrollment

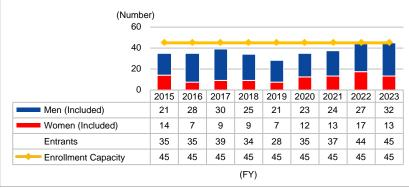
5-3-2. Enrollment (Professional Degree Programs: by Graduate School)

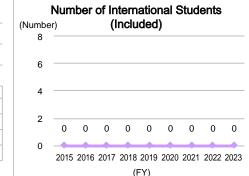
Professional Graduate School of Applied Clinical Psychology



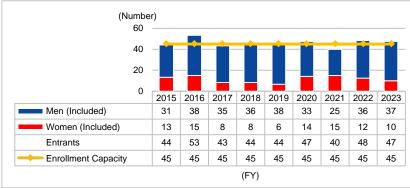


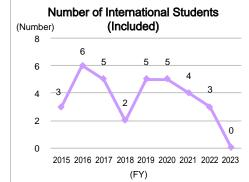
Law School



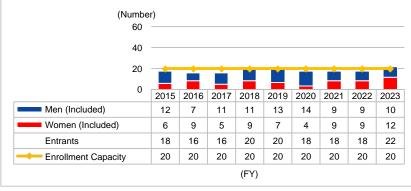


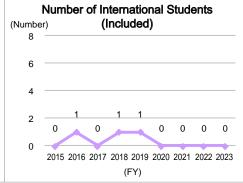
Business School





Professional Graduate School of Public Health



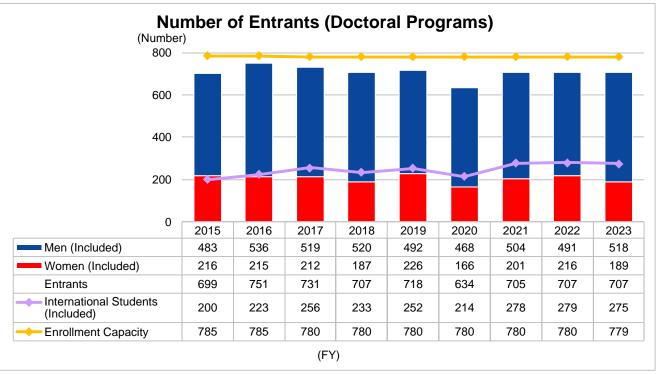


Source: Kyushu University Information

5-4. Enrollment (Doctoral Programs)

5-4-1. Enrollment (Doctoral Programs: Overall)

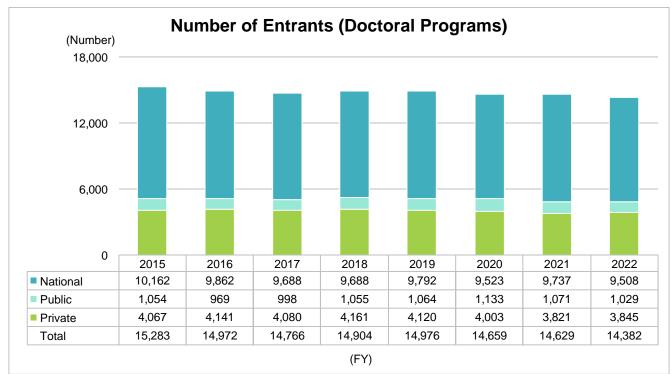
◆Kyushu University◆



· Number of entrants includes those who enrolled in October.

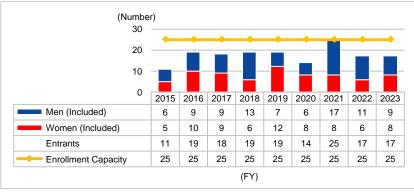
Source: Kyushu University Information, Student Affairs Department

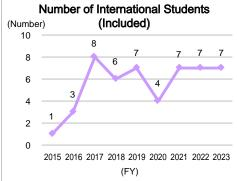
◆Nationwide: National, Public, and Private Universities◆



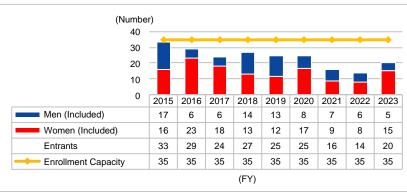
Source: MEXT, Basic School Survey, Status of Entrants by Graduate School Major

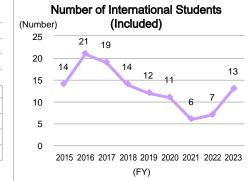
Graduate School of Humanities



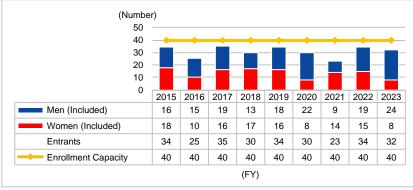


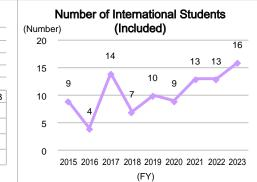
Graduate School of Integrated Sciences for Global Society



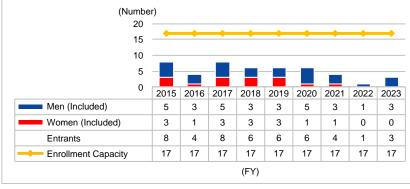


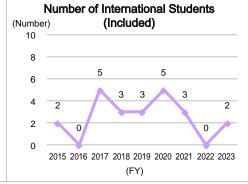
Graduate School of Human-Environment Studies





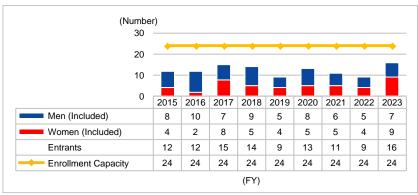
Graduate School of Law

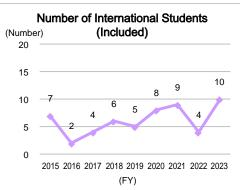




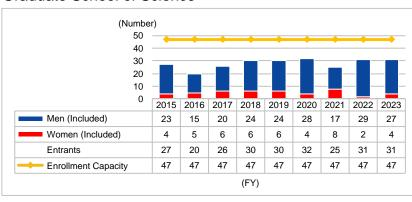
· Number of entrants includes those who enrolled in October.

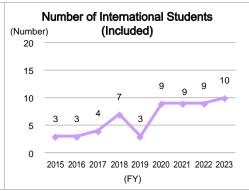
Graduate School of Economics



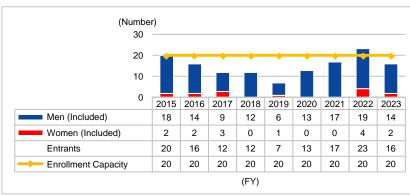


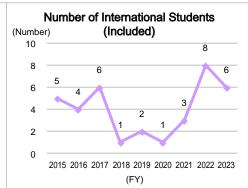
Graduate School of Science



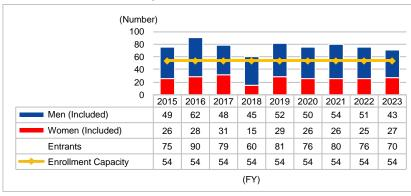


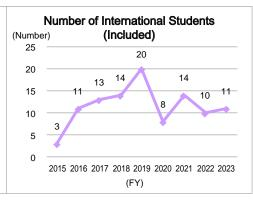
Graduate School of Mathematics





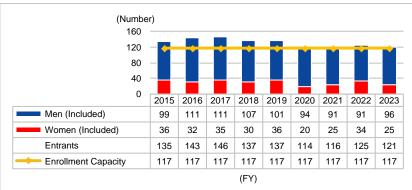
Graduate School of Systems Life Sciences

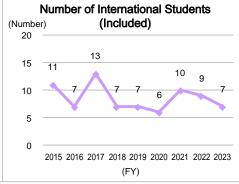




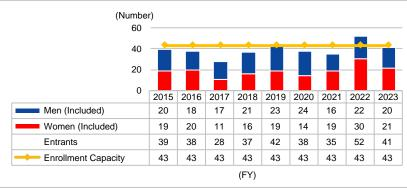
- · Number of entrants includes those who enrolled in October.
- Source: Kyushu University Information, Student Affairs Department

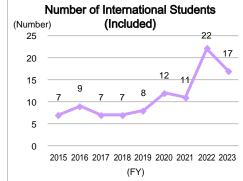
Graduate School of Medical Sciences



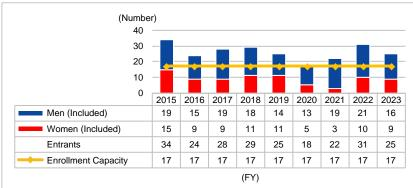


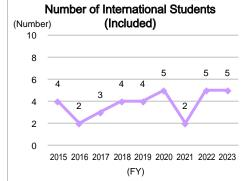
Graduate School of Dental Science



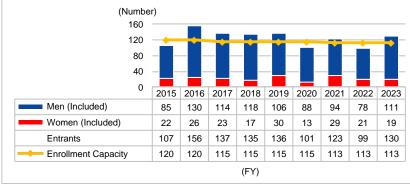


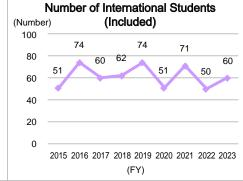
Graduate School of Pharmaceutical Sciences





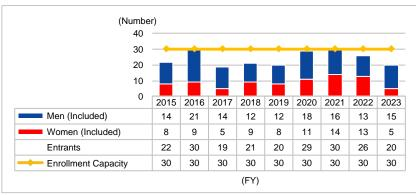
Graduate School of Engineering

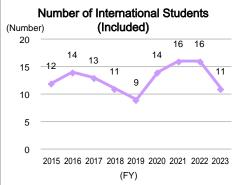




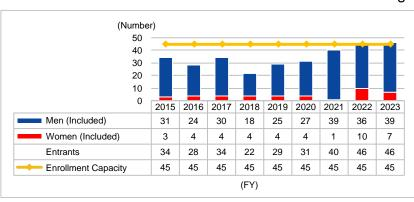
· Number of entrants includes those who enrolled in October.

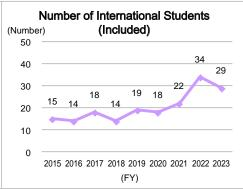
Graduate School of Design



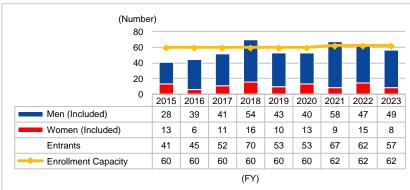


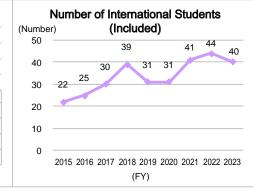
Graduate School of Information Science and Electrical Engineering



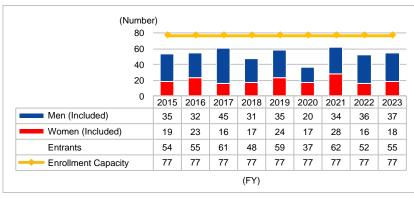


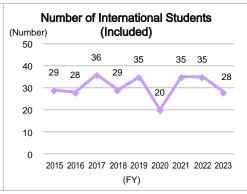
Interdisciplinary Graduate School of Engineering Sciences





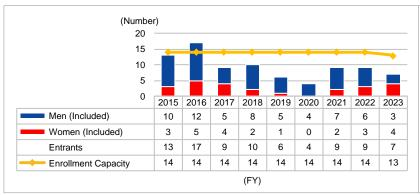
Graduate School of Bioresource and Bioenvironmental Sciences

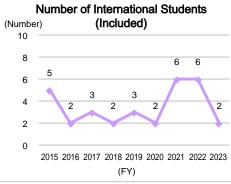




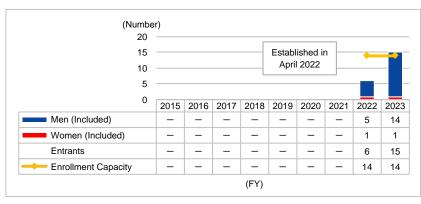
- · Number of entrants includes those who enrolled in October.
- Source: Kyushu University Information, Student Affairs Department

Graduate School of Integrated Frontier Sciences





Joint Graduate School of Mathematics for Innovation



(Numbe	Number of International Students (Included)
8	
6	Established in April 2022
4	7,7111 2022
2	1
0	•
	2015 2016 2017 2018 2019 2020 2021 2022 2023 (FY)

· Number of entrants includes those who enrolled in October.

[·] Number of students in the Joint Graduate School of Mathematics for Innovation is included in the figures for each of the cooperating graduate schools (the Graduate Schools of Mathematics, Information Science and Electrical Engineering, and Economics).