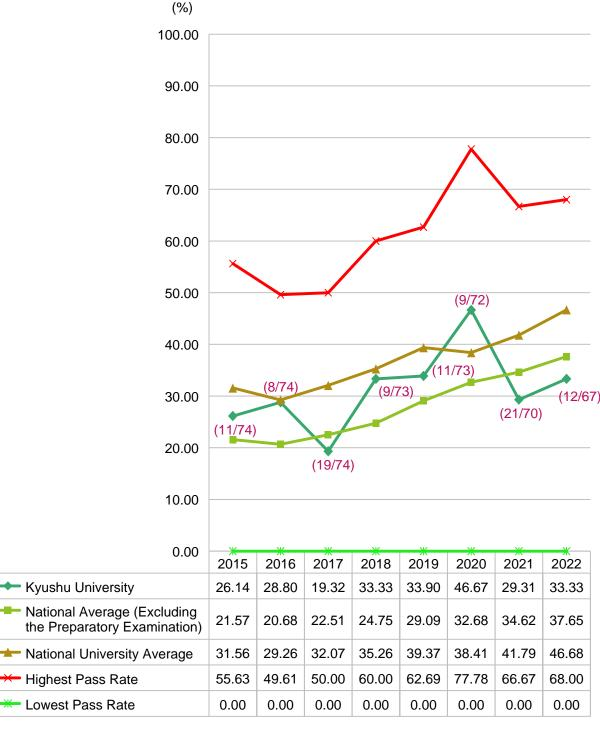
8. Success in Qualification Examinations 8-1. Pass Rates in the Bar Examination

Pass Rates in the Bar Examination (Final Pass Rate)



(FY)

Source: MOJ website, Results of the Bar Examination, Number of entrants passing the bar examination by law school, etc.

[·] The figures in parentheses indicate the following: (Kyushu University's Ranking/Total number)

[•] The contents is the same as FACT BOOK 2022 because the bar exam results are announced in November from 2023 and that made it impossible to obtain the data for FY2023.

Success in Qualification Examinations

8-1. Pass Rates in the Bar Examination (Continued)

◆ Top 20 Universities by Number Passing ◆

FY 2015		FY 2016		FY 2017		FY 2018		FY 2019		FY 2020		FY 2021		FY 2022	
University	Successful Examinees (Rank)														
Chuo University	170(1)	Keio University	155(1)	Keio University	144(1)	Kyoto University	128(1)	Keio University	152(1)	The University of Tokyo	126(1)	Keio University	125(1)	Kyoto University	119(1)
Keio University	158(2)	Waseda University	152(2)	The University of Tokyo	134(2)	The University of Tokyo	121(2)	The University of Tokyo	134(2)	Keio University	125(2)	Waseda University	115(2)	The University of Tokyo	117(2)
The University of Tokyo	149(3)	The University of Tokyo	137(3)	Chuo University	119(3)	Keio University	118(3)	Kyoto University	126(3)	Kyoto University	107(3)	Kyoto University	114(3)	Keio University	104(3)
Waseda University	145(4)	Chuo University	136(4)	Kyoto University	111(4)	Waseda University	110(4)	Chuo University	109(4)	Chuo University	85(4)	The University of Tokyo	96(4)	Waseda University	104(3)
Kyoto University	128(5)	Kyoto University	105(5)	Waseda University	102(5)	Chuo University	101(5)	Waseda University	106(5)	Hitotsubashi University	84(5)	Chuo University	83(5)	Hitotsubashi University	66(5)
Hitotsubashi University	79(6)	Hitotsubashi University	63(6)	Osaka University	66(6)	Hitotsubashi University	72(6)	Hitotsubashi University	67(6)	Waseda University	75(6)	Hitotsubashi University	64(6)	Kobe University	54(6)
Kobe University	72(7)	Osaka University	42(7)	Hitotsubashi University	60(7)	Kobe University	51(7)	Osaka University	46(7)	Kobe University	62(7)	Kobe University	47(7)	Osaka University	51(7)
Meiji University	53(8)	Kobe University	41(8)	Kobe University	55(8)	Osaka University	50(8)	Kobe University	44(8)	Osaka University	34(8)	Osaka University	47(7)	Chuo University	50(8)
Osaka University	48(9)	Kyushu University	36(9)	Tokyo Metropolitan University	31(9)	Kyushu University	29(9)	Meiji University	26(9)	Meiji University	30(9)	Doshisha University	39(9)	Tohoku University	27(9)
Hokkaido University	42(10)	Meiji University	36(9)	Meiji University	30(10)	Nagoya University	29(9)	Nagoya University	25(10)	Doshisha University	28(10)	Nagoya University	25(10)	Doshisha University	25(10)
Kyushu University	40(11)	Nagoya University	34(11)	Hokkaido University	29(11)	Meiji University	25(11)	Hokkaido University	25(10)	Tohoku University	26(11)	Tokyo Metropolitan University	24(11)	Nihon University	24(11)
Nagoya University	37(12)	Hokkaido University	30(12)	Nagoya University	28(12)	Doshisha University	24(12)	Ritsumeikan University	24(12)	Nagoya University	23(12)	Meiji University	22(12)	Kyushu University	22(12)
Tohoku University	35(13)	Ritsumeikan University	29(13)	Ritsumeikan University	21(13)	Tokyo Metropolitan University	23(13)	Tokyo Metropolitan University	22(13)	Kyushu University	21(13)	Tohoku University	20(13)	Ritsumeikan University	19(13)
Doshisha University	33(14)	Tokyo Metropolitan University	25(14)	Doshisha University	20(14)	Hokkaido University	23(13)	Kyushu University	20(14)	Nihon University	21(13)	University of Tsukuba	19(14)	University of Tsukuba	18(14)
Sophia University	29(15)	Tohoku University	23(15)	Tohoku University	18(15)	Sophia University	18(15)	Tohoku University	20(14)	Tokyo Metropolitan University	20(15)	Kyushu University	17(15)	Tokyo Metropolitan University	17(15)
Hosei University	29(15)	Sophia University	19(16)	Kwansei Gakuin University	18(15)	Hosei University	17(16)	University of Tsukuba	18(16)	Hokkaido University	19(16)	Hokkaido University	17(15)	Meiji University	16(16)
Ritsumeikan University	27(17)	Chiba University	17(17)	Kyushu University	17(17)	Gakushuin University	16(17)	Soka University	16(17)	Soka University	16(17)	Nihon University	17(15)	Osaka City University	15(17)
Tokyo Metropolitan University	26(18)	Doshisha University	17(17)	Sophia University	16(18)	Tohoku University	15(18)	Hiroshima University	14(18)	University of Tsukuba	15(18)	Okayama University	16(18)	Kansai University	15(17)
Osaka City University	22(19)	Kansai University	15(19)	Soka University	13(19)	Ritsumeikan University	15(18)	Nihon University	14(18)	Osaka City University	12(19)	Ritsumeikan University	15(19)	Hokkaido University	15(17)
Kansai University	22(19)	Kwansei Gakuin University	15(19)	Osaka City University	13(19)	Soka University	13(20)	Chiba University	12(20)	Kwansei Gakuin University	10(20)	Soka University	12(20)	Nagoya University	14(20)
		Hiroshima University	15(19)					Kwansei Gakuin University	12(20)	Kansai University	10(20)				
		Hosei University	15(19)					Kansai University	12(20)			-			

◆ Top 20 Universities by Pass Rate ◆

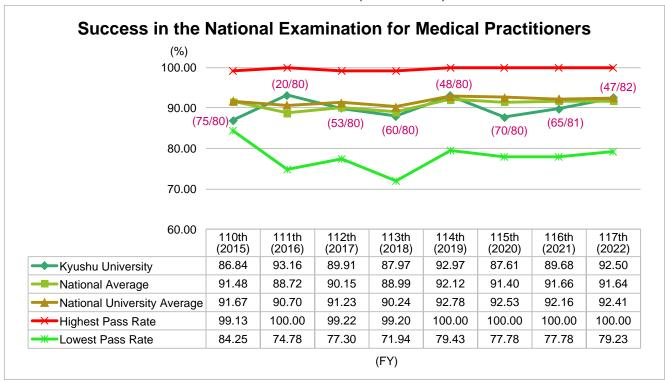
FY 2015		FY 2016		FY 2017		FY 2018		FY 2019		FY 2020		FY 2021		FY 2022	
University	Pass Rates (Rank)	University	Pass Rates (Rank)	University	Pass Rates (Rank)	University	Pass Rates (Rank)								
Hitotsubashi University	55.63%(1)	Hitotsubashi University	49.61%(1)	Kyoto University	50.00%(1)	Tohoku Gakuin University	60.00%(1)	Kyoto University	62.69%(1)	Aichi University	77.78%(1)	Aichi University	66.67%(1)	Kyoto University	68.00%(1)
Kyoto University	53.33%(2)	The University of Tokyo	48.07%(2)	Hitotsubashi University	49.59%(2)	Hitotsubashi University	59.50%(2)	Hitotsubashi University	59.82%(2)	Hitotsubashi University	70.59%(2)	Kyoto University	61.62%(2)	The University of Tokyo	60.94%(2)
The University of Tokyo	48.85%(3)	Kyoto University	47.30%(3)	The University of Tokyo	49.45%(3)	Kyoto University	59.26%(3)	The University of Tokyo	56.30%(3)	The University of Tokyo	59.43%(3)	Hitotsubashi University	58.18%(3)	Hitotsubashi University	60.00%(3)
Kobe University	48.32%(4)	Keio University	44.29%(4)	Keio University	45.43%(4)	The University of Tokyo	48.02%(4)	Keio University	50.67%(4)	Kyoto University	57.84%(4)	Keio University	55.07%(4)	Keio University	57.46%(4)
Keio University	45.53%(5)	Waseda University	35.85%(5)	Osaka University	40.74%(5)	Kobe University	39.53%(5)	Aichi Gakuin University	42.86%(5)	Tohoku University	53.06%(5)	Tohoku University	51.28%(5)	Tohoku University	56.25%(5)
Aichi University	36.36%(6)	Kobe University	32.28%(6)	Kobe University	38.73%(6)	Keio University	39.20%(6)	Waseda University	42.06%(6)	Kagoshima University	50.00%(6)	Toyo University	50.00%(6)	Aichi University	50.00%(6)
Chuo University	35.79%(7)	Chuo University	29.44%(7)	Aichi University	30.77%(7)	Osaka University	37.59%(7)	Osaka University	41.07%(7)	Keio University	49.80%(7)	Yamanashi Gakuin University	50.00%(6)	Kobe University	48.65%(7)
Waseda University	30.79%(8)	Kyushu University	28.80%(8)	Waseda University	29.39%(8)	Waseda University	36.54%(8)	Tohoku University	38.46%(8)	Kobe University	49.21%(8)	Waseda University	49.78%(8)	Osaka University	45.95%(8)
Osaka University	29.09%(9)	Osaka University	26.75%(9)	Tokyo Metropolitan University	26.96%(9)	Kyushu University	33.33%(9)	Nagoya University	37.31%(9)	Kyushu University	46.67%(9)	Okayama University	48.48%(9)	Waseda University	44.83%(9)
Hokkaido University	28.57%(10)	Aichi University	26.67%(10)	Chuo University	26.15%(10)	Nagoya University	30.53%(10)	Hiroshima University	35.90%(10)	Nagoya University	40.35%(10)	The University of Tokyo	48.24%(10)	Soka University	37.50%(10)
Kyushu University	26.14%(11)	Nagoya University	25.00%(11)	Tohoku University	26.09%(11)	Hakuoh University	28.57%(11)	Kyushu University	33.90%(11)	Osaka University	37.78%(11)	Nagoya University	45.45%(11)	Osaka City University	36.59%(11)
Tohoku University	25.74%(12)	Tohoku University	23.96%(12)	Hokkaido University	24.58%(12)	Tohoku University	27.27%(12)	Kobe University	33.85%(12)	Waseda University	36.06%(12)	Kobe University	41.59%(12)	Kyushu University	33.33%(12)
Nagoya University	25.00%(13)	Hokkaido University	23.44%(13)	Nagoya University	23.73%(13)	Kagawa University	25.00%(13)	Tokai University	28.57%(13)	Soka University	34.04%(13)	Osaka University	40.87%(13)	Nanzan University	33.33%(12)
Tokyo Metropolitan University	23.01%(14)	Hiroshima University	20.27%(14)	Kagoshima University	20.00%(14)	Hiroshima University	25.00%(13)	Chuo University	28.39%(14)	Chuo University	29.41%(14)	Dokkyo University	40.00%(14)	University of Tsukuba	32.73%(14)
Kanagawa University	22.86%(15)	Chiba University	19.77%(15)	Kumamoto University	20.00%(14)	Chuo University	23.22%(15)	Soka University	24.62%(15)	Hiroshima Shudo University	28.57%(15)	Doshisha University	35.45%(15)	Nihon University	32.00%(15)
Osaka City University	18.64%(16)	Tokyo Metropolitan University	19.53%(16)	Kobe Gakuin University	20.00%(14)	Aichi University	23.08%(16)	Hokkaido University	24.04%(16)	University of Tsukuba	26.79%(16)	Chuo University	31.80%(16)	Doshisha University	30.86%(16)
Okayama University	18.46%(17)	Soka University	19.40%(17)	Soka University	19.40%(17)	Shinshu University	22.73%(17)	University of Tsukuba	23.38%(17)	Okayama University	26.67%(17)	University of Tsukuba	31.67%(17)	Okayama University	30.77%(17)
Kumamoto University	18.42%(18)	Okayama University	18.03%(18)	University of the Ryukyus	19.35%(18)	Tokyo Metropolitan University	22.33%(18)	Tokyo Metropolitan University	22.92%(18)	Nihon University	25.93%(18)	Soka University	30.77%(18)	Kansai University	28.30%(18)
Soka University	17.95%(19)	Shizuoka University	16.67%(19)	Kyushu University	19.32%(19)	Okayama University	21.57%(19)	OMIYA LAW SCHOOL	22.22%(19)	Doshisha University	23.73%(19)	Tokyo Metropolitan University	29.63%(19)	Hokkaido University	27.78%(19)
Doshisha University	17.46%(20)	Kobe Gakuin University	15.38%(20)	Kwansei Gakuin University	18.37%(20)	Soka University	21.31%(20)	Kanagawa University	22.22%(19)	Meiji University	23.62%(20)	Kwansei Gakuin University	29.41%(20)	Kindai University	27.27%(20)
												Kyushu University	29.31%(21)		
Average	21.57%	Average	20.68%	Average	22.51%	Average	24.75%	Average	29.09%	Average	32.68%	Average	34.62%	Average	37.65%

- Data excludes those passing the preparatory examination.
- The contents is the same as FACT BOOK 2022 because the bar exam results are announced in November from 2023 and that made it impossible to obtain the data for FY2023.

Source: MOJ website, Results of the Bar Examination, Number of entrants passing the bar examination by law school, etc.

8-2. Success in Qualification and Employment Examinations

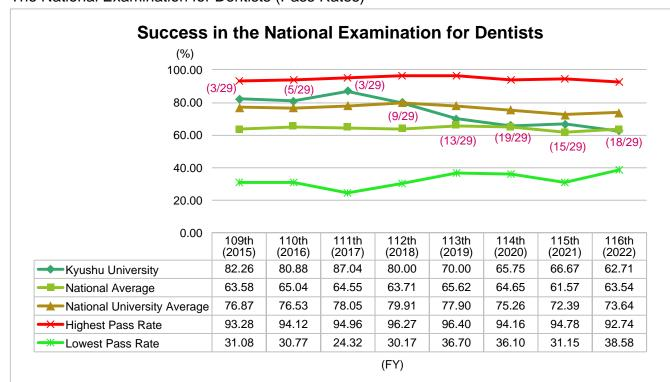
The National Examination for Medical Practitioners (Pass Rates)



- · The figures indicate the number of new and previous graduates who passed the examination, divided by the total number who took the examination.
- The figures in parentheses indicate the following: (Kyushu University's Ranking/Total number)

Source: MHLW, Status of Success on National Examination for Medical Practitioners by School

The National Examination for Dentists (Pass Rates)



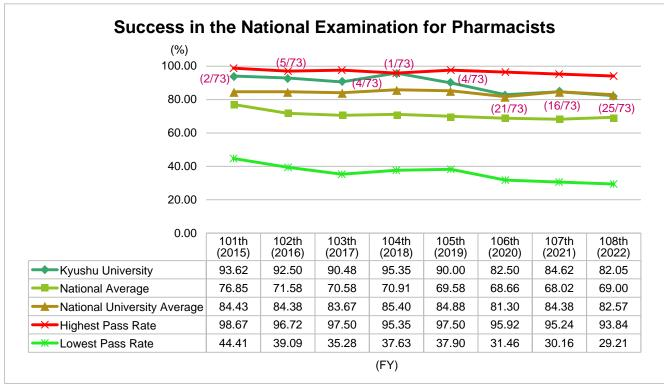
- The figures indicate the number of new and previous graduates who passed the examination, divided by the total number who took the examination.
- · The figures in parentheses indicate the following: (Kyushu University's Ranking/Total number)

Source: MHLW, Status of Success on National Examination for Dentists by School

Success in Qualification Examinations

8-2. Success in Qualification and Employment Examinations (Continued)

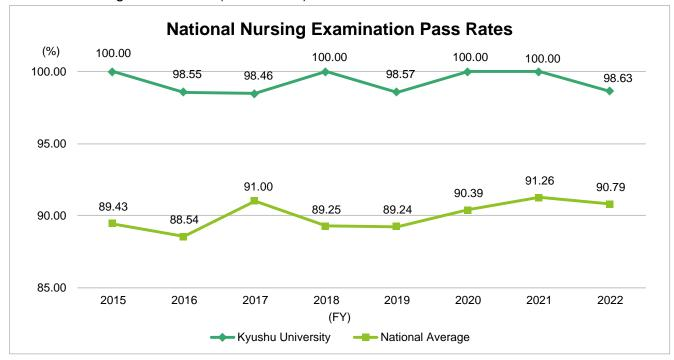
The National Examination for Pharmacists (Pass Rates)



- The figures indicate the number of new and previous graduates who passed the examination, divided by the total number who took the examination.
- The figures in parentheses indicate the following: (Kyushu University's Ranking/Total number)

Source: MHLW, Status of Success on National Examination for Pharmacists by University

National Nursing Examination (Pass Rates)

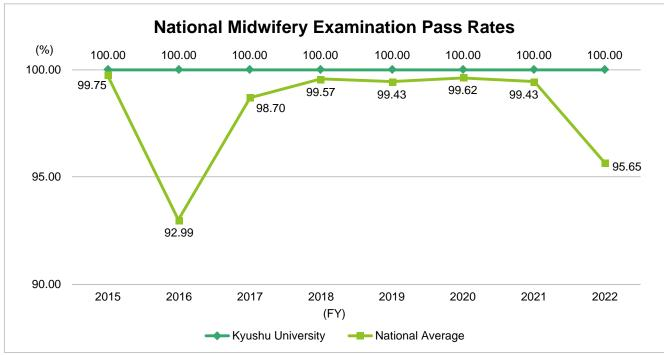


- The figures for Kyushu University's pass rate indicate the number of only new graduates who passed the examination, divided by the total number who took the examination.
- · The figures for the national average indicate the number of new and previous graduates who passed the examination, divided by the total number who took the examination.

Source: MHLW, Status of Success on National Nursing Examination by School

8-2. Success in Qualification and Employment Examinations (Continued)

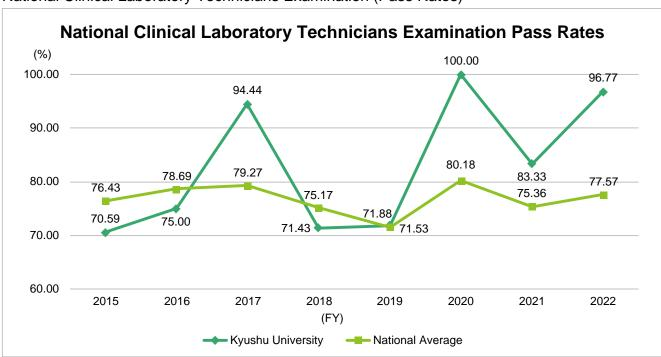
National Midwifery Examination (Pass Rates)



- The figures for Kyushu University's pass rate indicate the number of only new graduates who passed the examination, divided by the total number who took the examination.
- · The figures for the national average indicate the number of new and previous graduates who passed the examination, divided by the total number who took the examination.

Source: MHLW, Status of Success on National Midwifery Examination by School

National Clinical Laboratory Technicians Examination (Pass Rates)



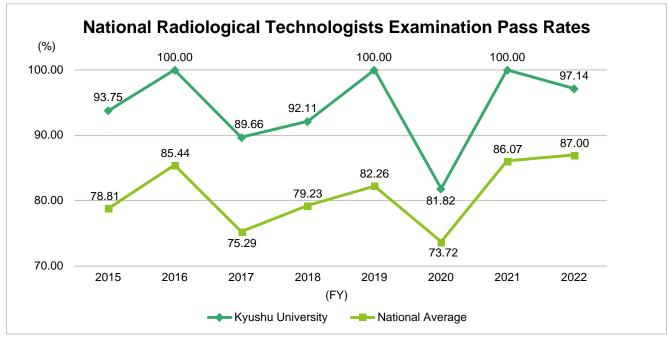
- The figures for Kyushu University's pass rate indicate the number of only new graduates who passed the examination, divided by the total number who took the examination.
- The figures for the national average indicate the number of new and previous graduates who passed the examination, divided by the total number who took the examination.

Source: MHLW, Status of Success on National Clinical Laboratory Technicians Examination by School

Success in Qualification Examinations

8-2. Success in Qualification and Employment Examinations (Continued)


National Radiological Technologists Examination (Pass Rates)



- The figures for Kyushu University's pass rate indicate the number of only new graduates who passed the examination, divided by the total number who took the examination.
- The figures for the national average indicate the number of new and previous graduates who passed the examination, divided by the total number who took the examination.

Source: MHLW, Status of Success on National Radiological Technologists Examination by School

National Examination for Clinical Psychologists (Final Pass Rates)



Source: Website of Department of Clinical Psychology Practice / Department of Clinical Psychology and Community Studies, Supervisory Training and Research Course in Clinical Psychology, Graduate School of Human-Environment Studies, Kyushu University (FY2015-2020)

 $Administrative \ Office \ (Humanities \ and \ Human-Environment \ Studies, \ etc.) \ (FY2021-2022)$

8-2. Success in Qualification and Employment Examinations (Continued)

◆ Success in Civil Service Examinations ◆

National Public Servant (Regular Position)

Rank	University	Number					
1	The University of Tokyo	102					
2	Kyoto University	74					
3	Hokkaido University	69					
4	Waseda University	64					
5	Okayama University	55					
5	Keio University	55					
7	Ritsumeikan University	52					
8	Tohoku University	42					
9	Chiba University	38					
10	Hiroshima University	37					
:							
14	Kyushu University	26					

(2022)

◆ National Examination Passes ◆

Professional Engineer

Rank	University	Number
1	Kyushu University	102
2	Kyoto University	99
2	Nihon University	99
4	The University of Tokyo	81
4	Hokkaido University	81
6	Waseda University	76
7	Osaka University	59
8	Tohoku University	57
9	Tokyo Institute of Technology	53
10	Kanazawa University	48
		(2021)

First-Class Qualified Architect

Rank	University	Number
1	Nihon University	149
2	Tokyo University of Science	123
3	Shibaura Institute of Technology	96
4	Waseda University	79
5	Kindai University	74
6	Kogakuin University	63
7	Meiji University	60
8	Hosei University	56
9	Kobe University	55
10	Chiba University	52
11	Kyushu University	48

(2022)

- The figures for professional engineers are based on data from the Institution of Professional Engineers, Japan.
- · The first-class qualified architect examination is conducted by The Japan Architectural Education and Information Center.

Source: Asahi Shimbun Publications, 2024 University Rankings

The figures for those expected to enroll in ministries as National Public Servants (Regular Positions) are based on surveys conducted by the relevant ministries and universities.